FINLAND VS BELGIUM



UEFA Euro 2020 - Mon 21 Jun

Group stage - Group B - Matchday 3 of 3



0 - 2



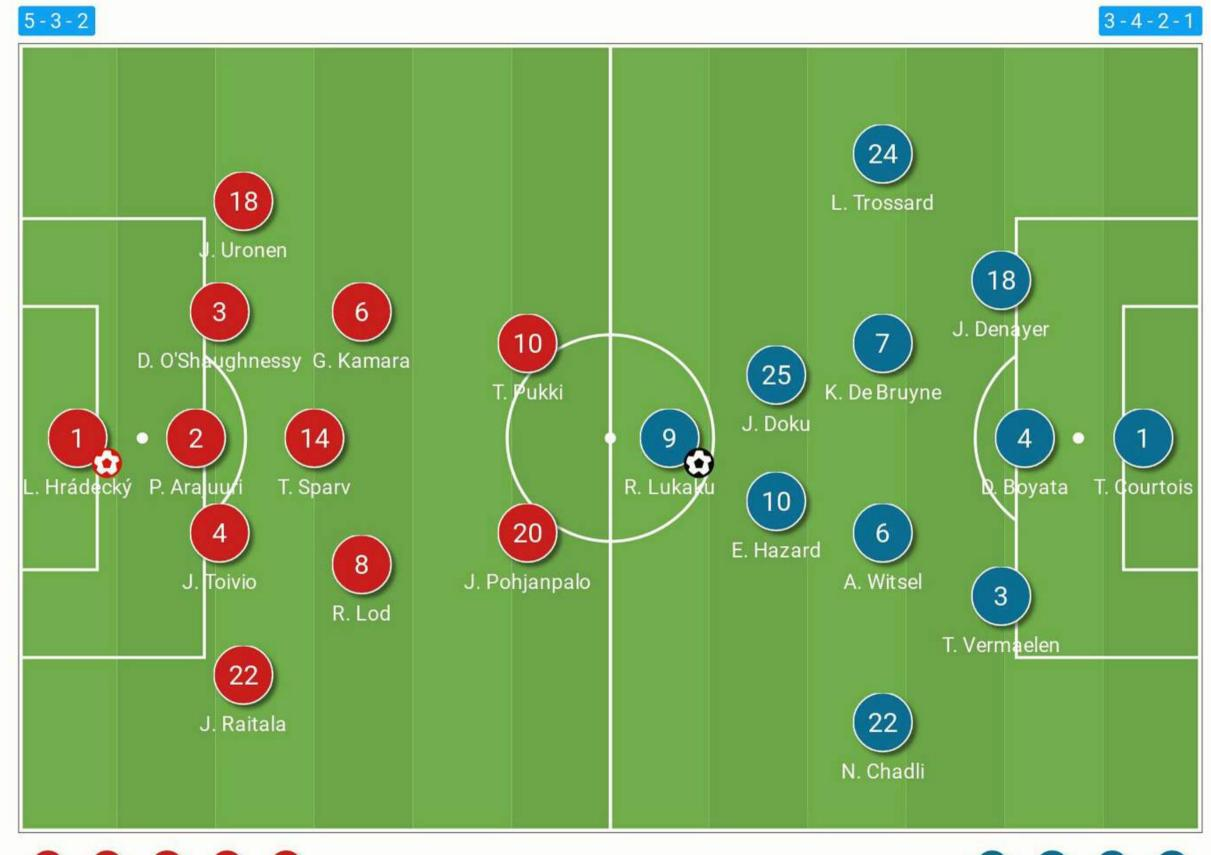
Lukáš Hrádecký 74'(OG) Romelu Lukaku 81'





How they lined up



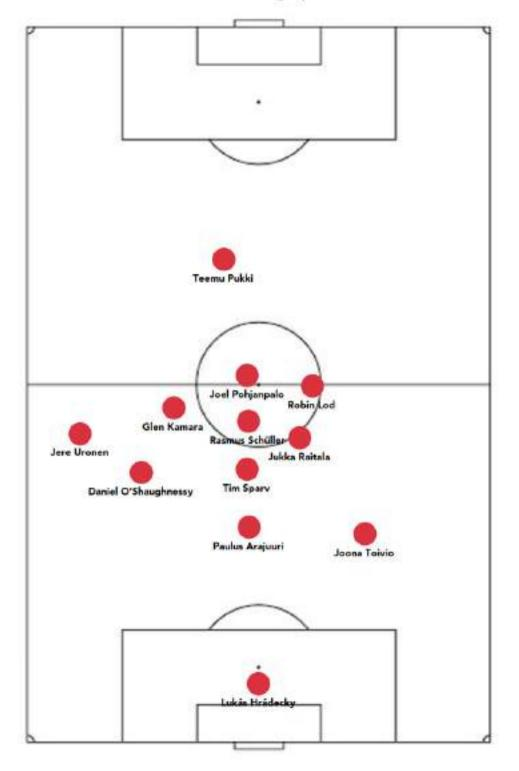




| FINLAND: STARTING • Coach: M. Kanerva | | BELGIUM: STARTING • Coach: Roberto Mar | tínez | |
|---------------------------------------|-------------------|--|----------------------------|-------|
| 1 GKP L. Hrádecký ('89) | ⊙ 74' | 1 GKP T. Courtois ('92) | | |
| 22 DEF J. Raitala ('88) | | 18 DEF J. Denayer ('95) | | |
| 4 DEF J. Toivio ('88) | | 4 DEF D. Boyata ('90) | | |
| 2 DEF P. Arajuuri ('88) | | 3 DEF T. Vermaelen ('85) | | |
| 3 DEF D. O'Shaughnessy ('94) | | 24 MID L. Trossard ('94) | ∨ 75' | |
| 18 DEF J. Uronen ('94) | → 70' | 7 MID K. De Bruyne ('91) | ∨ 89' | |
| 8 MID R. Lod ('93) | ∨ 90' + 1' | 6 MID A. Witsel ('89) | | |
| 14 MID T. Sparv ('87) | ➤ 58' | 22 MID N. Chadli ('89) | | |
| 6 MID G. Kamara ('95) | | 10 ATT E. Hazard ('91) | | |
| 20 ATT J. Pohjanpalo ('94) | ∨ 70' | 25 ATT J. Doku ('02) | ∨ 75' | 10 |
| 10 ATT T. Pukki ('90) | ∨ 90' + 1' | 9 ATT R. Lukaku ('93) | ⊙ 81', ∨ 84' | |
| FINLAND: BENCH | | BELGIUM: BENCH | | 10-10 |
| 11 MID R. Schüller ('91) | ↑ 58' | 15 DEF T. Meunier ('91) | ↑ 75' | |
| 17 MID N. Alho ('93) | ∼ 70' | 17 MID H. Vanaken ('92) | ^ 89' | |
| 19 MID J. Kauko ('90) | ∼ 70' | 20 ATT C. Benteke ('90) | ^ 84' | |
| 9 MID F. Jensen ('97) | △ 90' + 1' | 23 ATT M. Batshuayi ('93) | ↑ 75' | |
| 26 ATT M. Forss ('99) | △ 90' + 1' | 12 GKP S. Mignolet ('88) | | |
| 12 GKP J. Joronen ('93) | | 13 GKP M. Sels ('92) | | |
| 23 GKP A. Jaakkola ('87) | | 5 DEF J. Vertonghen ('87) | | |
| 25 DEF R. Ivanov ('93) | | 11 MID Y. Carrasco ('93) | 10 | |
| 5 DEF L. Välsänen ('97) | | 19 MID L. Dendoncker ('95) | | |
| 13 MID P. Soiri ('94) | | 26 MID D. Praet ('94) | | |
| 24 MID O. Valakari ('99) | | 8 MID Y. Tielemans ('97) | | |
| 7 MID R. Taylor ('94) | | 14 ATT D. Mertens ('87) | | |

Average positions

Finland's Average position

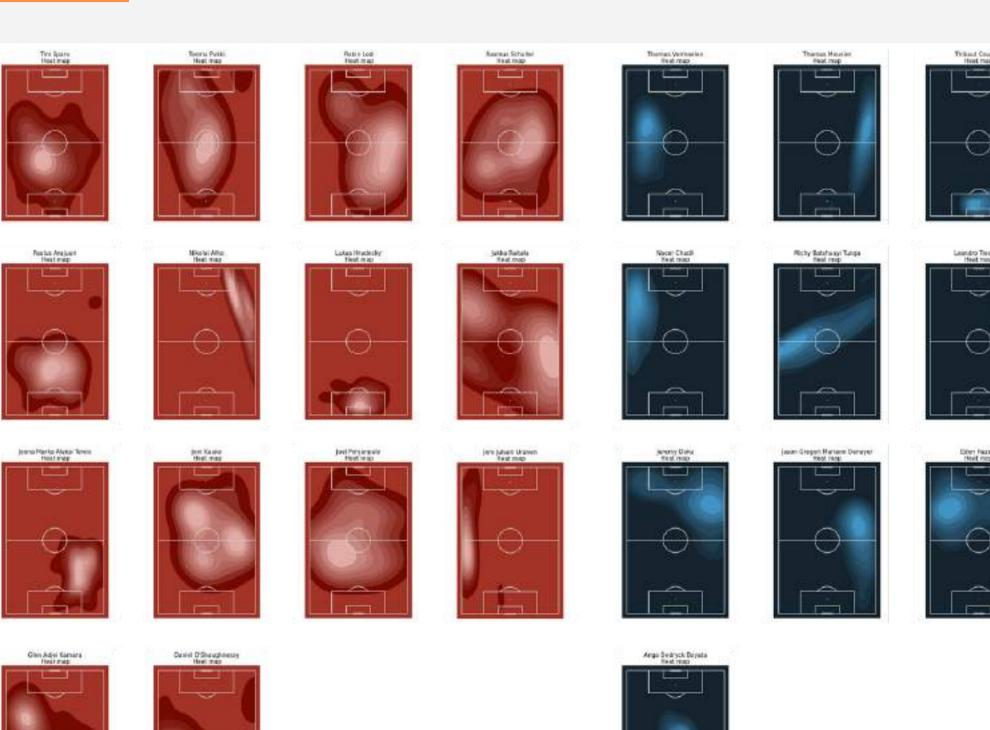


| | Finland | Belgium |
|---|---------|---------|
| Ball possession, % | 39% | 60% |
| Goals | 0 | 2 |
| xG (Expected goals) | 0.65 | 1.73 |
| Shots | 7 | 16 |
| Shots on target | 1 | 7 |
| Shots on target, % | 14% | 44% |
| Yellow cards | 0 | 0 |
| Opponent's passes per defensive action | 9 | 7 |

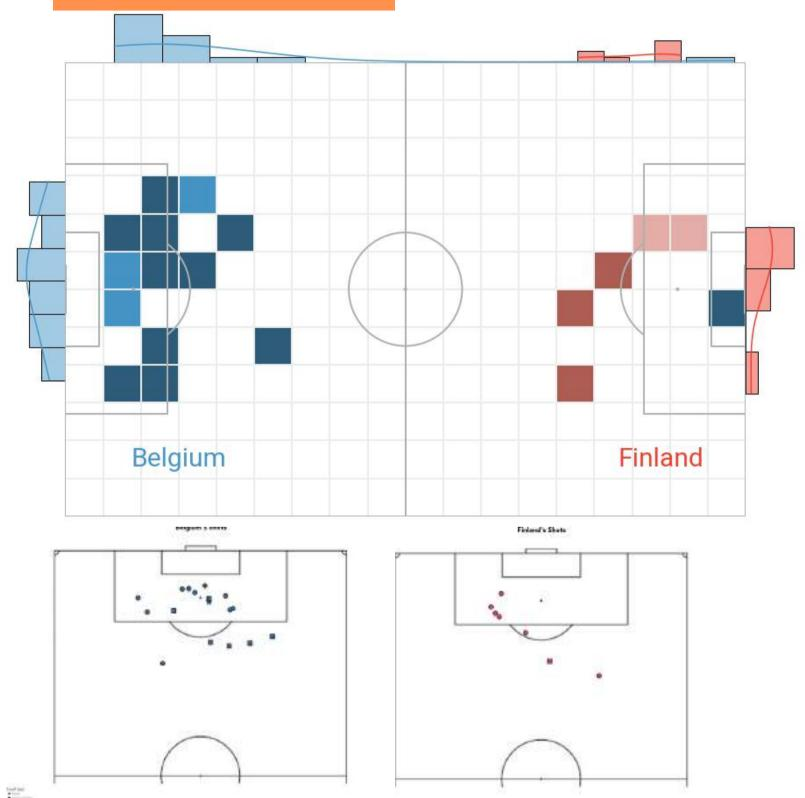
Belgium's Average position




Player heatmaps



Shots



| | Finland | Belgium |
|-----------------------------|---------|---------|
| Goals | 0 | 2 |
| xG (Expected goals) | 0.65 | 1.73 |
| xG per goal | 0.00 | 1.73 |
| Shots | 7 | 16 |
| Shots on target | 1 | 7 |
| Shots wide | 1 | 5 |
| Blocked shots | 5 | 3 |
| Shots on target, % | 14% | 44% |
| Dribbles | 15 | 22 |
| Dribbles successful | 11 | 9 |
| Attacking challenges | 63 | 59 |
| Attacking challenges won | 21 | 25 |
| Chances | 1 | 9 |
| Chances successful | 0 | 2 |
| Chances, % of conversion | 0.0% | 22.0% |



TOTAL FOOTBALL ANALYSIS

Stats

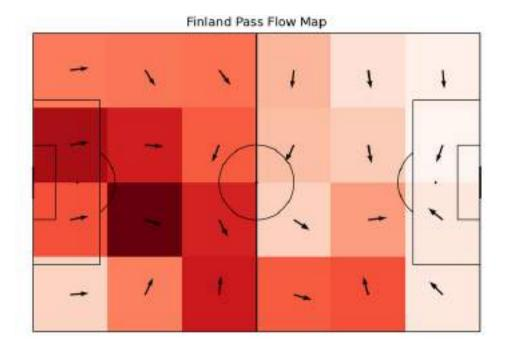
| | | | Minutes played | Goals | xG (Expected goals) | Shots | Shots on target | Shots on target, % | Assists | Expected assists | Chances Created | xG with a player or |
|-----------|-------------------------|----|----------------|-------|---------------------|-------|-----------------|--------------------|---------|------------------|-----------------|---------------------|
| Belgium T | Thomas Vermaelen | CD | 95 | 0 | 0.14 | 1 | 0 | 0% | 0 | O | 1 | 1.73 |
| , | Nacer Chadli | LM | 95 | 0 | 0.05 | 1 | 1 | 100% | 0 | 0.38 | 0 | 1.73 |
| J | J. Denayer | CD | 95 | 0 | 0.02 | 10 | 0 | 0% | 0 | 0 | 0 | 1.73 |
| | Eden Hazard | СМ | 95 | 0 | 0.53 | 4 | 2 | 50% | 0 | 0.02 | 1 | 1.73 |
| | Axel Witsel | DM | 95 | 0 | 0.07 | 2 | 1 | 50% | 0 | 0.27 | 0 | 1.73 |
| | Anga Dedryck Boyata | CD | 95 | 0 | 0 | 0 | 0 | 0% | 0 | 0 | 0 | 1.73 |
| | Kevin De Bruyne | DM | 92 | 0 | 0 | 0 | 0 | 0% | 1 | 0.99 | 4 | 1.73 |
| | Romelu Lukaku | E | 85 | 1 | 0.75 | 4 | 3 | 75% | 0 | 0.06 | 1 | 1.64 |
| ı | Leandro Trossard | RM | 76 | 0 | 0.03 | 1 | 0 | 0% | 0 | 0.09 | 0 | 1.46 |
| | Jeremy Daku | СМ | 76 | 0 | 0.14 | 2 | 1 | 50% | 0 | 0.46 | 2 | 1.46 |
| 1 | Thomas Meunier | RM | 18 | 0 | 0 | 0 | 0 | 0% | 0 | 0 | 0 | 0.27 |
| | M. Batshuayi | СМ | 18 | 0 | 0 | 0 | 0 | 0% | 0 | 0 | 0 | 0.27 |
| (| C. Benteke | F | 9 | 0 | 0 | 0 | 0 | 0% | 0 | 0 | 0 | 0.09 |
| 1 | Hans Vanaken | DM | 3 | 0 | 0 | 0 | 0 | 0% | 0 | 0 | 0 | 0 |
| Finland F | Paulus Arajuuri | CD | 95 | 0 | 0 | 0 | 0 | 0% | 0 | ٥ | 0 | 0.65 |
| J | Jukka Raitala | RM | 95 | 0 | 0 | 0 | 0 | 0% | 0 | 0 | 0 | 0.65 |
| | J. Toivio | CD | 95 | 0 | 0 | 0 | 0 | 0% | 0 | 0 | 0 | 0.65 |
| | Glen Adjei Kamara | СМ | 95 | 0 | 0.05 | 1 | 1 | 100% | 0 | 0.24 | 0 | 0.65 |
| | Daniel D'Shaughnessy | CD | 95 | 0 | 0 | 0 | 0 | 0% | 0 | 0 | 0 | 0.65 |
| | Teemu Pukki | F | 92 | 0 | 0.24 | 2 | 0 | 0% | 0 | 0.29 | 1 | 0.65 |
| F | Robin Lod | СМ | 92 | 0. | 0.03 | 1) | 0 | 0% | 0 | 0.09 | 0 | 0.65 |
| J | Joel Pohjanpalo | F | 71 | 0 | 0.31 | 2 | 0 | 0% | 0 | 0.05 | 0 | 0,51 |
| | Jere Juhani Uronen | LM | 71 | 0 | 0 | 0 | 0 | 0% | 0 | 0.25 | 0 | 0.51 |
| 1 | Tim Sparv | DM | 59 | 0 | 0 | 0 | 0 | 0% | 0 | 0 | 0 | 0.36 |
| F | Rasmus Schuller | DM | 35 | 0 | 0 | 0 | 0 | 0% | 0 | 0 | 0 | 0.29 |
| | Nikolai Alho | RM | 24 | 0 | 0.02 | 1 | 0 | 0% | 0 | 0 | 0 | 0.14 |
| | Joni Kauko | СМ | 24 | 0 | 0 | 0 | 0 | 0% | 0 | 0 | 0 | 0.14 |
| | Marcus Forss | F | 2 | 0 | 0 | 0 | 0 | 0% | 0 | 0 | 0 | 0 |
| | Fredrik Jensen | F | 2 | 0 | 0 | 0 | 0 | 0% | 0 | 0 | 0 | 0 |



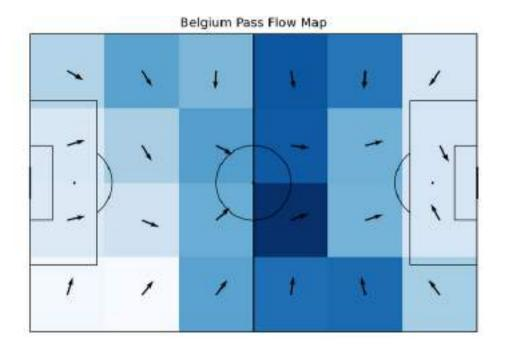


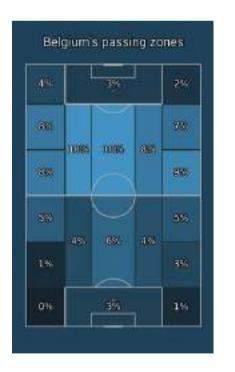


Pass flow






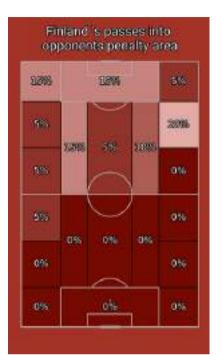





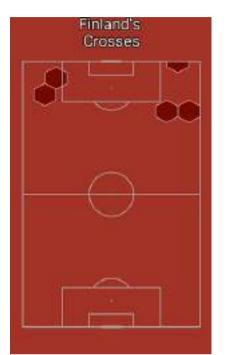
| | Finland | Belgium |
|--|------------|---------|
| % Of Efficiency For Counterattacks | 11% | 29% |
| % Of Efficiency For Positional Attacks | 9 % | 14% |
| % Of Efficiency For Set-Piece Attacks | 33% | 40% |
| Efficiency for attacks through the central zone, % | 7 % | 24% |
| Efficiency for attacks through the left flank, % | 14% | 12% |
| Efficiency for attacks through the right flank, % | 0% | 14% |
| Attacks - center | 14 | 21 |
| Attacks - right side | 9 | 28 |
| Left-side attacks | 29 | 34 |
| Attacks with shots - center | 1 | 5 |
| Attacks with shots - left side | 4 | 4 |
| Attacks with shots - right side | 0 | 4 |
| Attacks with shots - Set pieces attacks | 1 | 2 |
| Positional attacks | 43 | 69 |
| Positional attacks with shots | 4 | 10 |
| Building-ups | 35 | 32 |
| Building-ups without pressing | 18 | 19 |



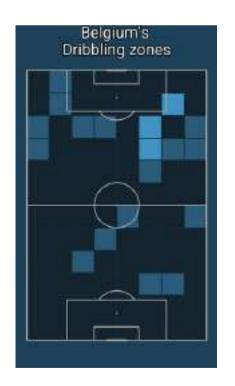
Progression













| | Finland | Belgium |
|---|---------|---------|
| Passes | 464 | 712 |
| Accurate passes | 403 | 647 |
| Accurate passes, % | 87% | 91% |
| Ball possession, % | 39% | 60% |
| Entrances on opponent's half | 35 | 68 |
| Entrances on final third of opponent's half | 19 | 53 |
| Entrances to the opponent's box | 8 | 26 |
| Crosses | 5 | 16 |
| Crosses accurate | 2 | 4 |
| Accurate crosses, % | 40.0% | 25.0% |
| Corner attacks | 0 | 5 |
| Dribbles | 15 | 22 |
| Dribbles successful | 11 | 9 |
| Successful dribbles, % | 73.0% | 41.0% |
| Key passes accurate | 1 | 4 |



Stats

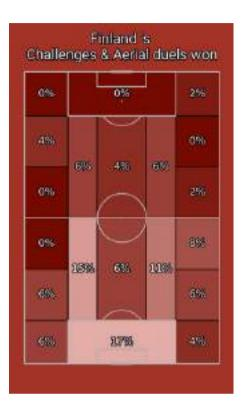
| | | | Minutes played | Passes | Accurate passes | Accurate passes, % | Key passes accurate | Crosses | Crosses accurate | Accurate crosses, % | Dribbles | Dribbles successful |
|---------|-------------------------|----|----------------|--------|-----------------|--------------------|---------------------|---------|------------------|---------------------|----------|---------------------|
| Belgium | Thomas Vermaelen | CD | 95 | 78 | 77 | 98.7% | 0 | 0 | 0 | 0% | 0 | 0 |
| | Nacer Chadli | LM | 95 | 69 | 55 | 79.7% | 0 | 6 | 0 | 0% | 0 | 0 |
| | J. Denayer | CD | 95 | 90 | 84 | 93.3% | 0 | 0 | 0 | 0% | 0 | 0 |
| | Eden Hazard | CM | 95 | 60 | 54 | 90.0% | 0 | 2 | 1 | 50% | 6 | 3 |
| | Axel Witsel | DM | 95 | 83 | 81 | 97.6% | 0 | 0 | 0 | 0% | 0 | 0 |
| | Anga Dedryck Boyata | CD | 95 | 84 | 82 | 97.6% | 0 | 0 | 0 | 0% | 0 | 0 |
| | Kevin De Bruyne | DM | 92 | 93 | 80 | 86.0% | 2 | 3 | 1 | 33% | 3 | 2 |
| 15 | Romelu Lukaku | F | 85 | 13 | 10 | 76.9% | 1 | 1 | 1 | 100% | 2 | 2 |
| | Leandro Trossard | RM | 76 | 55 | 49 | 89.1% | 0 | 1 | 0 | 0% | 1 | 0 |
| | Jeremy Doku | СМ | 76 | 40 | 33 | 82,5% | 1 | 3 | 1 | 33% | 8 | 2 |
| | Thomas Meunier | RM | 18 | 14 | 12 | 85.7% | 0 | 0 | 0 | 0% | 0 | 0 |
| | M. Batshuayi | СМ | 18 | 11 | 9 | 81.8% | 0 | 0 | 0 | 0% | 2 | 0 |
| | C. Benteke | F | 9 | 5 | 4 | 80.0% | 0 | 0 | 0 | 0% | 0 | o |
| | Hans Vanaken | DM | 3 | 2 | 2 | 100.0% | 0 | 0 | 0 | 0% | 0 | 0 |
| land | Paulus Arajuuri | CD | 95 | 47 | 45 | 95.7% | 0 | 0 | 0 | 0% | 0 | 0 |
| | Jukka Raitala | RM | 95 | 33 | 24 | 72.7% | 0 | 1 | 1 | 100% | 2 | 1: |
| | J. Toivio | CD | 95 | 47 | 45 | 95,7% | 0 | 0 | 0 | 0% | 0 | 0 |
| | Glen Adjei Kamara | СМ | 95 | 56 | 53 | 94.6% | 0 | 0 | 0 | 0% | 3 | 3 |
| | Daniel O'Shaughnessy | CD | 95 | 63 | 56 | 88.9% | 0 | 0 | 0 | 0% | 0 | 0 |
| | | F | 92 | 20 | 16 | 80.0% | 1 | 1 | 0 | 0% | 1 | 1 |
| | Robin Lod | СМ | 92 | 39 | 30 | 76.9% | 0 | 0 | 0 | 0% | 6 | 3 |
| | Joel Pohjanpalo | F | 71 | 14 | 10 | 71.4% | 0 | 0 | 0 | 0% | 1 | 1 |
| | Jere Juhani Uronen | LM | 71 | 33 | 30 | 90.9% | 0 | 1 | 1 | 100% | 2 | 2 |
| | Tim Sparv | DM | 59 | 38 | 33 | 86.8% | 0 | 0 | 0 | 0% | 0. | 0 |
| | Rasmus Schuller | DM | 35 | 22 | 19 | 86.4% | 0 | 0 | 0 | 0% | 0 | 0 |
| | Nikolai Alho | RM | 24 | 7 | 5 | 71.4% | 0 | 1 | 0 | 0% | 0 | 0 |
| | Joni Kauko | СМ | 24 | 14 | 12 | 85.7% | 0 | 1 | 0 | 0% | 0 | 0 |
| | Marcus Forss | F | 2 | 1 | 0 | 0.0% | 0 | 0 | 0 | 0% | 0 | 0 |
| | Fredrik Jensen | F | 2 | 1 | 1 | 100.0% | 0 | 0 | 0 | 0% | 0 | 0 |



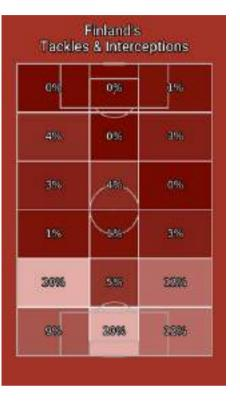


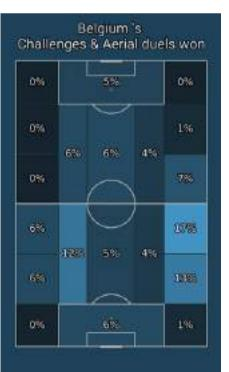


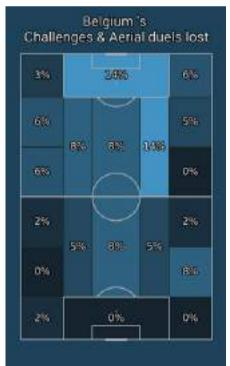
Defensive actions

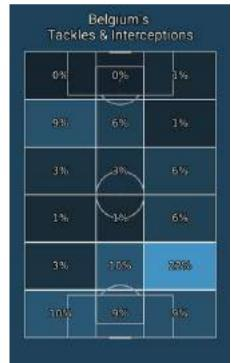












| | Finland | Belgium |
|---|---------|---------|
| Opponent's xG | 1.73 | 0.65 |
| Opponent's xG per shot | 0.11 | 0.09 |
| Air challenges | 33 | 33 |
| Air challenges won | 9 | 24 |
| Air challenges won, % | 27.0% | 73.0% |
| Challenges in defence won, % | 58.0% | 67.0% |
| Ball recoveries in opponent's half | 3 | 10 |
| Defensive challenges | 59 | 63 |
| Defensive challenges won | 34 | 42 |
| Pressing efficiency, % | 46 | 59 |
| High pressing | 9 | 9 |
| High pressing successful | 4 | 5 |
| High pressing, % | 44.0% | 56.0% |
| Low pressing | 4 | 8 |
| Low pressing successful | 2 | 5 |
| Low pressing, % | 50.0% | 63.0% |
| Opponent's passes per defensive action | 9 | 7 |
| Blocked shots | 5 | 3 |
| | | |





Stats

| | | | Minutes played | Air challenges | Air challenges won, % | Ball recoveries | Ball recoveries in opponent's half | Ball interceptions | Defensive challenges | Challenges in defence won, % | Tackles | Tackles won, % | Blocked shots | Yellow cards |
|---------|-------------------------|----|----------------|----------------|--------------------------|-----------------|---------------------------------------|--------------------|-------------------------|---------------------------------|---------|----------------|---------------|--------------|
| Belgium | Thomas Vermaelen | CD | 95 | 9 | 77.8% | 8 | 1 | 6 | 11 | 63.6% | 1 | 100.0% | 0 | 0 |
| | Nacer Chadli | LM | 95 | 4 | 100.0% | 2 | 0 | 3 | 8 | 75.0% | 3 | 66.7% | 0 | 0 |
| | J. Denayer | CD | 95 | 5 | 100.0% | 6 | 0 | 5 | 8 | 87.5% | 2 | 50.0% | 0 | 0 |
| | Eden Hazard | СМ | 95 | .1 | 0.0% | 2 | 1 | 3 | 0 | 0.0% | 0 | 0.0% | 0 | 0 |
| | Axel Witsel | DM | 95 | 2 | 50.0% | 7 | 2 | 3 | 6 | 66.7% | 3 | 66.7% | 0 | o |
| | Anga Dedryck Boyata | CD | 95 | 4 | 100.0% | 10 | 1 | 8 | 6 | 66.7% | 2 | 50.0% | 0 | 0 |
| | Kevin De Bruyne | DM | 92 | 0 | 0.0% | 0 | 0 | 2 | 5 | 20.0% | 5 | 20.0% | 0 | 0 |
| | Romelu Lukaku | F | 85 | 1 | 0.0% | 1. | 1. | 0 | 0 | 0.0% | 0 | 0.0% | 1 | 0 |
| | Leandro Trossard | RM | 76 | 3 | 33.3% | 5 | 2 | 8 | 9 | 66.7% | 4 | 75.0% | 0 | 0 |
| | Jeremy Doku | CM | 76 | 3 | 66.7% | 2 | 1 | 1 | 5 | 80.0% | 3 | 66.7% | 1 | 0 |
| | Thomas Meunier | RM | 18 | 0 | 0.0% | 3 | 0 | 2 | 4 | 75.0% | 3 | 66.7% | 0 | 0 |
| | M. Batshuayi | СМ | 18 | 0 | 0.0% | 0 | 0 | 0 | 1 | 0.0% | 0 | 0.0% | 0 | 0 |
| | C. Benteke | F | 9 | 1 | 0.0% | 0 | 0 | 0 | 0 | 0.0% | 0 | 0.0% | 0 | 0 |
| | Hans Vanaken | DM | 3 | 0 | 0.0% | 1 | 1 | 1 | 0 | 0.0% | 0 | 0.0% | 0 | 0 |
| Finland | Paulus Arajuuri | CD | 95 | 1 | 0.0% | 11 | 0 | 9 | 5 | 80.0% | 2 | 50.0% | 0 | 0 |
| | Jukka Raitala | RM | 95 | 4 | 25.0% | 2 | 0 | 1 | 5 | 40.0% | 2 | 0.0% | 0 | 0 |
| | J. Toivio | CD | 95 | 2 | 50.0% | 9 | 2 | 10 | 8 | 62.5% | 3 | 100.0% | 0 | 0 |
| | Glen Adjel Kamara | см | 95 | 2 | 0.0% | 2 | 0 | 5 | 4 | 50.0% | 3 | 66.7% | 0 | 0 |
| | Daniel O'Shaughnessy | CD | 95 | 2 | 100.0% | 6 | 0 | 2 | 10 | 50.0% | 5 | 60.0% | 0 | 0 |
| | Teemu Pukki | F | 92 | 1 | 0.0% | 0 | 0 | 0 | 3 | 33.3% | 1 | 100.0% | 2 | 0 |
| | Robin Lod | СМ | 92 | 1 | 100.0% | 2 | 0 | 1 | 6 | 66.7% | 5 | 80.0% | 0 | 0 |
| | Joel Pohjanpalo | F | 71 | 16 | 18.8% | 1: | 0 | 1 | 3 | 0.0% | 0 | 0.0% | 2 | 0 |
| | Jere Juhani Uronen | LM | 71 | 3 | 33.3% | 1 | 0 | 1 | 7 | 57.1% | 2 | 50.0% | 0 | 0 |
| | Tim Sparv | DM | 59 | 0 | 0.0% | 3 | 1 | 6 | 3 | 66.7% | 2 | 50.0% | 0 | 0 |
| | Rasmus Schuller | DM | 35 | 0 | 0.0% | 5 | 0 | 6 | 3 | 100.0% | 3 | 100.0% | 0 | 0 |
| | Nikolai Alho | RM | 24 | 0 | 0.0% | 1 | 0 | 1 | 0 | 0.0% | 0 | 0.0% | 1 | 0 |
| | Joni Kauko | см | 24 | 1 | 0.0% | 1 | 0 | 0 | 2 | 100.0% | 2 | 100.0% | 0 | 0 |
| | Marcus Forss | F | 2 | 0 | 0.0% | 0 | 0 | 0 | 0 | 0.0% | 0 | 0.0% | 0 | 0 |
| | Fredrik Jensen | F | 2 | 0 | 0.0% | 0 | 0 | 0 | o | 0.0% | 0 | 0.0% | 0 | 0 |

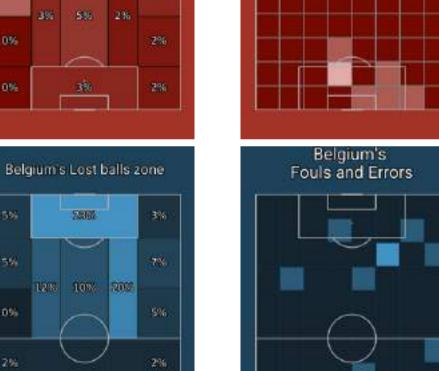






Fouls & Errors





| | | | | \Box | \Box | |
|---|---|-----|-----------------|--------|--------|---|
| | L | Ę | | 4 | _ | |
| | • | | | 4 | + | 4 |
| + | + | H | - | 4 | | - |
| + | + | 1 | $ \overline{} $ | + | + | - |
| + | ۰ | | 1 | + | + | 1 |
| | | | | Ť | | 7 |
| | | | | I | | |
| | | 100 | | | 1 | |
| | ╓ | | | | | |




| | | | played | Fouls | Lost balls | own half | Offsides |
|---------|-----------------------------------|----|--------|-------|------------|----------|----------|
| Belgium | Thomas Vermaelen | CD | 95 | 0 | 0 | 0 | 0 |
| | Nacer Chadli | LM | 95 | 1 | 5 | 0 | 0 |
| | J. Denayer | CD | 95 | 1 | 3 | 1 | 0 |
| | Eden Hazard | см | 95 | 0 | 10 | 2 | 0 |
| | Axel Witsel | DM | 95 | 0 | 1 | 0 | 0 |
| | Anga Dedryck Boyata | CD | 95 | 0 | 1 | 1 | 0 |
| | Kevin De Bruyne | DM | 92 | 0 | 8 | 0 | 0 |
| | Romelu Lukaku | F | 85 | 2 | 9 | 0 | 2 |
| | Leandro Trossard | RM | 76 | 2 | 3 | 0 | 0 |
| | Jeremy Doku | CM | 76 | 1 | 11 | 1 | 0 |
| | Thomas Meunier | RM | 18 | 0 | 2 | 0 | 0 |
| | M. Batshuayi | см | 18 | 2 | 5 | 1 | 0 |
| | C. Benteke | F | 9 | 0 | 2 | 0 | 0 |
| | Hans Vanaken | DM | 3 | 0 | 0 | 0 | 0 |
| Finland | Paulus Arajuuri | CD | 95 | 0 | 1 | ಂ | 0 |
| | Jukka Raitala | RM | 95 | 1 | 8 | ż | 0 |
| | J. Tolvio | CD | 95 | 0 | 3 | 1 | 0 |
| | Glen Adjei Kamara | CM | 95 | 0 | 4 | 1 | 0 |
| | Daniel O'Shaughnessy | CD | 95 | 0 | 5 | 1 | 0 |
| | Teemu Pukki | F | 92 | 1 | 4 | 0 | 0 |
| | Robin Lod | см | 92 | :1 | 8 | 3 | 0 |
| | Joel Pohjanpalo | F | 71 | 1 | 13 | 3 | 0 |
| | Jere J <mark>uhani Urone</mark> n | LM | 71 | - 1 | 5 | 2 | 0 |
| | Tim Sparv | DM | 59 | 1 | 5 | 2 | 0 |
| | Rasmus Schuller | DM | 35 | ۰ | 2 | 1 | 0 |
| | Nikolai Alho | RM | 24 | 0 | 1 | 0 | 0 |
| | Joni Kauko | см | 24 | 0 | 3 | 0 | 0 |
| | Marcus Forss | F | 2 | 0 | 0 | 0 | 0 |
| | Fredrik Jensen | F | 2 | 0 | 0 | 0 | 0 |

| | Finland | Belgium |
|------------------------|---------|---------|
| Fouls | 6 | 10 |
| Lost balls | 66 | 60 |
| Lost balls in own half | 18 | 6 |
| Offsides | 0 | 2 |
| Yellow cards | 0 | 0 |
| | | |



Goalkeepers

Shots against Finland



| - | • | m. | B (0) | - | × |
|---|---|----|-------|----|----|
| | т | | NI | ы, | ъ, |


| NI PERMITTE | | |
|-------------|-----|-----|
| 0% | 0% | 0% |
| 0 - 0 | 0-0 | 0-4 |
| 0% | 0% | 20% |
| 0-1 | 0-4 | 1-5 |

*Excluding the own goal





Shots against Belgium



| _ | - | CC. | _ | |
|---|----|-----|-----|---|
| 7 | ۲Y | A.I | E 1 | c |

| 0% | 0% | 0% |
|-----|-----------|-----------|
| 0% | 0% 0-1 | 0% 0-0 |
| 0% | 0% | 0% |
| 0-0 | 0-1 | 0-0 |





Subscribe & & follow

totalfootballanalysis.com

@totalanalysis







