
# SWEDEN VS

# POLAND



#### UEFA Euro 2020 - Wed 23 Jun

Group stage - Group E - Matchday 3 of 3



Emil Forsberg 2',59' Viktor Claesson 90+4



3 - 2



Robert Lewandowski 61',84'









## How they lined up

Total Football Analysis Pro

European Championship 2020 Europe • 23 Giu 2021 • Referee: M. Oliver



1 GKP	R. Olsen ('90)		<b>1</b> GKP
2 DEF	M. Lustig ('86)	✓ 68'	18 DEF
3 DEF	V. Lindelöf ('94)		15 DEF
24 DEF	M. Danielson ('89)	10'	5 DEF
6 DEF	L. Augustinsson ('94)		21 ATT
<b>7</b> MID	S. Larsson ('85)		10 MID
20 MID	K. Olsson ('95)		14 MID
8 MID	A. Ekdal ('89)		26 DEF
10 ATT	E. Forsberg ('91)	⑦ 2', 59', ∨ 77'	20 MID
22 ATT	R. Quaison ('93)	✓ 55'	11 ATT
11 ATT	A. Isak ('99)	✓ 68'	9 ATT

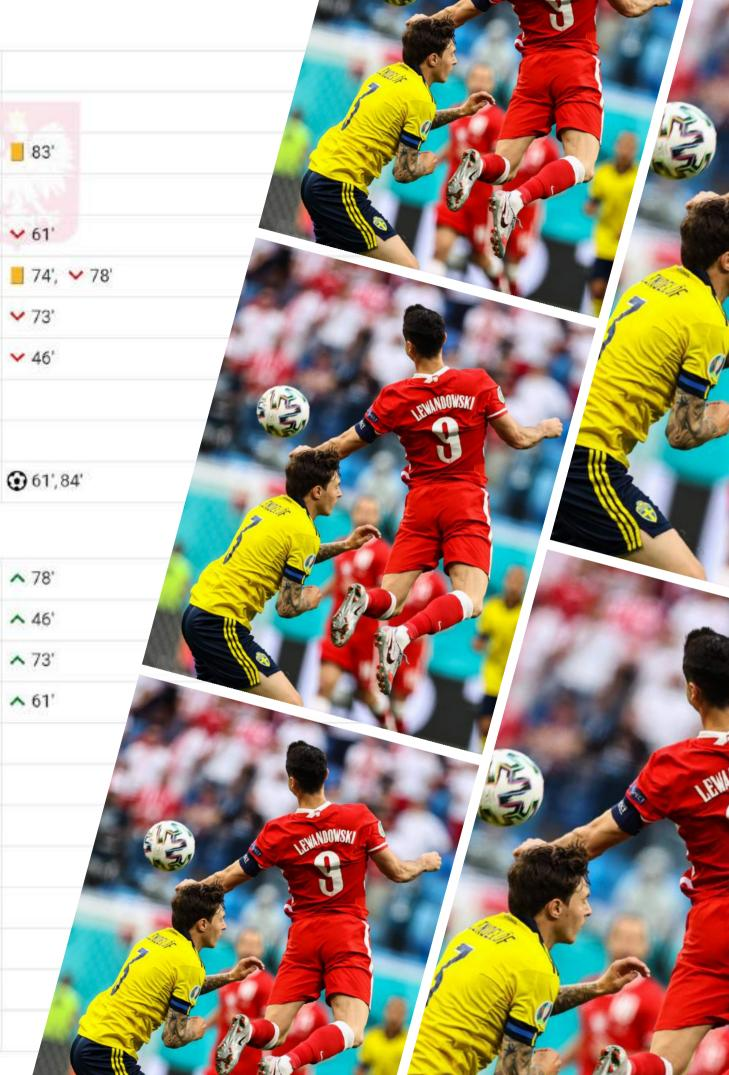
#### SWEDEN: BENCH

16 DEF E. Krafth ('94)	<b>∧</b> 68'	17 MID P. Płacheta ('98)	
17 MID V. Claesson ('92)	<b>~</b> 77', 😧 90' + 3'	19 MID P. Frankowski ('95)	
21 MID D. Kulusevski ('00)	∧ 55'	6 MID K. Kozłowski ('03)	
9 ATT M. Berg ('86)	∧ 68'	24 ATT J. Świerczok ('92)	
12 GKP K. Johnsson ('90)		12 GKP Ł. Skorupski ('91)	
23 GKP K. Nordfeldt ('89)		22 GKP Ł. Fabiański (*85)	
14 DEF F. Helander ('93)		25 DEF M. Helik ('95)	
18 DEF P. Jansson ('91)		3 DEF P. Dawidowicz ('95)	
5 DEF P. Bengtsson ('88)		4 DEF T. Kędziora ('94)	
13 MID G. Svensson ('87)		13 MID M. Rybus ('89)	
15 MID K. Sema ('93)		8 MID K. Linetty ('95)	
26 MID J. Cajuste ('99)		23 ATT D. Kownacki ('97)	

#### POLAND: STARTING . Coach: Paulo Sousa

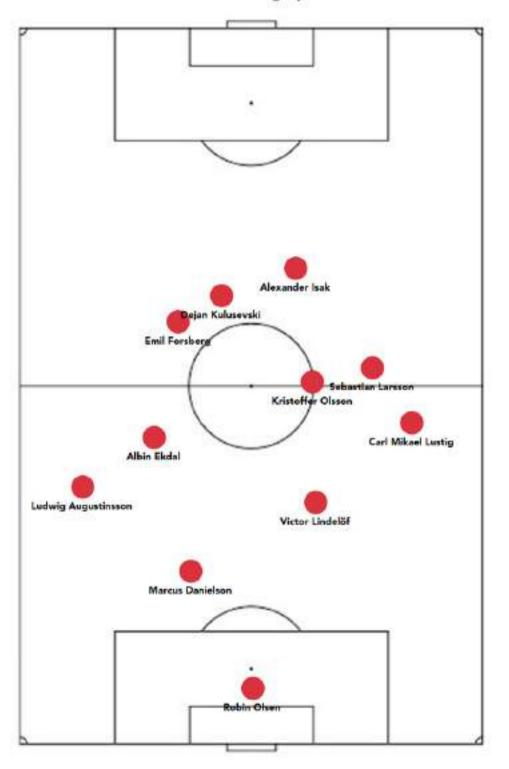
1	GKP	W. Szczęsny ('90)	
18	DEF	B. Bereszyński ('92)	
15	DEF	K. Glik ('88)	
5	DEF	J. Bednarek ('96)	
21	ATT	K. Jóźwiak ('98)	
10	MID	G. Krychowiak ('90)	
14	MID	M. Klich ('90)	
26	DEF	T. Puchacz ('99)	
20	MID	P. Zieliński ('94)	
11	ATT	K. Świderski ('97)	
9	ATT	R. Lewandowski ('88)	i

#### POLAND: BENCH



### Average positions

Sweden's Average position



	Sweden	Poland
Ball possession, %	37%	75%
Goals	3	2
xG (Expected goals)	0.80	1.49
Shots	9	14
Shots on target	4	6
Shots on target, %	44%	43%
Yellow cards	1	2
Opponent's passes per defensive action	5	3



Poland's Average position

### **Player heatmaps**





Mikeel Lustig Heat mas













Depin Refuseroki Heat map







Ratelin Quarter Read, mictor

Marcus Danielbion Teat.map











live map

 $\bigcirc$ 







\*Only players with more than 5 passes



1

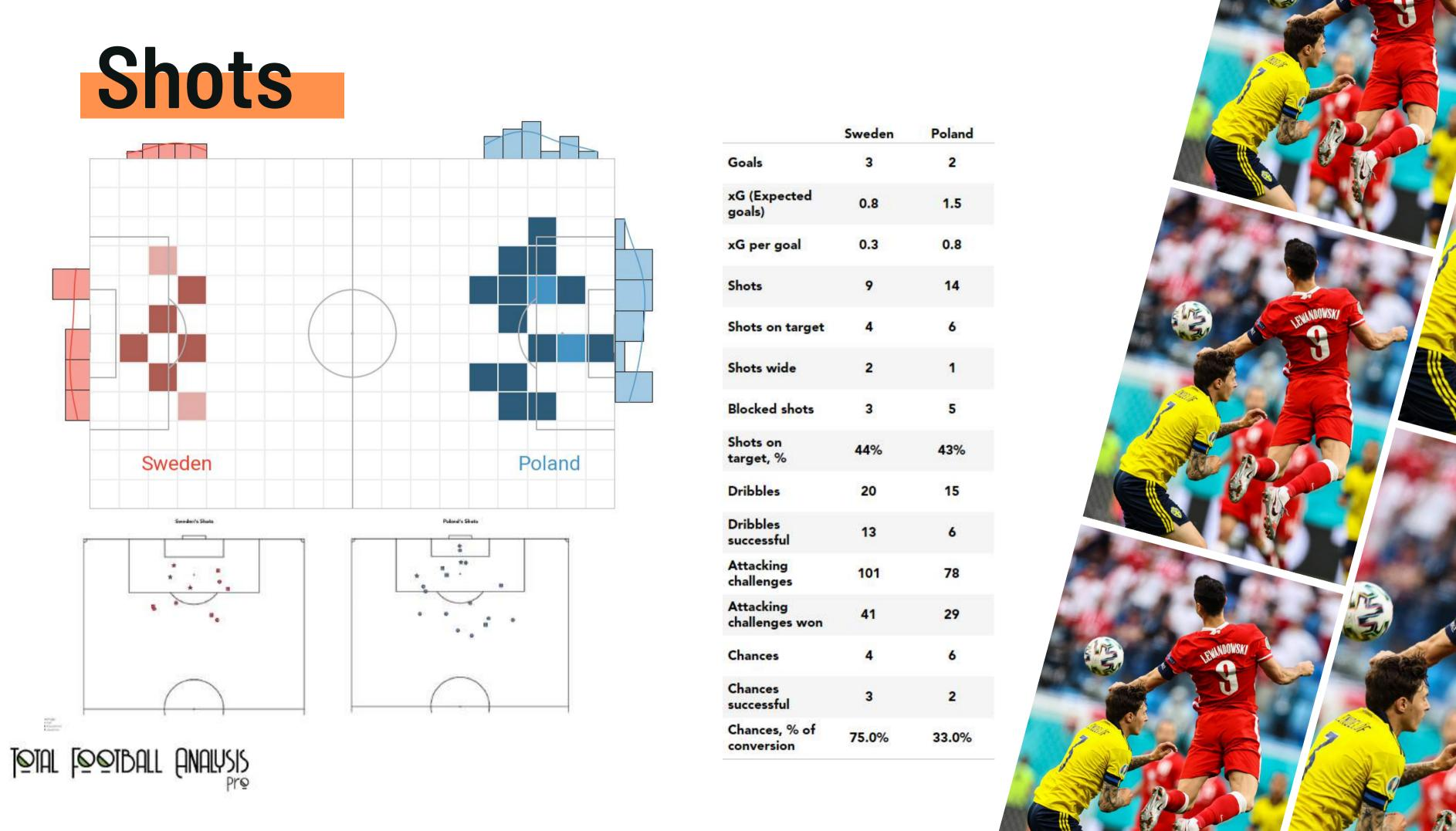






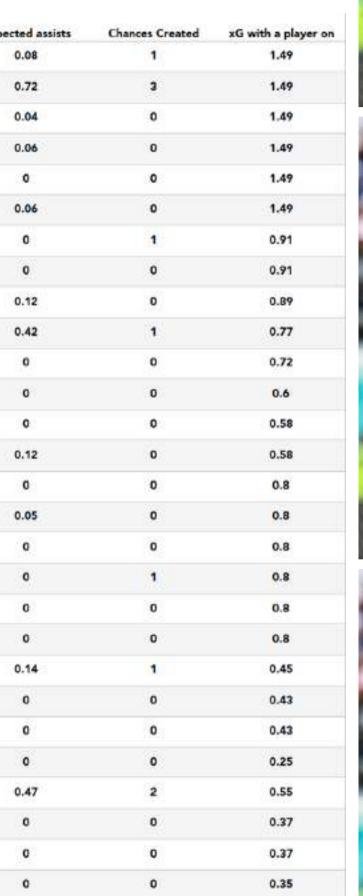








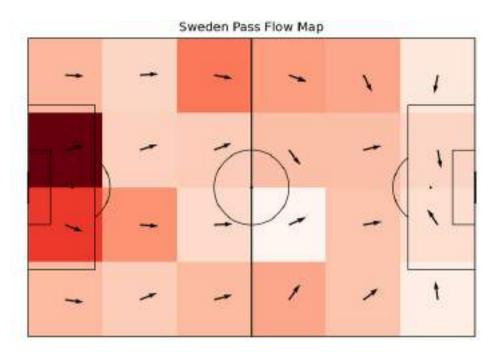
			Minutes played	Goals	xG (Expected goals)	Shots	Shots on target	Shots on target, %	Assists	Expe
Poland	Robert Lewandowsk	i F	98	2	0.94	6	3	50%	0	
	Piotr Zielinski	см	98	0	0.2	4	2	50%	1	
	Karol Swiderski	F	98	0	0.07	1	0	0%	0	
	Kamil Glik	CD	98	0	0	0	0	0%	0	
	Jan Bednarek	CD	98	0	o	0	0	0%	0	
	Bartosz Bereszynski	CD	98	0	0.12	1	1	100%	0	
	Grzegorz Krychowiak	DM	81	0	0.07	3	1	33%	0	
	Mateusz Klich	DM	76	0	0	0	0	0%	0	
	Kamil Jozwiak	RM	64	o	o	0	0	0%	o	
	P. Frankowski	LM	50	0	0.03	1	0	0%	1	
	Tymoteusz Puchacz	LM	48	0	0	0	0	0%	0	
	Jakub Swierczok	F	33	0	0	0	0	0%	0	
	Kacper Kozlowski	DM	22	0	0	0	0	0%	0	
	Przemysław Placheta	DM	16	0	0.06	1	0	0%	0	
Sweden	Victor Lindelof	CD	98	0	0	0	0	0%	0	
	Sebastian Larsson	RM	98	0	0.05	1	0	0%	0	
	Marcus Danielsson	CD	98	o	0	0	0	0%	0	
	Ludwig Augustinsson	LD	98	0	0	0	0	0%	0	
	K. Olsson	DM	98	0	0.03	1	0	0%	0	
	Albin Ekdal	DM	98	0	0	0	0	0%	0	
	Emil Forsberg	LM	80	2	0.37	5	2	40%	0	
	Mikael Lustig	RD	71	0	0	0	0	0%	0	
	Alexander Isak	F	71	0	0	0	0	0%	0	
	Robin Quaison	F	58	0	0.05	1	1	100%	0	
	Dejan Kulusevski	F	40	o	0	0	0	0%	2	
	M. Berg	F	27	0	o	0	0	0%	0	
	Emil Krafth	RD	27	o	0	0	o	0%	o	
	V. Claesson	LM	18	1	0.3	1	1	100%	0	



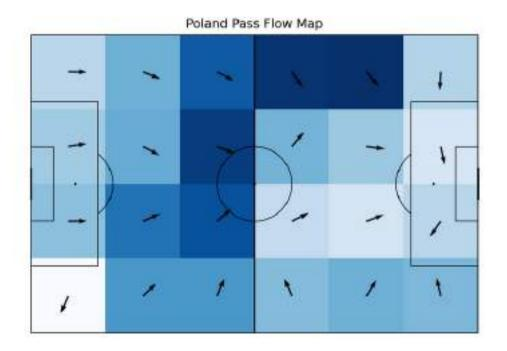




#### Pass flow



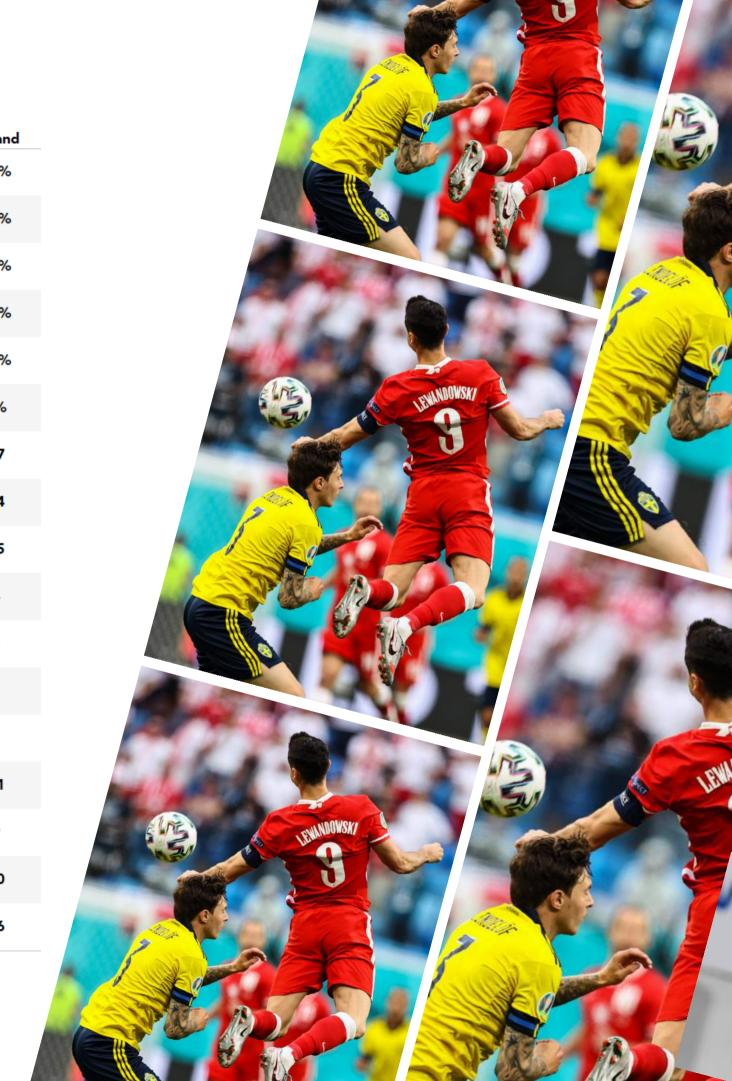
386		395		986
353				48
22	1985		38	295
dee		9		059
-316	755	293	385	315
400		1295		056



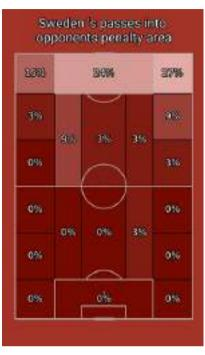
54		58	1	734
44	- 35	$\sim$		99
400	120	$\sim$	N N	385
øW	865	1595	665	7%
3%	10,800	LENO	CREE -	25%
<b>0</b> %		334		1%

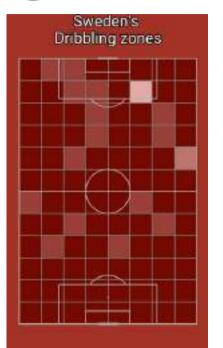
	Sweden	Polan
% Of Efficiency For Counterattacks	<b>9</b> %	20%
% Of Efficiency For Positional Attacks	<b>9</b> %	13%
% Of Efficiency For Set-Piece Attacks	<b>17</b> %	21%
Efficiency for attacks through the central zone, %	10%	24%
Efficiency for attacks through the left flank, %	4%	20%
Efficiency for attacks through the right flank, %	13%	<b>7</b> %
Attacks - center	21	17
Attacks - right side	24	44
Left-side attacks	23	25
Attacks with shots - center	2	4
Attacks with shots - left side	1	5
Attacks with shots - right side	3	3
Attacks with shots - Set pieces attacks	2	3
Positional attacks	57	71
Positional attacks with shots	5	9
Building-ups	13	30
Building-ups without pressing	4	16

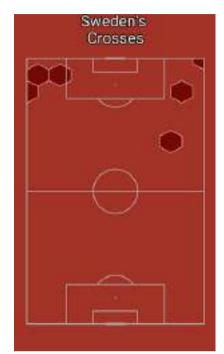
#### Total Football Analysis



### Progression

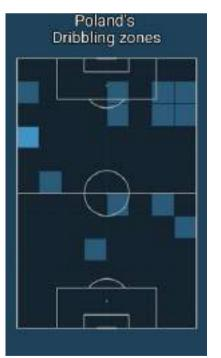


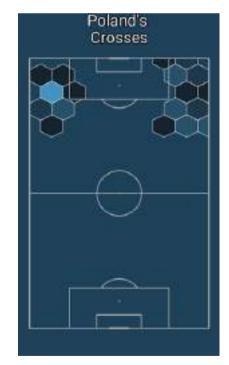




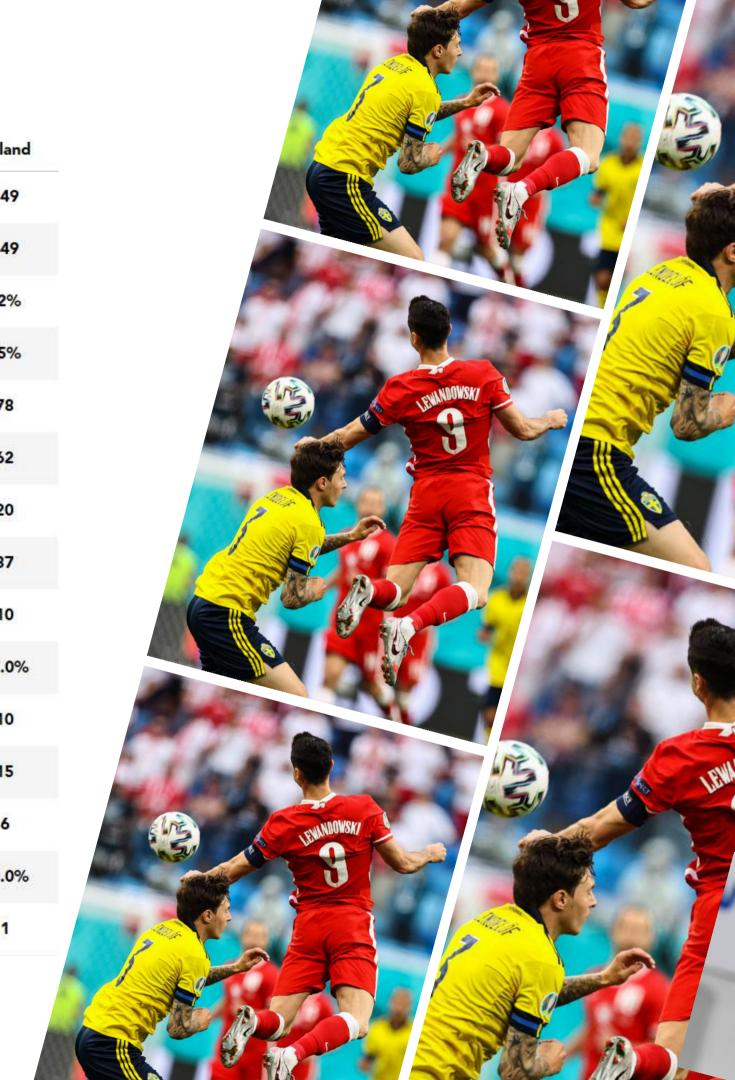
	Sweden	Pola
Passes	279	54
Accurate passes	199	44
Accurate passes, %	71%	829
Ball possession, %	<mark>37</mark> %	759
Entrances on opponent's half	52	78
Entrances on final third of opponent's half	36	62
Entrances to the opponent's box	15	20
Crosses	6	37
Crosses accurate	2	10
Accurate crosses, %	33.0%	27.0
Corner attacks	6	10
Dribbles	20	15
Dribbles successful	13	6
Successful dribbles, %	<b>65.0%</b>	40.0
Key passes accurate	2	1







<b>™</b>	FQQTBALL	ANALYSIS Pro
		PIQ





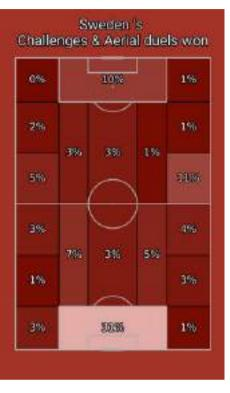
Pietr Zielinski Karel SwiderskiCM98493979.6%0100%53Karel Swiderski Karel SwiderskiF98302480.0%0100%00Karel Swiderski Karel SwiderskiCD98595288.1%0000%00Jan Becharek Rotes ExerstrikCD98696188.4%0000%00Bartosz Bersynski Krychowiak Rotes ExerstrikCD98857487.1%0400%000Mateusz Klich P. FrankowskiDM61473880.9%0200%0000Mateusz Klich P. FrankowskiDM76382771.1%06117%100Mateusz Klich P. FrankowskiM64452372.3%07114%100Mateusz Klich P. FrankowskiM642372.3%07114%1000 <th></th> <th></th> <th></th> <th>Minutes played</th> <th>Passes</th> <th>Accurate passes</th> <th>Accurate passes, %</th> <th>Key passes accurate</th> <th>Crosses</th> <th>Crosses accurate</th> <th>Accurate crosses, %</th> <th>Dribbles</th> <th>Dribbles successful</th>				Minutes played	Passes	Accurate passes	Accurate passes, %	Key passes accurate	Crosses	Crosses accurate	Accurate crosses, %	Dribbles	Dribbles successful
Kari dividenti P 94 94 96 96 9 96 97 97   Kari Gilk CD 94 97	Poland	Robert Lewandowsk	<i>i</i> F	98	19	14	73.7%	0	1	0	0%	3	0
Kml 6kCh6		Piotr Zielinski	СМ	98	49	39	79.6%	0	1	0	0%	5	з
Interface0999999900<		Karol Swiderski	F	98	30	24	80.0%	0	4	0	0%	o	0
Interstences Col 94 14 171 0 4 0 0% 1 1   Regences Res A		Kamil Glik	CD	98	59	52	88.1%	0	0	0	0%	0	0
Array of the service of the		Jan Bednarek	CD	98	69	61	88.4%	0	0	0	0%	0	0
Kychowick Mail		Bartosz Bereszynski	CD	98	85	74	87.1%	0	4	0	0%	1	1
Kand Jowe P. Fundace M. P. And		Grzegorz Krychowiak	DM	81	47	38	80.9%	o	2	0	0%	o	0
P. Predevice M SS3 <th< td=""><td></td><td>Mateusz Klich</td><td>DM</td><td>76</td><td>38</td><td>27</td><td>71.1%</td><td>0</td><td>6</td><td>1</td><td>17%</td><td>1</td><td>0</td></th<>		Mateusz Klich	DM	76	38	27	71.1%	0	6	1	17%	1	0
Typeser VerseIM <td></td> <td>Kamil Jozwiak</td> <td>RM</td> <td>64</td> <td>45</td> <td>33</td> <td>73.3%</td> <td>0</td> <td>7</td> <td>1</td> <td>14%</td> <td>1</td> <td>0</td>		Kamil Jozwiak	RM	64	45	33	73.3%	0	7	1	14%	1	0
Ada SwitceneP3310100000%21Keper KorlowicMC216159.8%0000%000Parenylsor ViewM16176.6%04275%111SweetMC9.8%0000%00%000SweetMC9.8%0000%00%000KorlinderC9.8%0.9%0.9%0.9%0.9%000%0000%000 <t< td=""><td></td><td>P. Frankowski</td><td>LM</td><td>50</td><td>35</td><td>30</td><td>85.7%</td><td>1</td><td>7</td><td>4</td><td>57%</td><td>0</td><td>0</td></t<>		P. Frankowski	LM	50	35	30	85.7%	1	7	4	57%	0	0
Access teal of the second se		Tymoteusz Puchacz	LM	48	23	16	69.6%	0	2 <b>4</b> 2	1	25%	1	0
Premysky Pielete1611762.6%04375%11Symp[100]100100100100		Jakub Swierczok	F	33	5	5	100.0%	0	0	0	0%	2	1
Yictor LindelofCol98201680.0%0000%00Sebartin LarscoN98332266.7%0100%11Marco DariescoCO98171376.5%0000%00%00Marco MargonCO98171376.5%0000%00%00Marco MargonCO98241876.5%01150%100KolssonDM98241875.0%0000%111Marco MargonDM98181477.8%0000%111Marco MargonDM98181477.8%0000%1111Marco MargonMarco Margon181477.8%0000%111 </td <td></td> <td>Kacper Kozlowski</td> <td>DM</td> <td>22</td> <td>16</td> <td>15</td> <td>93.8%</td> <td>0</td> <td>0</td> <td>0</td> <td>0%</td> <td>0</td> <td>0</td>		Kacper Kozlowski	DM	22	16	15	93.8%	0	0	0	0%	0	0
Subsection LarssonRM98332266.7%0100%11Marcus DanielsonCD98171376.5%0000%00AngustenssonCD98332399.7%12150%100%10K. OlssonDM98241675.0%011100%222Abin EkdalDM98181477.8%0000%111Emil ForsbergLM80181266.7%0000%222Mikeel LustigRD71382565.8%0100%3333Robin ChaisergF7112975.0%0000%3133Robin ChaisergF7112975.0%0000%33333Robin ChaisergF7457.5%0100%21333 <td< td=""><td></td><td>Przemysław Plachetz</td><td>n DM</td><td>16</td><td>11</td><td>7</td><td>63.6%</td><td>0</td><td>4</td><td>3</td><td>75%</td><td>1</td><td>1</td></td<>		Przemysław Plachetz	n DM	16	11	7	63.6%	0	4	3	75%	1	1
Marcus Danielson CD 98 17 13 76.5% 0 0 0% 0% 0 0   Audwig Augustinsson LD 98 23 23 69.7% 1 2 1 50% 1 0   Kolsson DM 98 23 23 69.7% 1 2 1 50% 1 0   Kolsson DM 98 24 18 75.0% 0 1 1 100% 3 3   Albin Ekdal DM 98 24 18 75.0% 0 0 0 0% 1 1   Albin Ekdal DM 98 18 14 77.8% 0 0 0 0% 3 3   Mikael Lustig RD 71 38 25 65.8% 0 1 0 0% 0 0   Mikael Lustig F 71 12 9 75.0% 0 <t< td=""><td>Sweden</td><td>Victor Lindelof</td><td>CD</td><td>98</td><td>20</td><td>16</td><td>80.0%</td><td>0</td><td>0</td><td>0</td><td>0%</td><td>0</td><td>0</td></t<>	Sweden	Victor Lindelof	CD	98	20	16	80.0%	0	0	0	0%	0	0
Ludwig LugustinssonDA98332369.7%12150%10K. OlssonDM98241875.0%011100%33Albin EkdalDM98181477.8%00000%11Imil ForsbergLM800181266.7%00000%11Imil ForsbergLM800181266.7%0000%0%33Alexander IsakF71382565.8%0100%0%00Alexander IsakF7112975.0%0000%0%31Pojan KulusevskiF340711090.9%10100%31Pojan KulusevskiF3207445.7%0100%311Pojan KulusevskiF340711090.9%10100%333Pojan KulusevskiF3206466.7%0000%00000000000000000000000000000000 <t< td=""><td></td><td>Sebastian Larsson</td><td>RM</td><td>98</td><td>33</td><td>22</td><td>66.7%</td><td>0</td><td></td><td>0</td><td>0%</td><td>1</td><td>1</td></t<>		Sebastian Larsson	RM	98	33	22	66.7%	0		0	0%	1	1
AugustinsonDM98241875.0%01150%133Albin EkdalDM98241875.0%0000%11Emil ForsbergLM800181477.8%0000%11Emil ForsbergLM800181266.7%0000%33Alkael LustigRD71382565.8%0100%33Alkander IsakF7112975.0%0000%31Robin QuaisonF5887457.1%0100%31Dejan KultsevikiF400111090.9%1000%000MesegF276466.7%0000%0%000Mixel LustigeF2001090.9%1000%21MesegF2016446.7%0000%0%00Mixel Lustige73266.7%0000%0%0%0%Mixel LustigeF2011090.9%1000%0%0%0%0%0%0%0%Mixel LustigeF </td <td></td> <td>Marcus Danielsson</td> <td>CD</td> <td>98</td> <td>17</td> <td>13</td> <td>76.5%</td> <td>0</td> <td>0</td> <td>0</td> <td>0%</td> <td>0</td> <td>0</td>		Marcus Danielsson	CD	98	17	13	76.5%	0	0	0	0%	0	0
K. OlssonDM98241875.0%011100%33Abin EkdalDM98181477.8%0000%11Emil ForsbergLM800181266.7%0000%33Mikel LustigRD71382565.8%0100%33Alexander IsakF7112975.0%0100%33Robin QuasisonF587457.1%0100%33Dejan KultsevskiF400111090.9%1000%33M. BergF27.76466.7%0000%000Emil KrefthRD27.73266.7%0000%0%00			LD	98	33	23	69.7%	1	2	1	50%	1	0
Finil ForsbergIMIBO1B1266.7%0000%33Mkael LustigRD713B2565.8%0100%00Alexander IsakF7112975.0%0000%331Robin OLusionF587457.1%0100%331Dejan KulusevskiF400111090.9%1000%333M. BergF276466.7%0000%0%000IM KerfthRD273266.7%0000%0%000			DM	98	24	18	75.0%	0		1	100%	3	з
Mikael LustigRD71382565.8%0100%00Alexander IsakF7112975.0%0000%31Robin QuaisonF587457.1%0100%21Dejan KulusevskiF401090.9%1000%21M. BergF276466.7%0000%00Emil KrafthRD273266.7%0000%00		Albin Ekdal	DM	98	18	14	77.8%	0	0	0	0%	1	1
Alexander Isak F 71 12 9 75.0% 0 0 0 0% 3 1   Robin Quaison F 58 7 4 57.1% 0 1 0 0% 3 1   Dejan Kulusevski F 40 11 10 90.9% 1 0 0% 3 3 3   M. Berg F 27 6 4 66.7% 0 0 0% 0% 3 3   Emil Krafth RD 27 3 2 66.7% 0 0 0 0% 0% 0 0% 0 0%		Emil Forsberg	LM	80	18	12	66.7%	0	0	0	0%	3	3
Robin Quaison F 58 7 4 57.1% 0 1 0 0% 2 1   Dejan Kulusevski F 40 11 10 90.9% 1 0 0% 5 3   M. Berg F 27 6 4 66.7% 0 0 0% 0		Mikael Lustig	RD	71	38	25	65.8%	0	1	0	0%	0	0
Dejan Kulusevski F 40 11 10 90.9% 1 0 0% 5 3   M. Berg F 27 6 4 66.7% 0 0 0% 0		Alexander Isak	F	71	12	9	75.0%	0	0	0	0%	3	1
Dejan Kulusevski F 40 11 10 90.9% 1 0 0 0% 5 3   M. Berg F 27 6 4 66.7% 0 0 0% 0		Robin Quaison	F	58	7	4	57,1%	0	1	0	0%	2	1
Emil Krafth RD 27 3 2 66.7% 0 0 0% 0 0		Dejan Kulusevski	F			10	90.9%	1	o		0%	5	3
		M. Berg	F	27	6	4	66.7%	0	0	0	0%	0	0
V. Claesson LM 18 9 6 66.7% 0 0 0% 1 0		Emil Krafth	RD	27	з	2	66.7%	0	0	0	0%	0	0
		V. Claesson	LM	18	9	6	66.7%	0	0	0	0%	1	0

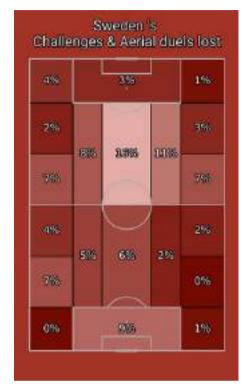


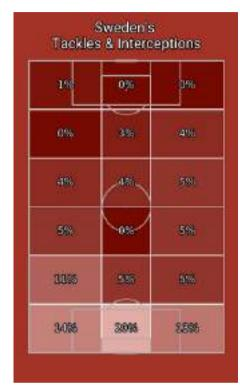




### **Defensive actions**

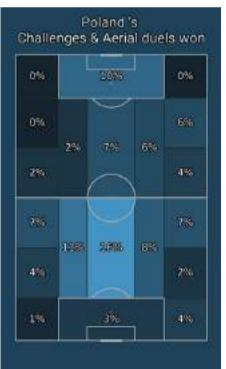






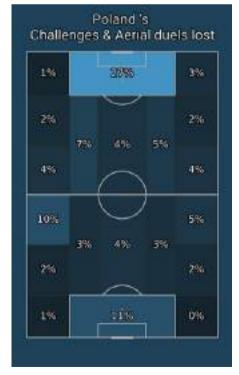
Tackle	Poland's s & Interce	ptions
2%	0%	0%
2%	2%	38
820	235	6%
59a.	24	9%
98	3%	6%
90	2296	85
		- M

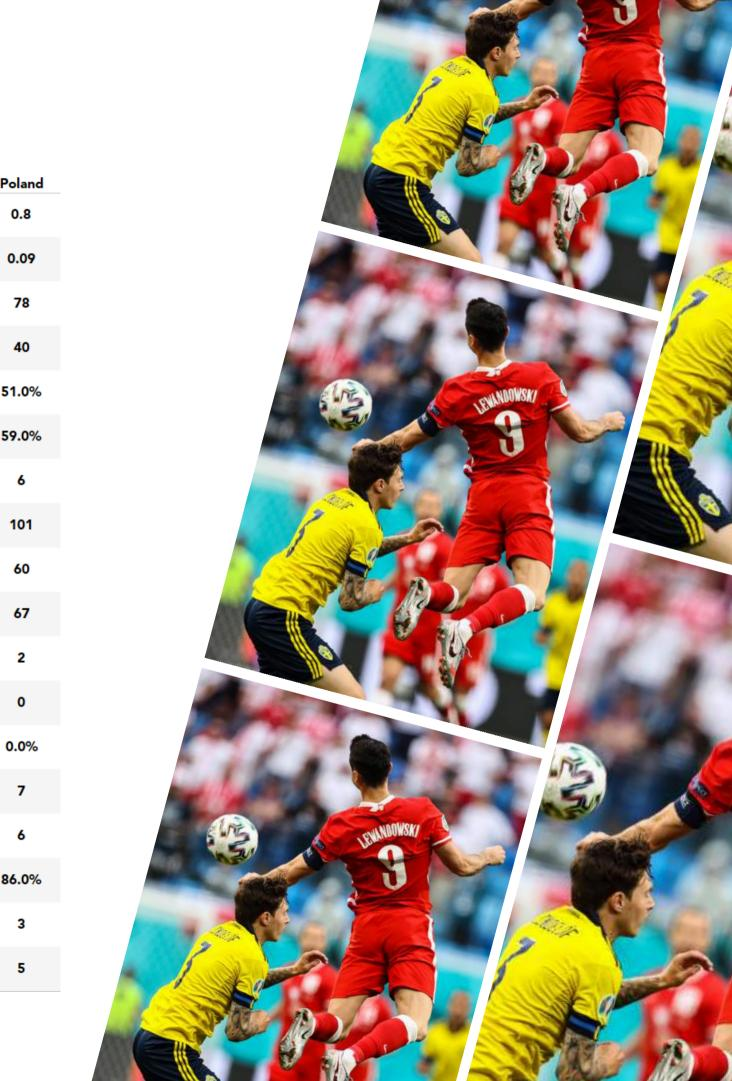
	Sweden	Р
Opponent's xG	1.49	
Opponent's xG per shot	0.09	(
Air challenges	78	
Air challenges won	38	
Air challenges won, %	<b>49.0</b> %	5
Challenges in defence won, %	63.0%	5
Ball recoveries in opponent's half	6	
Defensive challenges	78	
Defensive challenges won	49	
Pressing efficiency, %	50	
High pressing	7	
High pressing successful	3	
High pressing, %	43.0%	(
Low pressing	7	
Low pressing successful	4	
Low pressing, %	57.0%	8
Opponent's passes per defensive action	5	
Blocked shots	3	



TOTAL FOOTBALL ANALYSIS

Pro







			Minutes played	Air challenges	Air challenges won, %	Ball recoveries	Ball recoveries in opponent's half	Ball interceptions	Defensive challenges	Challenges in defence won, %	Tackles
Poland	Robert Lewandowski	F	98	16	18.8%	3	1	1	3	33.3%	1
	Piotr Zielinski	см	98	6	16.7%	0	0	1	4	0.0%	1
	Karol Swiderski	F	98	10	60.0%	1	0	1	3	66.7%	1
	Kamil Glik	CD	98	11	100.0%	13	1	з	18	88.9%	1
	Jan Bednarek	CD	98	7	71.4%	14	1	9	22	77.3%	7
	Bartosz Bereszynski	CD	98	5	100.0%	9	1	6	16	62.5%	2
	Grzegorz Krychowiak	DM	81	6	66.7%	4	o	7	8	62.5%	э
	Mateusz Klich	DM	76	2	50.0%	5	2	3	3	33.3%	1
	Kamil Jozwiak	RM	64	5	20.0%	з	0	з	8	37.5%	э
	P. Frankowski	LM	50	2	0.0%	0	0	0	4	0.0%	3
	Tymoteusz Puchacz	LM	48	5	60.0%	3	0	2	10	50.0%	2
	Jakub Swierczok	F	33	3	0.0%	0	0	0	0	0.0%	0
	Kacper Kozlowski	DM	22	0	0.0%	0	0	2	2	0.0%	0
	Przemyslaw Placheta	DM	16	0	0.0%	0	0	0	0	0.0%	٥
Sweden	Victor Lindelof	CD	98	15	86.7%	7	1	2	12	83.3%	0
	Sebastian Larsson	RM	98	2	50.0%	5	0	5	6	66.7%	4
	Marcus Danielsson	CD	98	9	55.6%	8	0	11	9	55.6%	0
	Ludwig Augustinsson	LD	98	4	50.0%	6	1	8	8	75.0%	2
	K. Olsson	DM	98	4	50.0%	3	0	8	9	55.6%	2
	Albin Ekdal	DM	98	6	50.0%	7	2	4	12	41.7%	1
	Emil Forsberg	LM	80	0	0.0%	1	0	з	3	66.7%	2
	Mikael Lustig	RD	71	9	88.9%	2	0	2	5	100.0%	0
	Alexander Isak	F	71	11	18.2%	2	2	3	3	66.7%	2
	Robin Quaison	F	58	6	0.0%	0	0	1	2	0.0%	0
	Dejan Kulusevski	F	40	2	0.0%	0	0	o	1	0.0%	1
	M. Berg	F	27	7	14.3%	0	0	0	2	50.0%	2
	Emil Krafth	RD	27	1	100.0%	1	0	з	з	100.0%	2
	V. Claesson	LM	18	2	0.0%	3	0	2	3	33.3%	3



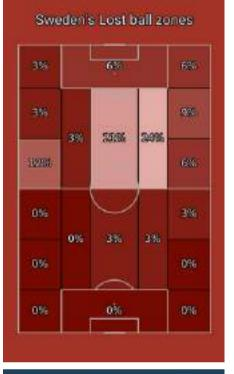
ackles won, %	Blocked shots	Yellow cards
100.0%	1	0
0.0%	2	0
100.0%	٥	٥
0.0%	0	1
71.4%	0	0
50.0%	0	0
33.3%	2	1
0.0%	0	o
66.7%	0	o
0.0%	1	o
50.0%	0	o
0.0%	0	0
0.0%	0	0
0.0%	0	0
0.0%	0	0
75.0%	0	o
0.0%	0	1
100.0%	0	o
100.0%	1	o
100.0%	0	O
100.0%	2	٥
0.0%	0	0
50.0%	0	0
0.0%	0	0
0.0%	0	o
50.0%	0	0
100.0%	0	o
33.3%	0	0





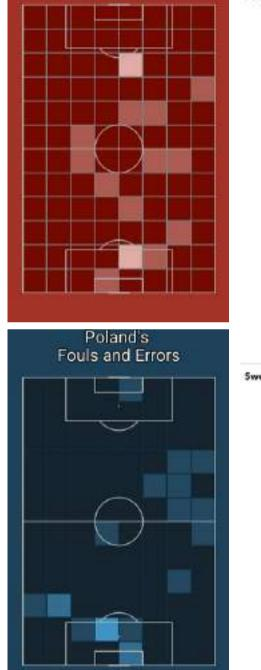
### Fouls & Errors

Sweden's Fouls and Errors





TOTAL FOOTBALL ANALYSIS

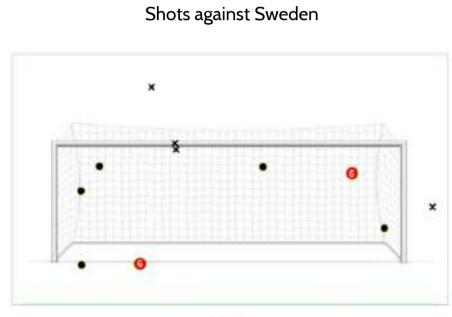


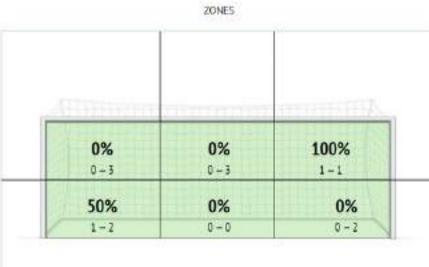
			Minutes	Fouls	Lost balls	Lost balls in own half	Offsides	
Poland	Robert Lewandowski	F	98	1	11	2	0	Fouls
	Piotr Zielinski	см	98	2	9	2	0	
	Karol Swiderski	F	98	٥	6	٥	0	Lost ball
	Kamil Glik	CD	98	1	2	٥	0	
	Jan Bednarek	CD	98	0	6	3	0	Lost ball
	Bartosz Bereszynski	CD	98	2	- 4	0	0	
	Grzegorz Krychowiak	DM	81	1	5	1	0	Offsides
	Mateusz Klich	DM	76	1	6	1	0	
	Kamil Jozwiak	RM	64	2	12	2	0	Yellow c
	P. Frankowski	LM	50	0	1	٥	0	Tenow e
	Tymoteusz Puchacz	LM	48	1	4	٥	0	
	Jakub Swierczok	F	33	1	5	1	1	
	Kacper Kozlowski	DM	22	0	з	o	0	
	Przemyslaw Placheta	DM	16	0	3	٥	0	
Sweden	Victor Lindelof	CD	98	0	2	٥	0	
	Sebartian Larsson	RM	98	0	6	2	0	
	Marcus Danielsson	CD	98	0	4	3	0	
	Ludwig Augustinsson	LD	98	0	8	1	0	
	K. Olsson	DM	98	0	5	0	0	
	Albin Ekdal	DM	98	2	2	0	0	
	Emil Forsberg	LM	80	٥	6	1	0	
	Mikael Lustig	RD	71	1	10	1	0	
	Alexander Isak	F	71	2	8	з	0	
	Robin Quaison	F	58	4	7	0	0	
	Dejan Kulusevski	F	40	1	6	z	0	
	M. Berg	F	27	2	6	٥	0	
	Emil Krafth	RD	27	1	0	٥	0	
	V. Claesson	LM	18	0	з	0	0	

	Sweden	Poland
	13	13
alls	77	81
alls in own half	14	13
es	0	1
cards	1	2



## Goalkeepers



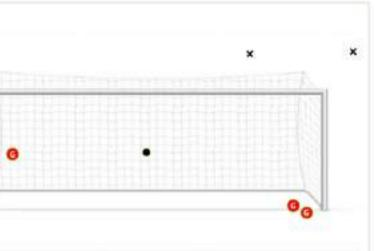


T©TAL F©©TBALL (ANALYSIS Pr©

	Robin Olsen	Wojciech Szczesny
Goals conceded	2	3
Opponent's shots	17	7
Opponents' shots on target	7	2
Shots saved, %	71.4%	25.0%
Stopped shots, %	0.0%	0.0%
Close range shots	9	3
Close range shots on target	1	0
%Of Close range shots saved	0.0%	
Mid range shots	3	3
Mid range shots on target	1	2
Mid range shots saved, %	100.0%	100.0%
Long range shots	5	1
Long range shots on target	5	0
% Of Long Range Shots Saved	100%	0%



Shots against Poland



10		
0%	0%	0%
0-0	0 - 0	0 - 2
.00%	0%	100%
1-1	0-1	2-2



#### Subscribe & follow

totalfootballanalysis.com

@totalanalysis





#### TOTAL FOOTBALL ANALYSIS



