## WALES VS DENMARK




#### UEFA Euro 2020 - Sat 26 Jun

Round of 16 - Matchday 3 of 3







Kasper Dolberg 27',48' Joakim Mæhle 88' Martin Braithwaite 90+4'



Harry Wilson 90'









# How they lined up

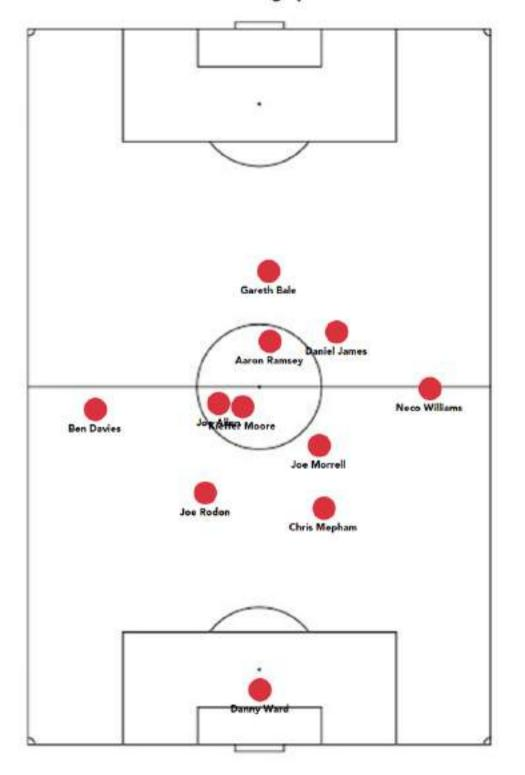




| 1 GKP K. Schmeichel ('86)  6 DEF A. Christensen ('96)  4 DEF S. Kjær ('89) |   |
|--|---|
| 200-200-200-200-200-200-200-200-200-200                                    | H & J   |
| 4 DEF S. Kjær ('89)  |   |
|  | → 77'   |
| 3 DEF J. Vestergaard ('92)   |   |
| 17 DEF J. Stryger Larsen ('91)   | <b>→</b> 77'  |
| 23 MID P. Højbjerg ('95)   |   |
| 8 MID T. Delaney ('91)   | <b>∨</b> 60'  |
| 5 DEF J. Maehle ('97)  | <b>⊕</b> 88'  |
| 9 ATT M. Braithwaite ('91)   | <b>⊙</b> 90' + 4'   |
| 12 ATT K. Dolberg ('97)  | ⊕ 27′, 48′,      ▼ 70′  |
| 14 MID M. Damsgaard ('00)  | <b>∨</b> 60'  |
| DENMARK: BENCH   |   |
| 2 DEF J. Andersen ('96)  | ^ 77'   |
| 26 DEF N. Boilesen ('92)   | ^ 77'   |
| 15 MID C. Nørgaard ('94)   | ↑ 60'   |
| 24 MID M. Jensen ('96)   | <b>△</b> 60'  |
| 21 ATT A. Cornelius ('93)  | A 70'   |
| 16 GKP J. Lössl ('89)  |   |
| 22 GKP F. Rønnow ('92)   |   |
| 13 DEF M. Zanka Jorgensen ('90)  |   |
| 25 MID A. Christiansen ('90)   |   |
| 11 ATT A. Skov Olsen ('99)   |   |
| 19 ATT J. Wind ('99)   | H & MARIE AND THE STATE OF THE |
| 7 ATT R. Skov (96)   |   |
|  | 17 DEF J. Stryger Larsen ('91) 23 MID P. Højbjerg ('95) 8 MID T. Delaney ('91) 5 DEF J. Maehle ('97) 9 ATT M. Braithwaite ('91) 12 ATT K. Dolberg ('97) 14 MID M. Damsgaard ('00)  DENMARK: BENCH 2 DEF J. Andersen ('96) 26 DEF N. Boilesen ('92) 15 MID C. Nørgaard ('94) 24 MID M. Jensen ('96) 21 ATT A. Cornelius ('93) 16 GKP J. Lössl ('89) 22 GKP F. Rønnow ('92) 13 DEF M. Zanka Jorgensen ('90) 25 MID A. Christiansen ('90) 11 ATT A. Skov Olsen ('99)   |

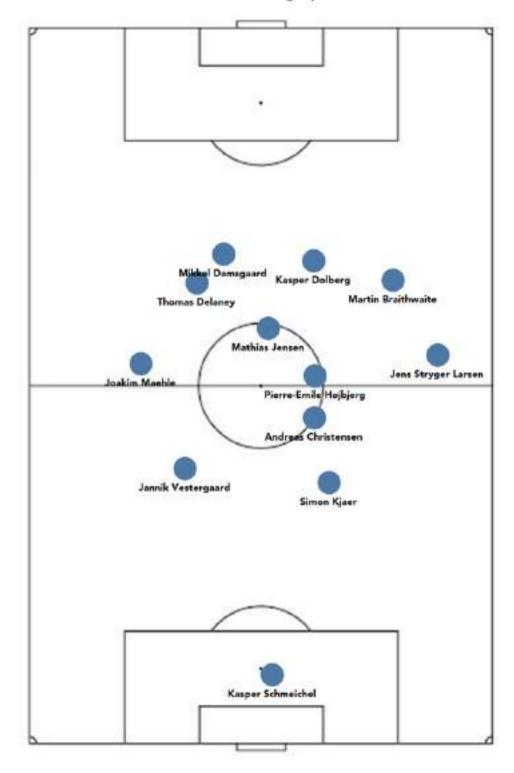
#### Average positions

Wales's Average position

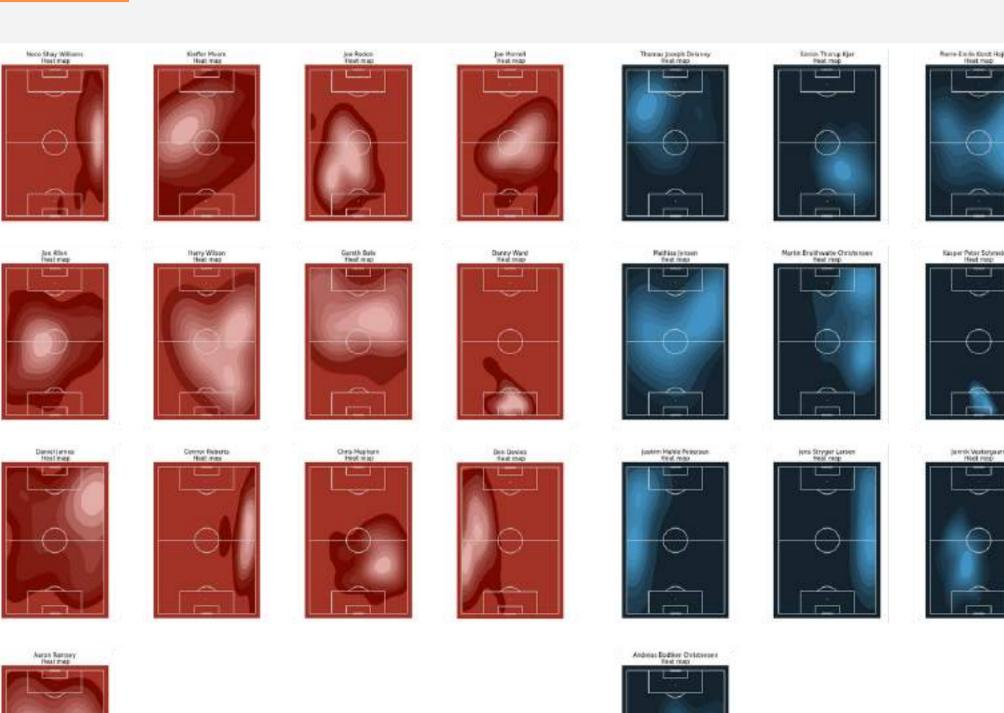


|   | Wales | Denmark |
|---|-------|---------|
| Ball possession, %                        | 49%   | 48%     |
| Goals                                     | 0     | 4       |
| xG (Expected goals)                       | 0.71  | 2.70    |
| Shots                                     | 10    | 17      |
| Shots on target                           | 1     | 8       |
| Shots on target, %                        | 10%   | 47%     |
| Yellow cards                              | 4     | 0       |
| Opponent's passes<br>per defensive action | 5     | 7       |

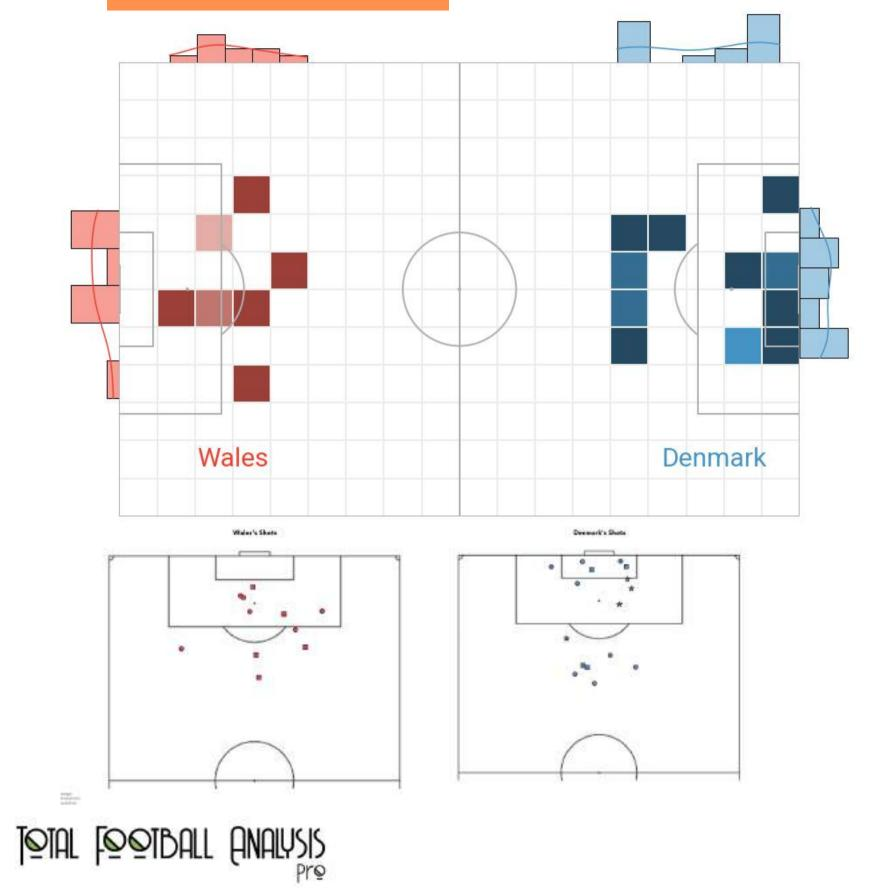
#### Denmark's Average position




#### Player heatmaps



## Shots



|                             | Wales | Denmark |
|-----------------------------|-------|---------|
| Goals                       | 0     | 4       |
| xG (Expected<br>goals)      | 0.71  | 2.70    |
| xG per goal                 | 0.00  | 0.66    |
| Shots                       | 10    | 17      |
| Shots on target             | 1     | 8       |
| Shots wide                  | 4     | 4       |
| Blocked shots               | 5     | 4       |
| Shots on<br>target, %       | 10%   | 47%     |
| Dribbles                    | 13    | 29      |
| Dribbles<br>successful      | 6     | 21      |
| Attacking<br>challenges     | 61    | 74      |
| Attacking<br>challenges won | 26    | 41      |
| Chances                     | 0     | 9       |
| Chances<br>successful       | 0     | 4       |
| Chances, % of conversion    | 0.0%  | 44.0%   |



### Stats

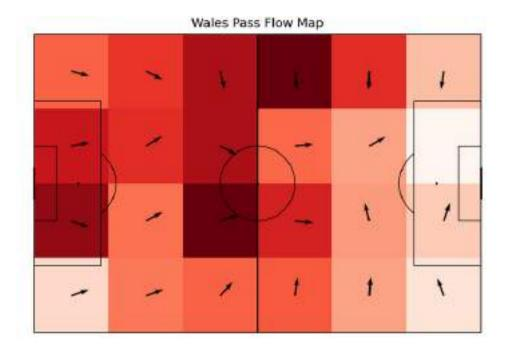
|         |                     |    | Minutes played | Goals | xG (Expected goals) | Shots | Shots on target | Shots on target, % | Assists | Expected assists | Chances Created | xG with a player on |
|---------|---------------------|----|----------------|-------|---------------------|-------|-----------------|--------------------|---------|------------------|-----------------|---------------------|
| Denmark | P. Højbjerg         | CM | 98             | 0     | 0.03                | 1     | 0               | 0%                 | 0       | 0.13             | 0               | 2.58                |
|         | M. Braithwaite      | RM | 98             | 1     | 0.89                | 3     | 1               | 33%                | 0       | 0.06             | 1               | 2.58                |
|         | Jannik Vestergaard  | CD | 98             | 0     | 0.3                 | 2     | 0               | 0%                 | 0       | 0                | 0               | 2.58                |
|         | J. Machle           | LD | 98             | 1     | 0.18                | 2     | 2               | 100%               | 0       | 0.22             | 0               | 2.58                |
|         | A. Christensen      | DM | 98             | 0     | 0                   | 0     | 0               | 0%                 | 0       | 0.02             | 0               | 2.58                |
|         | Simon Thorup Kjar   | CD | 79             | 0     | 0                   | 0     | 0               | 0%                 | 0       | 0                | 0               | 1.28                |
|         | Jens Stryger Larsen | RD | 79             | 0     | 0                   | 0     | 0               | 0%                 | 0       | 0.37             | 0               | 1.28                |
|         | Kasper Dolberg      | F  | 71             | 2     | 0.87                | 4     | 3               | 75%                | 0       | 0.06             | 2               | 1.28                |
|         | T. Delaney          | СМ | 62             | 0     | 0                   | 0     | 0               | 0%                 | o       | 0.54             | 0               | 1.23                |
|         | M. Damsgaard        | LM | 62             | 0     | 0.02                | 1     | 0               | 0%                 | 1       | 1.16             | 2               | 1.23                |
|         | Mathias Jensen      | см | 36             | 0     | 0                   | 0     | 0               | 0%                 | 1       | 0.96             | 2               | 1.35                |
|         | C. Norgaard         | DM | 36             | 0     | 0                   | 0     | 0               | 0%                 | 0       | 0                | 0               | 1.35                |
|         | A. Cornelius        | F  | 27             | 0     | 0.16                | 2     | 1               | 50%                | 1       | 0.19             | 2               | 1.3                 |
|         | N. Boilesen         | LM | 19             | 0     | 0                   | 0     | 0               | 0%                 | 0       | 0                | 0               | 1.3                 |
|         | J. Andersen         | CD | 19             | 0     | 0.2                 | 1     | 0               | 0%                 | 0       | 0                | 0               | 1.3                 |
| Vales . | Joe Rodon           | CD | 98             | 0     | 0                   | 0     | 0               | 0%                 | 0       | 0                | 0               | 0.71                |
|         | Joe Allen           | DM | 98             | 0     | 0.14                | 2     | 0               | 0%                 | 0       | 0                | 0               | 0.71                |
|         | Gareth Bale         | RM | 98             | 0     | 0.06                | 2     | 0               | 0%                 | 0       | 0.22             | 0               | 0.71                |
|         | Chris Mepham        | CD | 98             | 0     | 0.03                | 1     | 0               | 0%                 | o       | 0                | 0               | 0.71                |
|         | Ben Davies          | LD | 98             | 0     | 0                   | 0     | 0               | 0%                 | 0       | 0                | 0               | 0.71                |
|         | Aaron Ramsey        | см | 98             | 0     | 0.23                | 3     | 11              | 33%                | 0       | 0.04             | 0               | 0.71                |
|         | Kieffer Moore       | F  | 80             | 0     | 0.14                | 1     | 0               | 0%                 | 0       | 0.03             | 0               | 0.71                |
|         | Daniel James        | RM | 80             | 0     | 0.11                | 1     | 0               | 0%                 | 0       | 0.33             | 0               | 0.71                |
|         | Joe Morrell         | DM | 61             | 0     | 0                   | 0     | 0               | 0%                 | 0       | 0                | 0               | 0.57                |
|         | Neco Shay Williams  | RD | 58             | 0     | 0                   | 0     | 0               | 0%                 | 0       | 0.14             | 0               | 0.39                |
|         | Connor Roberts      | RD | 40             | 0     | 0                   | 0     | 0               | 0%                 | 0       | 0                | 0               | 0.32                |
|         | Harry Wilson        | см | 30             | 0     | 0                   | 0     | 0               | 0%                 | 0       | 0                | 0               | 0.14                |
|         | Tyler Roberts       | F  | 18             | 0     | 0                   | 0     | 0               | 0%                 | 0       | 0                | 0               | 0                   |
|         | David Brooks        | LM | 18             | 0     | 0                   | 0     | 0               | 0%                 | 0       | 0                | 0               | 0                   |



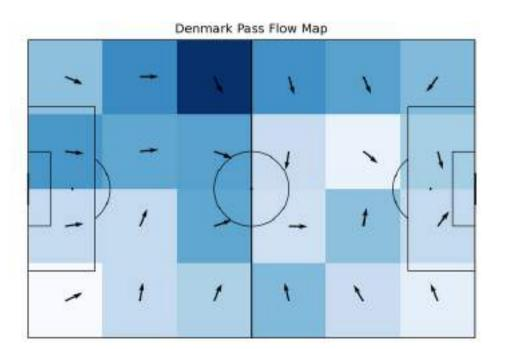




#### Pass flow






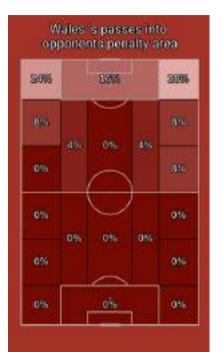


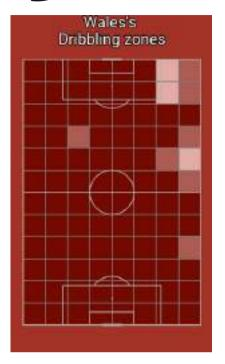


|  | Wales | Denmark    |
|--|-------|------------|
| % Of Efficiency For<br>Counterattacks              | 0%    | <b>9</b> % |
| % Of Efficiency For<br>Positional Attacks          | 15%   | 17%        |
| % Of Efficiency For Set-Piece<br>Attacks           | 40%   | 21%        |
| Efficiency for attacks through the central zone, % | 0%    | 21%        |
| Efficiency for attacks through the left flank, %   | 17%   | 18%        |
| Efficiency for attacks through the right flank, %  | 17%   | 13%        |
| Attacks - center                                   | 13    | 14         |
| Attacks - right side                               | 24    | 32         |
| Left-side attacks                                  | 24    | 17         |
| Attacks with shots - center                        | 0     | 3          |
| Attacks with shots - left side                     | 4     | 3          |
| Attacks with shots - right side                    | 4     | 4          |
| Attacks with shots - Set pieces attacks            | 2     | 3          |
| Positional attacks                                 | 52    | 52         |
| Positional attacks with shots                      | 8     | 9          |
| Building-ups                                       | 26    | 29         |
| Building-ups without pressing                      | 16    | 17         |



#### Progression














|   | Wales | Denmark |
|---|-------|---------|
| Passes                                      | 420   | 466     |
| Accurate passes                             | 354   | 399     |
| Accurate passes, %                          | 84%   | 86%     |
| Ball possession, %                          | 49%   | 48%     |
| Entrances on opponent's half                | 46    | 56      |
| Entrances on final third of opponent's half | 27    | 42      |
| Entrances to the opponent's box             | 11    | 21      |
| Crosses                                     | 15    | 15      |
| Crosses accurate                            | 7     | 4       |
| Accurate crosses, %                         | 47.0% | 27.0%   |
| Corner attacks                              | 1     | 9       |
| Dribbles                                    | 13    | 29      |
| Dribbles successful                         | 6     | 21      |
| Successful dribbles, %                      | 46.0% | 72.0%   |
| Key passes accurate                         | 0     | 7       |



#### Stats

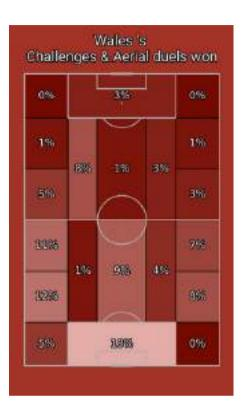
|         |                     |    | Minutes played | Passes | Accurate passes | Accurate passes, % | Key passes accurate | Crosses | Crosses accurate | Accurate crosses, % | Dribbles | Dribbles successful |
|---------|---------------------|----|----------------|--------|-----------------|--------------------|---------------------|---------|------------------|---------------------|----------|---------------------|
| Denmark | P. Hojbjerg         | CM | 98             | 59     | 54              | 91.5%              | 0                   | 2       | 0                | 0%                  | 1        | 1                   |
|         | M. Braithwaite      | RM | 98             | 32     | 26              | 81.3%              | 2                   | 2       | 0                | 0%                  | 7        | 4                   |
|         | Jannik Vestergaard  | CD | 98             | 56     | 50              | 89.3%              | 0                   | 0       | 0                | 0%                  | 1        | 1:                  |
|         | J. Mæhle            | LD | 98             | 43     | 36              | 83.7%              | 0                   | 0       | 0                | 0%                  | 7        | 4                   |
|         | A. Christensen      | DM | 98             | 26     | 20              | 76.9%              | o                   | 0       | 0                | 0%                  | o        | 0                   |
|         | Simon Thorup Kjar   | CD | 79             | 57     | 53              | 93.0%              | 0                   | 0       | 0                | 0%                  | 0        | 0                   |
|         | Jens Stryger Larsen | RD | 79             | 64     | 51              | 79.7%              | 0                   | 5       | 1                | 20%                 | 1        | 1                   |
|         | Kasper Dolberg      | F  | 71             | 15     | 12              | 80.0%              | 1                   | 0       | 0                | 0%                  | 4        | 2                   |
|         | T. Delaney          | СМ | 62             | 28     | 21              | 75.0%              | 0                   | 4       | 2                | 50%                 | 1        | 1                   |
|         | M. Damsgaard        | LM | 62             | 17     | 16              | 94.1%              | 1                   | 0       | 0                | 0%                  | 2        | 2                   |
|         | Mathias Jensen      | СМ | 36             | 21     | 18              | 85.7%              | 2                   | 2       | 1                | 50%                 | 12       | 1                   |
|         | C. Norgaard         | DM | 36             | 18     | 15              | 83.3%              | 0                   | 0       | 0                | 0%                  | 0        | 0                   |
|         | A. Cornelius        | F  | 27             | 6      | 6               | 100.0%             | 1                   | 0       | 0                | 0%                  | 4        | 4                   |
|         | N. Boilesen         | LM | 19             | 1      | 1               | 100.0%             | 0                   | 0       | 0                | 0%                  | 0        | 0                   |
|         | J. Andersen         | CD | 19             | 3      | 3               | 100.0%             | 0                   | 0       | 0                | 0%                  | 0        | 0                   |
| Wales   | Joe Rodon           | CD | 98             | 43     | 37              | 86.0%              | 0                   | 0       | 0                | 0%                  | 0        | 0                   |
|         | Joe Allen           | DM | 98             | 51     | 45              | 88.2%              | 0                   | 0       | 0                | 0%                  | 1        | 1                   |
|         | Gareth Bale         | RM | 98             | 34     | 24              | 70.6%              | 0                   | 4       | 2                | 50%                 | 4        | 3                   |
|         | Chris Mepham        | CD | 98             | 50     | 46              | 92.0%              | 0                   | 0       | 0                | 0%                  | 0        | 0                   |
|         | Ben Davies          | LD | 98             | 36     | 29              | 80.6%              | 0                   | 1       | 0                | 0%                  | 0        | 0                   |
|         | Aaron Ramsey        | СМ | 98             | 41     | 36              | 87.8%              | 0                   | 1       | 0                | 0%                  | 3        | 0                   |
|         | Kieffer Moore       | F  | 80             | 12     | 5               | 41.7%              | 0                   | 0       | 0                | 0%                  | 0        | 0                   |
|         | Daniel James        | RM | 80             | 22     | 18              | 81.8%              | 0                   | 5       | 2                | 40%                 | 1        | 0                   |
|         | Joe Morrell         | DM | 61             | 34     | 29              | 85.3%              | 0                   | 0       | 0                | 0%                  | 1        | 1:                  |
|         | Neco Shay Williams  | RD | 58             | 45     | 39              | 86.7%              | 0                   | 4       | 3                | 75%                 | 1        | 1                   |
|         | Connor Roberts      | RD | 40             | 19     | 19              | 100.0%             | 0                   | 0       | 0                | 0%                  | 0        | 0                   |
|         | Harry Wilson        | СМ | 30             | 8      | 7               | 87.5%              | 0                   | 0       | 0                | 0%                  | 1        | 0                   |
|         | Tyler Roberts       | F  | 18             | 4      | 4               | 100.0%             | 0                   | 0       | 0                | 0%                  | 0        | 0                   |
|         | David Brooks        | LM | 18             | 2      | 2               | 100.0%             | 0                   | 0       | 0                | 0%                  | 1        | 0                   |

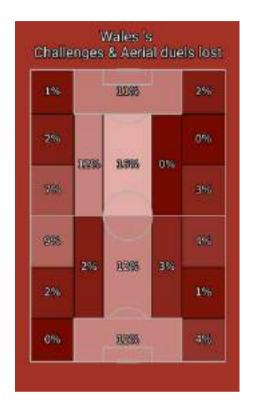


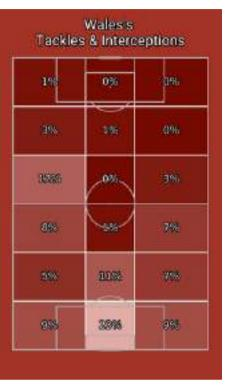




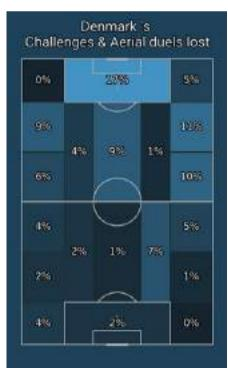
#### Defensive actions

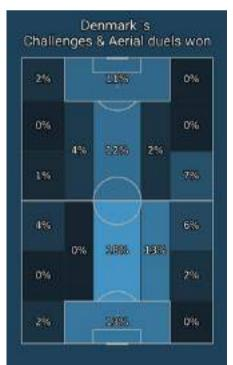













|   | Wales | Denmark |
|---|-------|---------|
| Opponent's xG                             | 2.7   | 0.71    |
| Opponent's xG per shot                    | 0.17  | 0.07    |
| Air challenges                            | 50    | 50      |
| Air challenges won                        | 23    | 27      |
| Air challenges won, %                     | 46.0% | 54.0%   |
| Challenges in defence won,<br>%           | 45.0% | 57.0%   |
| Ball recoveries in opponent's half        | 7     | 7       |
| Defensive challenges                      | 74    | 61      |
| Defensive challenges won                  | 33    | 35      |
| Pressing efficiency, %                    | 33    | 50      |
| High pressing                             | 6     | 6       |
| High pressing successful                  | 3     | 3       |
| High pressing, %                          | 50.0% | 50.0%   |
| Low pressing                              | 6     | 4       |
| Low pressing successful                   | 1     | 2       |
| Low pressing, %                           | 17.0% | 50.0%   |
| Opponent's passes per<br>defensive action | 5     | 7       |
| Blocked shots                             | 5     | 4       |





### Stats

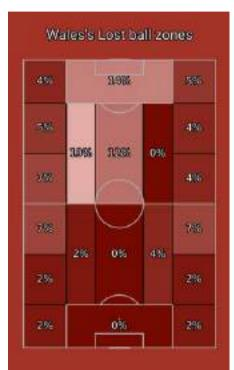
|         |                     |    | Minutes played | Air challenges | Air challenges<br>won, % | Ball recoveries | Ball recoveries in<br>opponent's half | Ball interceptions | Defensive<br>challenges | Challenges in<br>defence won, % | Tackles | Tackles won, % | Blocked shots | Yellow cards |
|---------|---------------------|----|----------------|----------------|--------------------------|-----------------|---------------------------------------|--------------------|-------------------------|---------------------------------|---------|----------------|---------------|--------------|
| Denmark | P. Højbjerg         | СМ | 98             | 3              | 33.3%                    | 3               | 1                                     | 5                  | 3                       | 0.0%                            | 0       | 0.0%           | 1             | o            |
|         | M. Braithwaite      | RM | 98             | 5              | 60.0%                    | 1               | 0                                     | 1                  | 3                       | 33.3%                           | 0       | 0.0%           | 0             | 0            |
|         | Jannik Vestergaard  | CD | 98             | 4              | 50.0%                    | 7               | 1                                     | 7                  | 15                      | 60.0%                           | 3       | 33.3%          | 1             | 0            |
|         | J. Machle           | LD | 98             | 4              | 50.0%                    | 4               | 1                                     | 3                  | 9                       | 55.6%                           | 4       | 75.0%          | 0             | 0            |
|         | A. Christensen      | DM | 98             | 7              | 57.1%                    | 4               | 0                                     | 4                  | 8                       | 62.5%                           | 1       | 100.0%         | 0             | 0            |
|         | Simon Thorup Kjar   | CD | 79             | 8              | 100.0%                   | 12              | 0                                     | 7                  | 9                       | 100.0%                          | 2       | 100.0%         | 0             | 0            |
|         | Jens Stryger Larsen | RD | 79             | 2              | 0.0%                     | 10              | 1                                     | 4                  | 3                       | 66.7%                           | 0       | 0.0%           | 0             | 0            |
|         | Kasper Dolberg      | F  | 71             | 6              | 33.3%                    | 0               | 0                                     | 1                  | 4                       | 50.0%                           | 1       | 100.0%         | 0             | 0            |
|         | T. Delaney          | см | 62             | 4              | 50.0%                    | 1               | 1                                     | 2                  | 5                       | 60.0%                           | 1       | 100.0%         | 0             | 0            |
|         | M. Damsgaard        | LM | 62             | 2              | 50.0%                    | 2               | 2                                     | 4                  | 3                       | 0.0%                            | 1       | 0.0%           | 1             | 0            |
|         | Mathias Jensen      | см | 36             | 0              | 0.0%                     | 3               | 0                                     | 0                  | 3                       | 66.7%                           | 1       | 100.0%         | 0             | 0            |
|         | C. Nergaard         | DM | 36             | 0              | 0.0%                     | 2               | 0                                     | 1                  | 3                       | 66.7%                           | 1       | 0.0%           | 0             | 0            |
|         | A. Cornelius        | F  | 27             | 3              | 33.3%                    | 0               | 0                                     | 0                  | 1                       | 0.0%                            | 1       | 0.0%           | 1             | 0            |
|         | N. Boilesen         | LM | 19             | 0              | 0.0%                     | 0               | 0                                     | 0                  | 0                       | 0.0%                            | 0       | 0.0%           | 0             | 0            |
|         | J. Andersen         | CD | 19             | 2              | 50.0%                    | 0               | 0                                     | o                  | 2                       | 50.0%                           | 0       | 0.0%           | 0             | 0            |
| Wales   | Joe Rodon           | CD | 98             | 5              | 60.0%                    | 4               | 1                                     | 8                  | 12                      | 50.0%                           | 2       | 50.0%          | 0             | 1            |
|         | Joe Allen           | DM | 98             | 7              | 42.9%                    | 4               | 2                                     | 3                  | 16                      | 18.8%                           | 11      | 18.2%          | 1             | 0            |
|         | Gareth Bale         | RM | 98             | 2              | 50.0%                    | 0               | 0                                     | 0                  | 4                       | 0.0%                            | 4       | 0.0%           | 0             | 1            |
|         | Chris Mepham        | CD | 98             | 5              | 80.0%                    | 10              | 1                                     | 6                  | 11                      | 81.8%                           | 5       | 100.0%         | 1             | 0            |
|         | Ben Davies          | LD | 98             | 3              | 66.7%                    | 2               | 0                                     | 5                  | 8                       | 62.5%                           | 4       | 75.0%          | 0             | 0            |
|         | Aaron Ramsey        | см | 98             | 3              | 33.3%                    | 3               | 1                                     | 2                  | 3                       | 66.7%                           | 2       | 100.0%         | 2             | 0            |
|         | Kieffer Moore       | F  | 80             | 16             | 43.8%                    | 1               | 0                                     | 1                  | 5                       | 40.0%                           | 0       | 0.0%           | 0             | 1            |
|         | Daniel James        | RM | 80             | 3              | 0.0%                     | 5               | 1                                     | 2                  | 2                       | 100.0%                          | 1       | 100.0%         | 1             | 0            |
|         | Joe Morrell         | DM | 61             | 2              | 0.0%                     | 6               | 0                                     | 4                  | 6                       | 33.3%                           | 4       | 25.0%          | 0             | 0            |
|         | Neco Shay Williams  | RD | 58             | 0              | 0.0%                     | 2               | 0                                     | 2                  | 1                       | 0.0%                            | 1       | 0.0%           | 0             | 0            |
|         | Connor Roberts      | RD | 40             | 1              | 100.0%                   | 2               | 1                                     | 3                  | 1                       | 100.0%                          | 0       | 0.0%           | 0             | 0            |
|         | Harry Wilson        | см | 30             | 1              | 0.0%                     | 0               | 0                                     | 2                  | 2                       | 0.0%                            | 1       | 0.0%           | 0             | 0            |
|         | Tyler Roberts       | F  | 18             | 0              | 0.0%                     | 0               | 0                                     | 0                  | 1                       | 0.0%                            | 1       | 0.0%           | 0             | 0            |
|         | David Brooks        | LM | 18             | 1              | 0.0%                     | 0               | 0                                     | 0                  | 1                       | 0.0%                            | 0       | 0.0%           | 0             | 1            |

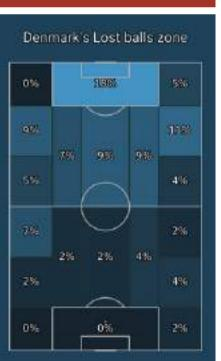


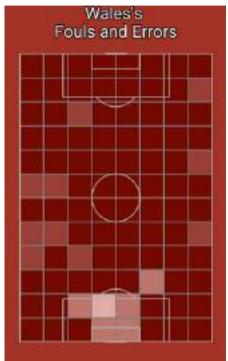




#### Fouls & Errors









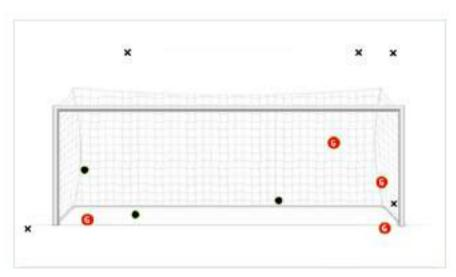
| Denmark | P. Hojbjerg         | CM | 98 | 0  | 5  | 3  | 0 |
|---------|---------------------|----|----|----|----|----|---|
|         | M. Braithwaite      | RM | 98 | 1  | 9  | 1  | 0 |
|         | Jannik Vestergaard  | CD | 98 | 2  | 6  | 0  | 0 |
|         | J. Mæhle            | LD | 98 | 1  | 9  | 2  | 0 |
|         | A. Christensen      | DM | 98 | 31 | 1  | 31 | 0 |
|         | Simon Thorup Kjar   | CD | 79 | 0  | 1  | 0  | 0 |
|         | Jens Stryger Larsen | RD | 79 | 0  | 7  | 2  | 0 |
|         | Kasper Dolberg      | F  | 71 | 2  | 9  | 1  | 0 |
|         | T. Delaney          | см | 62 | 1  | 2  | 1  | 0 |
|         | M. Demsgaard        | LM | 62 | ٥  | 3  | 1  | 1 |
|         | Mathias Jensen      | см | 36 | 0  | 1  | 0  | 0 |
|         | C. Nergaard         | DM | 36 | 0  | 1  | 0  | 0 |
|         | A. Cornelius        | F  | 27 | 0  | 1  | 1  | 0 |
|         | N. Boilesen         | LM | 19 | 0  | 0  | 0  | 0 |
|         | J. Andersen         | CD | 19 | ۰  | 0  | ٥  | 0 |
| Wales   | Joe Rodon           | CD | 98 | -1 | 1  | 0  | 0 |
|         | Joe Allen           | DM | 98 | 1  | 5  | 3  | 0 |
|         | Gareth Bale         | RM | 98 | 2  | 6  | 31 | 0 |
|         | Chris Mepham        | CD | 98 | 1  | 2  | 2  | 0 |
|         | Ben Davies          | LD | 98 | 1  | 5  | 1  | 0 |
|         | Aaron Ramsey        | см | 98 | 1  | 10 | 1  | 0 |
|         | Kieffer Moore       | F  | 80 | 1  | 9  | 2  | 0 |
|         | Daniel James        | RM | 80 | ٥  | 7  | 2  | 0 |
|         | Joe Morrell         | DM | 61 | 0  | а  | 1  | 0 |
|         | Neco Shay Williams  | RD | 58 | 0  | 3  | 1  | 0 |
|         | Connor Roberts      | RD | 40 | 1  | 0  | 0  | 0 |
|         | Harry Wilson        | см | 30 | 1  | 2  | 0  | 0 |
|         | Tyler Roberts       | F  | 18 | 0  | 0  | 0  | 0 |
|         | David Brooks        | LM | 18 | 81 | 1  | 0  | 0 |

|                        | vvales | Denmark |
|------------------------|--------|---------|
| Fouls                  | 11     | 8       |
| Lost balls             | 57     | 56      |
| Lost balls in own half | 15     | 13      |
| Offsides               | 0      | 1       |
| Yellow cards           | 4      | 0       |
|                        |        |         |



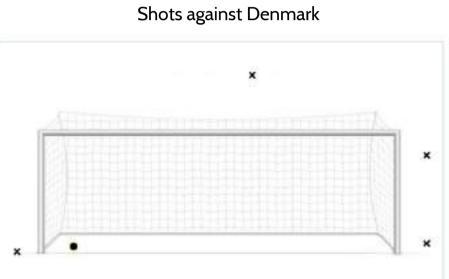
#### Goalkeepers

Shots against Wales



| AT I STORY |           | A HILLIAND |  |
|------------|-----------|------------|--|
| 0%<br>0-1  | 0%<br>0-0 | 33%<br>1-3 |  |
| 25%        | 0%        | 67%        |  |
| 4 - 4      | 4 4       |            |  |

|                             | Danny Ward | K.<br>Schmeichel |
|-----------------------------|------------|------------------|
| Goals conceded              | 4          | 0                |
| Opponent's shots            | 15         | 10               |
| Opponents' shots on target  | 6          | 1                |
| Shots saved, %              | 33.3%      | 100.0%           |
| Stopped shots, %            | 0.0%       | 100.0%           |
| Close range shots           | 8          | 5                |
| Close range shots on target | 3          | 0                |
| %Of Close range shots saved | 66.7%      |                  |
| Mid range shots             | 4          | 1                |
| Mid range shots on target   | 2          | 0                |
| Mid range shots saved, %    | 0.0%       | 0.0%             |
| Long range shots            | 3          | 4                |
| Long range shots on target  | 1          | 1                |
| % Of Long Range Shots Saved | 0%         | 100%             |













# Subscribe & & follow

totalfootballanalysis.com

@totalanalysis







