

UEFA Euro 2020 - Sun 13 Jun

Group stage - Group C - Matchday 1 of 3



Georginio Wijnaldum 52' Wout Weghorst 58' Denzel Dumfries 85'





Andriy Yarmolenko 75' Roman Yaremchuk 79'









Netherlands 3 - 2 Ukraine



How they lined up

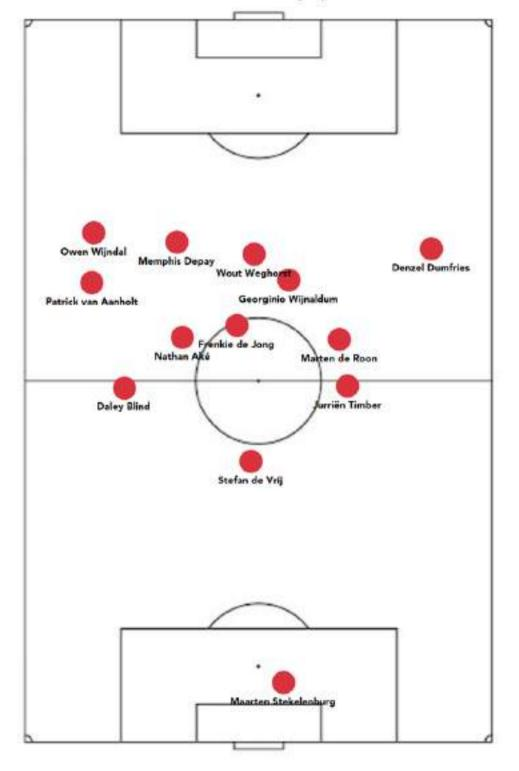




1 OVD M Obeliefs I does		4 000 0 0 1 1 1 100		
1 GKP M. Stekelenburg ('82)	0.01	1 GKP G. Bushchan ('94)		
25 DEF J. Timber ('01)	▼ 88'	21 MID O. Karavaev ('92)		
6 DEF S. de Vrij ('92)		13 DEF I. Zabarnyi ('02)		计量温度
17 DEF D. Blind ('90)	∨ 64'	22 DEF M. Matviyenko ('96)		
22 DEF D. Dumfries ('96)	⊕ 85'	16 DEF V. Mykolenko ('99)	UICRAINE	
15 MID M. de Roon ('91)		5 MID S. Sydorchuk ('91)	90' + 3'	
21 MID F. de Jong ('97)		7 ATT A. Yarmolenko ('89)	⊕ 75'	
12 DEF P. van Aanholt ('90)	∨ 64'	8 MID R. Malinovskiy ('93)		
8 MID G. Wijnaldum ('90)	⊙ 52'	17 DEF O. Zinchenko ('96)		
10 ATT M. Depay ('94)	∨ 90'+1'	20 MID O. Zubkov ('96)	∨ 13'	
19 ATT W. Weghorst ('92)	◆ 58′, ◆ 88′	9 ATT R. Yaremchuk ('95)	⊙ 79'	
ETHERLANDS: BENCH		UKRAINE: BENCH		
2 DEF J. Veltman ('92)	^ 88'	10 MID M. Shaparenko ('98)	^ 64'	
4 DEF N. Aké ('95)	△ 64'	11 MID Marlos ('88)	^ 13', 64'	
5 DEF O. Wijndal ('99)	∧ 64'	12 GKP A. Pyatov ('84)		
18 ATT D. Malen ('99)	△ 90'+1'	23 GKP A. Trubin ('01)		
9 ATT L. de Jong ('90)	∼ 88'	2 DEF E. Sobol ('95)		
13 GKP T. Krul ('88)		24 DEF O. Tymchyk ('97)		
23 GKP M. Bizot ('91)		25 DEF D. Popov ('99)	6 7 5	
14 MID D. Klaassen ('93)		4 DEF S. Kryvtsov ('91)		
16 MID R. Gravenberch ('02)		14 MID E. Makarenko ('91)		
24 MID T. Koopmeiners ('98)		6 MID T. Stepanenko ('89)		1 3
26 ATT C. Gakpo ('99)		19 ATT A. Besedin ('96)		
7 ATT S. Berghuis ('91)		26 ATT A. Dovbyk ('97)		

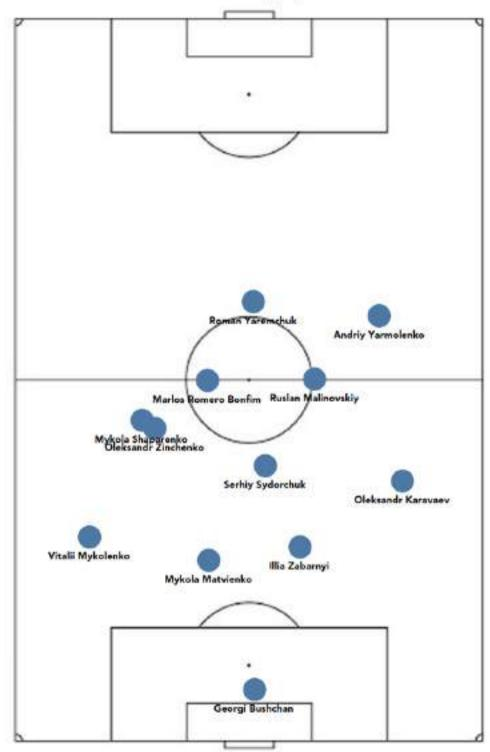
Average positions

Netherlands's Average position



	Netherlands	Ukraine
Ball possession, %	64%	36%
Goals	3	2
xG (Expected goals)	1.66	0.54
Shots	15	6
Shots on target	7	5
Shots on target, %	47%	83%
Yellow cards	0	11
Opponent's passes per defensive action	12	9

Ukraine's Average position



Player heatmaps





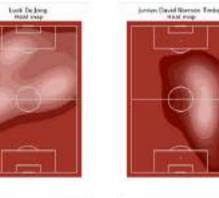






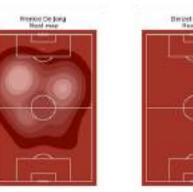








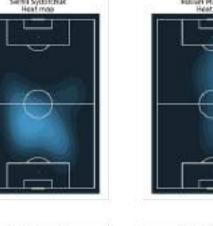






















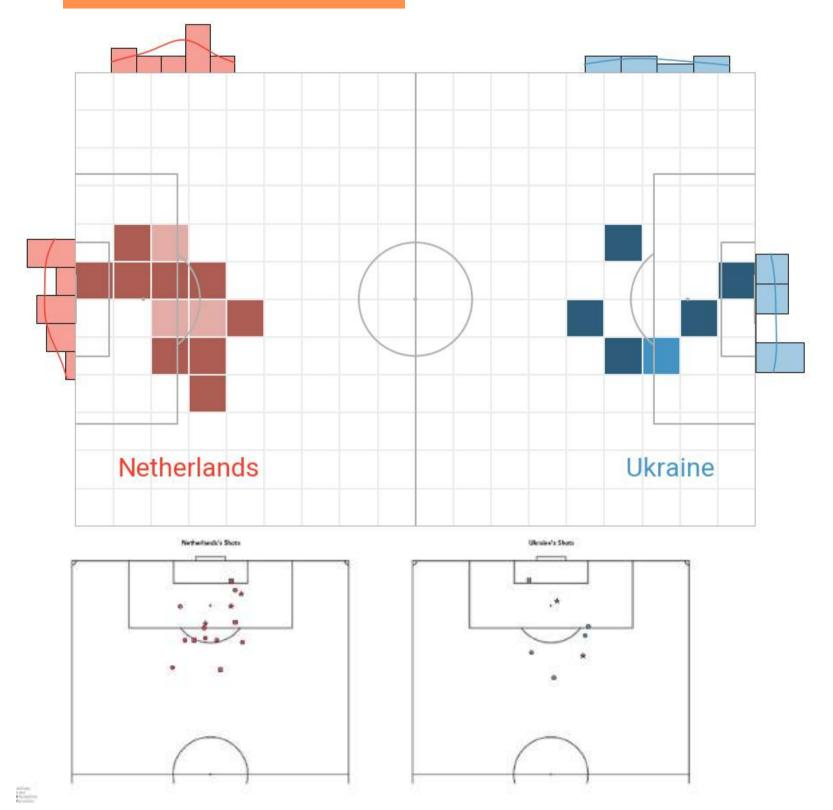








Shots



	Netherlands	Ukraine
Goals	3	2
xG (Expected goals)	1.66	0.54
xG per goal	0.55	0.27
Shots	15	6
Shots on target	7	5
Shots wide	3	1
Blocked shots	5	1
Shots on target, %	47%	83%
Dribbles	37	22
Dribbl <mark>e</mark> s successful	19	12
Attacking challenges	84	58
Attacking challenges won	42	25
Chances	6	2
Chances successful	3	2
Chances, % of conversion	50.0%	100.0%





Stats

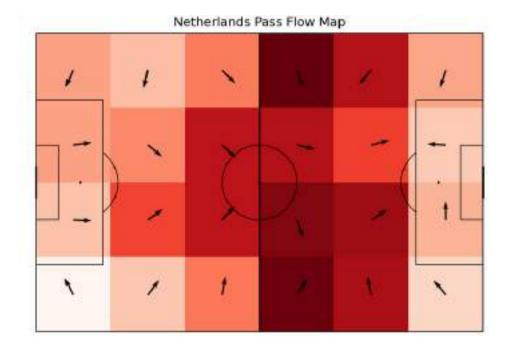
			Minutes played	Goals	xG (Expected goals)	Shots	Shots on target	Shots on target, %	Assists	Expected assists	Chances Created	xG with a player o
Netherlands	Stefan de Vrij	CD	96	0	0	0	0	0%	0	0	0	1.66
	Marten Elco de Roon	DM	96	0	0	0	0	0%	0	0.09	0	1.66
	Georginio Wijna <mark>ld</mark> um	СМ	96	1	0.42	4	2	50%	0	0.44	2	1.66
	Frenkie De Jong	DM	96	0	0	0	0	0%	0	0.51	0	1.66
	Denzel Dumfries	RM	96	1	0.48	3	2	67%	0	0.11	0	1.66
	Memphis Depay	F	91	0	0.3	3	1	33%	0	0.47	2	1.66
	Wout Weghorst	F	89	1	0.35	2	2	100%	0	0.4	1	1.66
	J. Maduro	CD	89	0	0	0	0	0%	0	0	0	1.66
	P. van Aanholt	LM	64	0	0.09	2	0	0%	0	0.13	0	1.58
	Daley Blind	CD	64	0	0	0	0	0%	0	0.12	0	1.58
	Owen Wijndal	LM	31	o	0	0	o	0%	0	0.06	0	0.08
	Nathan Ake	CD	31	0	0.02	1	0	0%	1	0.06	1	0.08
	Luuk De Jong	F	7	0	0	0	o	0%	0	0	0	0
	Joel Ivo Veltman	CD	7	0	0	0	0	0%	0	0	0	0
	Donyell Malen	F	4	0	0	0	o	0%	0	0	0	0
raine	Vitalii Mykolenko	LD	96	0	0	0	0	0%	0	0	0	0.54
	Serhii Sydorchuk	DM	96	0	0	0	0	0%	0	0	0	0.54
	Ruslan Malinovskyi	СМ	96	0	0.02	1	0	0%	- 11	0.38	1	0.54
	Roman Yaremchuk	F	96	10	0.22	3	2	67%	-1	0.1	1	0.54
	Olexandr Zinchenko	СМ	96	0	0	0	0	0%	0	0.04	0	0.54
	Nikolay Matvienko	CD	96	0	0	0	0	0%	0	0	0	0.54
	Illia Zabarnyi	CD	96	0	0	0	0	0%	0	0	0	0.54
	Andrii Yarmolenko	RM	96	1:	0.3	3	2	67%	0	0.05	0	0.54
	Aleksandr Karavaev	RD	96	0	0	0	0	0%	0	0.05	0	0.54
	Marlos	LM	52	0	0	0	0	0%	0	0	0	0.12
	Mykola Shaparenko	DM	31	0	0	0	0	0%	0	0.04	0	0.22
	Oleksandr Zubkov	LM	13	0	0	0	0	0%	0	0	0	0.2

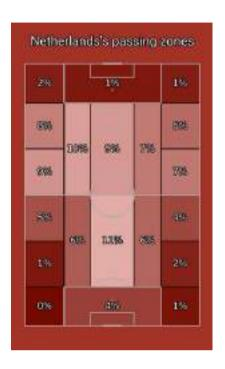


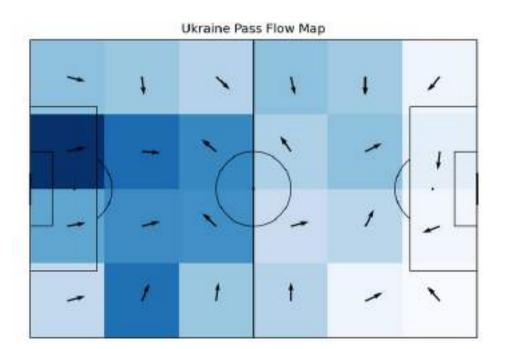


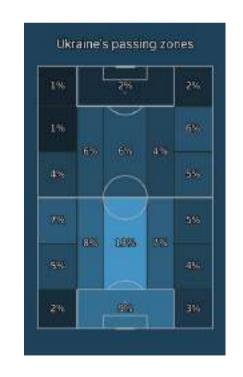


Pass flow






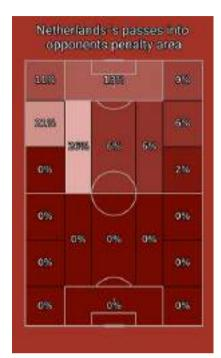


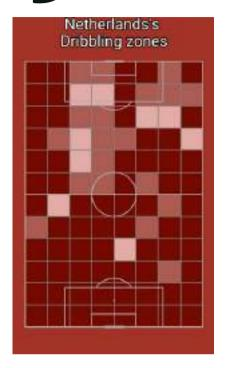


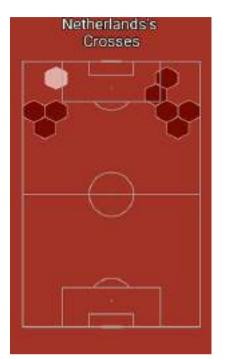
	Netherlands	Ukraine
% Of Efficiency For Counterattacks	10%	20%
% Of Efficiency For Positional Attacks	13%	9 %
% Of Efficiency For Set-Piece Attacks	40%	100%
Efficiency for attacks through the central zone, %	14%	18%
Efficiency for attacks through the left flank, %	13%	8%
Efficiency for attacks through the right flank, %	9 %	8%
Attacks - center	28	11
Attacks - right side	32	24
Left-side attacks	30	13
Attacks with shots - center	4	2
Attacks with shots - left side	4	1
Attacks with shots - right side	3	2
Attacks with shots - Set pieces attacks	2	2
Positional attacks	80	43
Positional attacks with shots	10	4
Building-ups	39	38
Building-ups without pressing	24	11



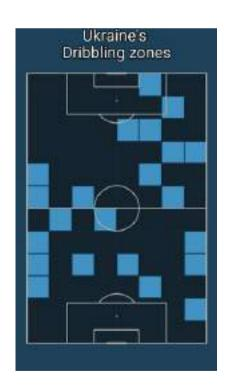
Progression

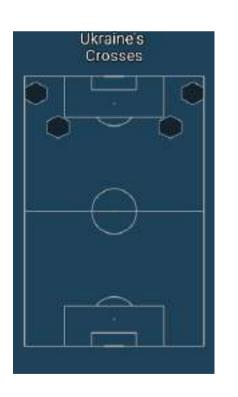












	Netherlands	Ukraine
Passes	688	426
Accurate passes	627	372
Accurate passes, %	91%	87%
Ball possession, %	64%	36%
Entrances on opponent's half	69	33
Entrances on final third of opponent's half	56	22
Entrances to the opponent's box	18	10
Crosses	10	4
Crosses accurate	1	1
Accurate crosses, %	10.0%	25.0%
Corner attacks	5	1
Dribbles	37	22
Dribbles successful	19	12
Successful dribbles, %	51.0%	55.0%
Key passes accurate	2	1



Stats

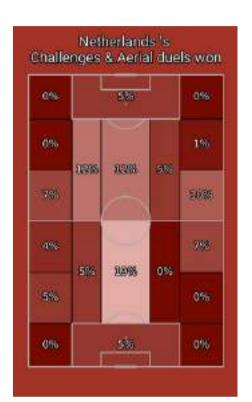
			Minutes played	Passes	Accurate passes	Accurate passes, %	Key passes accurate	Crosses	Crosses accurate	Accurate crosses, %	Dribbles	Dribbles successful
Netherlands	Stefan de Vrij	CD	96	74	71	95.9%	0	0	0	0%	1	1
	Marten Elco de Roon	DM	96	81	73	90.1%	0	1	0	0%	0	0
	Georginio Wijnaldum	CM	96	47	46	97.9%	1	0	0	0%	5	3
	Frenkie De Jong	DM	96	96	91	94.8%	0	0	0	0%	10	9
	Denzel Dumfries	RM	96	52	41	78.8%	0	4	0	0%	5	1
	Memphis Depay	F	91	57	46	80.7%	1	1	0	0%	11	4
	Wout Weghorst	F	89	16	14	87.5%	0	0	0	0%	2	0
	J. Maduro	CD	89	79	77	97.5%	0	0	0	0%	2	1
	P. van Aanholt	LM	64	33	28	84.8%	0	1	0	0%	0	0
	Daley Blind	CD	64	75	72	96.0%	0	0	0	0%	0	0
	Owen Wijndal	LM	31	16	13	81.3%	0	2	0	0%	1	0
	Nathan Ake	CD	31	19	19	100.0%	0	1	1	100%	0	0
	Luuk De Jong	F	7	7	4	57.1%	0	0	0	0%	0	0
	Joël Ivo Veltman	CD	7	7	6	85.7%	0	0	0	0%	0	0
	Donyell Malen	F	4	2	2	100.0%	0	0	0	0%	0	0
Ukraine	Vitalii Mykolenko	LD	96	42	34	81.0%	0	1	0	0%	2	0
	Serhii Sydorchuk	DM	96	34	32	94.1%	0	0	0	0%	0	0
	Ruslan Malinovskyl	СМ	96	33	28	84.8%	1	0	0	0%	4	2
	Roman Yaremchuk	F	96	38	31	81.6%	0	0	0	0%	1	0
	Olexandr Zinchenko	СМ	96	53	44	83.0%	0	1	0	0%	2	1
	Nikolay Matvienko	CD	96	26	25	96.2%	0	0	0	0%	0	0
	Illia Zabarnyi	CD	96	43	38	88.4%	0	0	0	0%	3	3
	Andrii Yarmolenko	RM	96	33	29	87.9%	0	2	1	50%	5	2
	Aleksandr Karavaev	RD	96	54	48	88.9%	0	0	0	0%	2	2
	Marlos	LM	52	21	19	90.5%	0	0	0	0%	1	0
	Mykola Shaparenko	DM	31	19	18	94.7%	0	0	0	0%	1	1
	Oleksandr Zubkov	LM	13	4	4	100.0%	0	0	0	0%	1	1

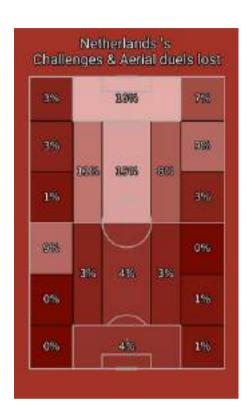


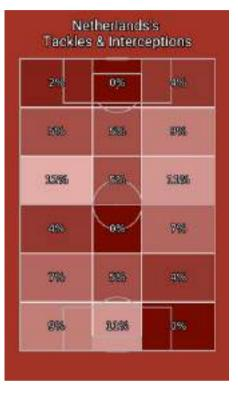


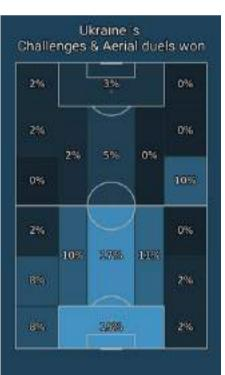


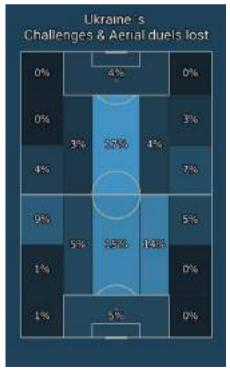
Defensive actions

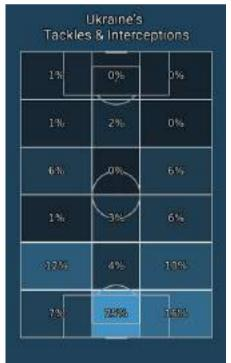













	Netherlands	Ukraine
Opponent's xG	0.54	1.66
Opponent's xG per shot	0.08	0.11
Air challenges	25	25
Air challenges won	17	8
Air challenges won, %	68.0%	32.0%
Challenges in defence won, %	57.0%	50.0%
Ball recoveries in opponent's half	21	2
Defensive challenges	58	84
Defensive challenges won	33	42
Pressing efficiency, %	63	20
High pressing	14	10
High pressing successful	8	3
High pressing, %	57.0%	30.0%
Low pressing	13	5
Low pressing successful	9	0
Low pressing, %	69.0%	0.0%
Opponent's passes per defensive action	12	9
Blocked shots	5	1





Stats

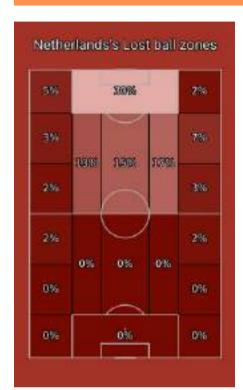
			Minutes played	Air challenges	Air challenges won, %	Ball recoveries	Ball recoveries in opponent's half	Ball interceptions	Defensive challenges	Challenges in defence won, %	Tackles	Tackles won, %	Blocked shots	Yellow cards
Netherlands	Stefan de Vrij	CD	96	3	66.7%	12	4	5	9	88.9%	3	100.0%	0	0
	Marten Elco de Roon	n DM	96	3	0.0%	3	2	2	7	28.6%	3	66.7%	0	0
	Georginio Wijnaldum	л СМ	96	2	50.0%	4	3	3	4	50.0%	2	100.0%	1	0
7	Frenkie De Jong	DM	96	3	100.0%	6	2	3	7	57.1%	4	25.0%	0	0
	Denzel Dumfries	RM	96	3	100.0%	1	1	2	4	25.0%	3	33.3%	0	0
7	Memphis Depay	F	91	1	100.0%	3	2	1	2	0.0%	1	0.0%	2	0
	Wout Weghorst	F	89	2	0.0%	0	0	0	3	66.7%	3	66.7%	0	0
	J. Maduro	CD	89	1	100.0%	12	6	6	7	71.4%	2	100.0%	0	0
	P. van Aanholt	LM	64	1	100.0%	1	1	1	3	66.7%	2	50.0%	1	0
	Daley Blind	CD	64	2	50.0%	2	0	2	9	44.4%	4	25.0%	0	0
	Owen Wijndal	LM	31	0	0.0%	1	1	0	0	0.0%	0	0.0%	0	0
	Nathan Ake	CD	31	0	0.0%	2	0	1	2	100.0%	0	0.0%	1	0
	Luuk De Jong	F	7	4	100.0%	0	0	0	0	0.0%	0	0.0%	0	o
	Joel Ivo Veltman	CD	7	0	0.0%	1	0	2	0	0.0%	0	0.0%	0	0
	Donyell Malen	F	4	0	0.0%	0	0	0	1	100.0%	1	100.0%	0	0
Ukraine	Vitalii Mykolenko	LD	96	11	0.0%	7	0	2	9	88.9%	6	100.0%	0	0
	Serhii Sydorchuk	DM	96	0	0.0%	5	0	810	11	54.5%	7	71.4%	0	1
	Ruslan Malinovskyi	СМ	96	4	25.0%	3	0	4	17	23.5%	10	30.0%	1	0
	Roman Yaremchuk	F	96	5	40.0%	1	0	1	5	40.0%	3	66.7%	1	0
	Olexandr Zinchenko	CM	96	2	0.0%	2	0	.1	6	50.0%	4	75.0%	0	0
	Nikolay Matvienko	CD	96	3	33.3%	4	0	9	6	50.0%	0	0.0%	0	0
	Illia Zabarnyi	CD	96	2	50.0%	10	0	11	14	57.1%	4	25.0%	0	0
	Andrii Yarmolenko	RM	96	5	40,0%	2	1	0	5	20.0%	4	25.0%	0	0
	Aleksandr Karavaev	RD	96	1	0.0%	10	0	9	4	75.0%	2	100.0%	0	0
	Marlos	LM	52	1	0.0%	1	0	2	3	66.7%	2	100.0%	0	0
	Mykola Shaparenko	DM	31	1	100.0%	1	1	2	3	33.3%	2	0.0%	0	0
*	Oleksandr Zubkov	LM	13	0	0.0%	0	0	0	0	0.0%	0	0.0%	0	0



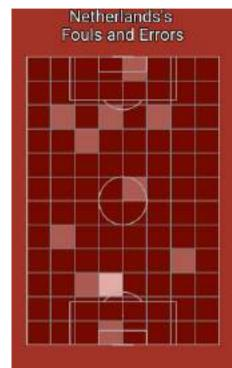




Fouls & Errors










			played	Fouls	Lost balls	own half	Offside
Netherlands	Stefan de Vrij	CD	96	1	2	0	0
	Marten Elso de Roon	DM	96	0	2	0	0
	Georginio Wijnaldum	см	96	21	7	0	0
	Frenkie De Jong	DM	96	0	2	0	0
	Denzel Dumfries	RM	96	0	11	0	0
	Memphis Depay	F	91	0	17	1	1
	Wout Weghorst	F	89	4	5	0	0
	J. Maduro	CD	89	0	2	0	0
	P. van Aanholt	LM	64	0	3	0	0
	Daley Blind	CD	64	1	1	0	0
	Owen Wijndal	LM	31	1	3	0	0
	Nathan Ake	CD	31	0	0	0	0
	Luuk De Jong	F	7	0	3	0	0
	Joel Ivo Veltman	CD	7	0	1	1	0
	Donyell Malen	F	4	0	0	0	0
Jkraine	Vitalii Mykolenko	LD	96	0	7	4	0
	Serhii Sydorchuk	DM	96	3	2	2	0
	Ruslan Malinovskyi	CM	96	2	9	3	0
	Roman Yaremchuk	F	96	1	11	2	1
	Olexandr Zinchenko	см	96	া	6	2	0
	Nikolay Matvienko	CD	96	1	1	1	0
	Illia Zabarnyi	CD	96	0	2	2	0
	Andrii Yarmolenko	RM	96	0		3	0
	Aleksandr Karavaev	RD	96	0	5	1	0
	Maries	LM	52	0	5	4	0
	Mykola Shaparenko	DM	31	0	1	0	0
	Oleksandr Zubkov	LM	13	0	0	0	0

	Netherlands	Ukraine
Fouls	8	8
Lost balls	60	60
Lost balls in own half	2	28
Offsides	1	1
Yellow cards	0	1

Goalkeepers

Shots against Netherlands

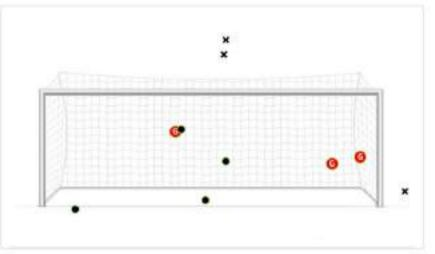


_					
7	r	'n	۸.	я	s

1411347115		
50%	0%	0%
1-2	0+1	0-0
0%	0%	100%
0-0	0-1	1-1

	Maarten Stekelenburg	Heorhii Bushchan
Goals conceded	2	3
Opponent's shots	7	13
Opponents' shots on target	4	5
Shots saved, %	50.0%	57.1%
Stopped shots, %	0.0%	0.0%
Close range shots	4	6
Close range shots on target	1	1
%Of Close range shots saved	0.0%	0.0%
Mid range shots	1	6
Mid range shots on target	1	4
Mid range shots saved, %	100.0%	100.0%
Long range shots	2	1
Long range shots on target	2	0
% Of Long Range Shots Saved	100%	0%






ZONES

0%	25%	0%
0%	1-4	0-0
0%	0%	67%
0-1	0 - 2	2-3







Subscribe & & follow

totalfootballanalysis.com

@totalanalysis







