POLAND

VS

SLOVAKIA



UEFA Euro 2020 - Mon 14 Jun

Group stage - Group E - Matchday 1 of 3







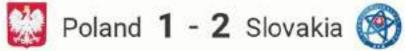
European Championship 2020 Europe • 14 Giu 2021 • Referee: O. Haţegan



How they lined up

3-5-2 13 M. Rybus 5 J. Bednarek 9 8 R. Lew andowski 15 10) I. Szczesny G. Krychowiak K. Glik 20 14 M. Klich P. Zieliński 18 B. Bereszyński 21 K. Jóźwiak

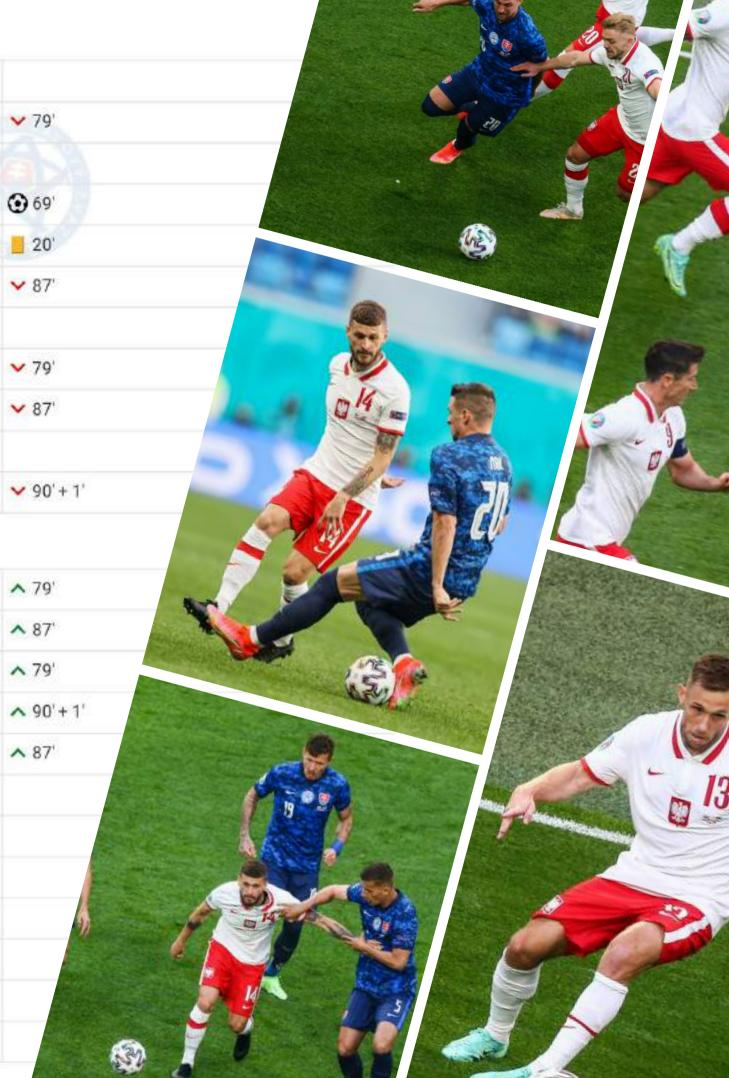
Total Football Analysis Pro





SLOVAKIA: STARTING . Coach: S. Tarkovic

1 GKP	W. Szczęsny ('90)	③ 18'	1 GKP M. Dúbravka ('89)	
18 DEF	B. Bereszyński ('92)		2 DEF P. Pekarík ('86)	1
15 DEF	K. Glik ('88)		5 DEF L. Šatka ('95)	
5 DEF	J. Bednarek ('96)		14 DEF M. Škriniar ('95)	C
21 ATT	K. Jóźwiak ('98)		15 DEF T. Hubočan ('85)	
14 MID	M. Klich ('90)	✓ 85'	18 ATT L. Haraslín ('96)	1
10 MID	G. Krychowiak ('90)	<mark> </mark> 22', 📕 62'	19 MID J. Kucka ('87)	
8 MID	K. Linetty ('95)	④ 46', ∨ 74'	25 MID J. Hromada ('96)	1
13 MID	M. Rybus ('89)	✓ 74'	20 MID R. Mak ('91)	0
20 MID	P. Zieliński ('94)	✓ 85'	17 MID M. Hamšík ('87)	
9 ATT	R. Lewandowski (*88)		8 MID O. Duda ('94)	
POLAND: B	ENCH		SLOVAKIA: BENCH	
26 DEF	T. Puchacz ('99)	∧ 74'	24 DEF M. Koscelnik ('95)	
16 MID	J. Moder ('99)	∧ 85'	10 MID T. Suslov ('02)	
19 MID	P. Frankowski ('95)	∧ 74'	13 MID P. Hrošovský ('92)	
11 ATT	K. Świderski ('97)	∧ 85′	6 MID J. Greguš ('91)	
12 GKP	Ł. Skorupski ('91)		21 ATT M. Ďuriš ('88)	1
22 GKP	Ł. Fabiański ('85)		12 GKP D. Kuciak ('85)	
25 DEF	M. Helik ('95)		23 GKP M. Rodák ('96)	
3 DEF	P. Dawidowicz ('95)		16 DEF D. Hancko ('97)	
4 DEF	T. Kędziora ('94)		3 DEF D. Vavro ('96)	
17 MID	P. Płacheta ('98)		11 MID L. Bénes ('97)	
6 MID	K. Kozłowski ('03)		22 MID S. Lobotka ('94)	
24 ATT	J. Świerczok ('92)		7 MID V. Weiss ('89)	

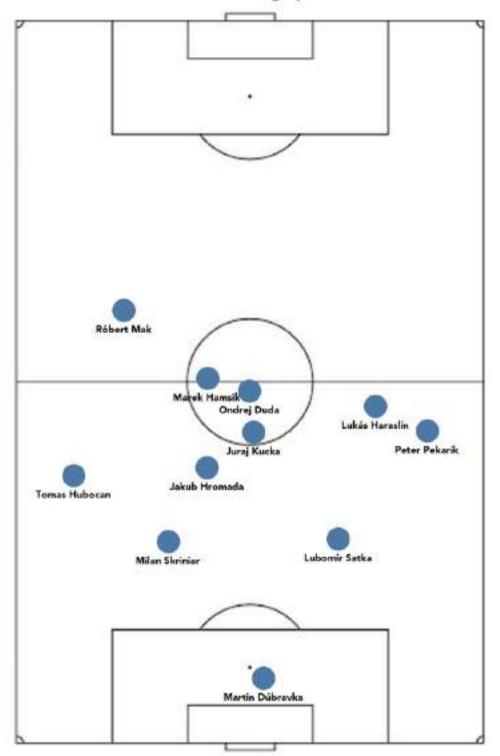


Average positions

Poland's Average position



	Poland	Slovakia
Ball possession, %	59%	39%
Goals	1	2
x <mark>G (Expected goals)</mark>	2.10	0.57
Shots	17	11
Shots on target	3	3
Shots on target, %	18%	27%
Yellow cards	1	1
Opponent's passes per defensive action	15	5




Slovakia's Average position

Player heatmaps











*Only players with more than 5 passes






Jokob Houman











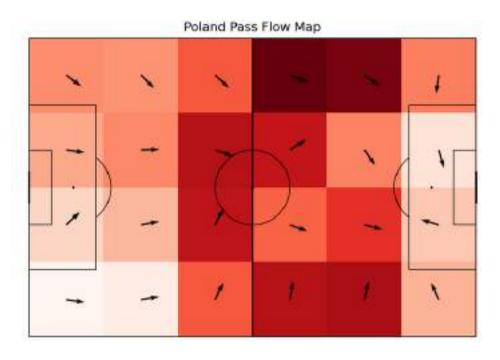
			Minutes played	Goals	xG (Expected goals)	Shots	Shots on target	Shots on target, %	Assists	Expected assists	Chances Created	xG with a player or	
oland	Robert Lewandowski	F	97	0	0.63	5	0	0%	0	0.06	o	2.05	
	Kamil Jozwiak	RM	97	0	0	0	0	0%	0	0.51	٥	2.05	
	Kamil Glik	CD	97	0	0.21	1	0	0%	0	0	0	2.05	
	Jan Bednarek	CD	97	0	0.23	1	0	0%	0	0.32	0	2.05	
	Bartosz Bereszynski	CD	97	0	o	0	0	0%	0	0.23	o	2.05	
	Piotr Zielinski	см	87	0	0.09	3	0	0%	0	0.8	1	1.44	
	Mateusz Klich	СМ	87	0	0	0	0	0%	0	0.61	1	1.44	
	Maciej Rybus	LM	75	0	0.15	1	0	0%	1	0.46	1	1.39	
	Karol Linetty	см	75	1	0.67	3	2	67%	0	0.02	o	1.39	
	Grzegorz Krychowiak	DM	64	0	0.02	1	0	0%	0	0	0	1.37	
	Tymoteusz Puchacz	LD	21	0	0.05	1	0	0%	0	0	0	0.66	
	P. Frankowski	LM	21	0	0	0	0	0%	0	0.23	0	0.66	
	Karol Swiderski	DM	9	o	0.06	1	1	100%	0	0	0	0.61	
	Jakub Piotr Moder	DM	9	0	0	0	0	0%	0	0.32	0	0.61	
vakia	Tomas Hubocan	LD	97	0	0	o	0	0%	0	0.02	0	0.57	
	Milan Skriniar	CD	97	1	0.18	1	1	100%	0	0	0	0.57	
	Marek Hamsik	см	97	o	0.08	з	0	0%	1	0.18	1	0.57	
	Lubomir Satka	CD	97	0	0	0	0	0%	0	0	0	0.57	
	Juraj Kucka	DM	97	0	0.12	z	1	50%	0	0.05	0	0.57	
		F	93	0	0.04	1	0	0%	0	0.04	٥	0.57	
	Robert Mak	LM	89	o	0.05	1	o	0%	0	0.18	1	0.57	
	Lukas Haraslin	RM	89	0	0.09	2	0	0%	0	0	0	0.57	
	Peter Pekarik	RD	81	o	0.01	1	0	0%	o	0.13	0	0.57	
	Jakub Hromada	DM	81	0	0	0	0	0%	0	0	0	0.57	
	Patrik Hrosovsky	DM	15	0	0	0	0	0%	0	0	0	0	
	Martin Koscelnik	RD	15	0	0	0	0	0%	0	0	0	0	
	Tomas Suslov	LM	8	٥	0	0	0	0%	0	0	0	0	
		F	8	0	0	0	0	0%	0	0	0	0	
	Jan Gregus	RM	3	0	0	0	0	0%	0	0	0	0	





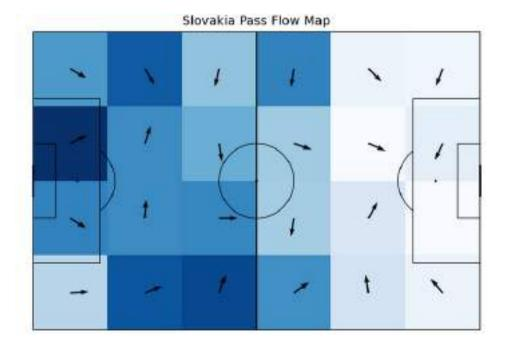


Pass flow



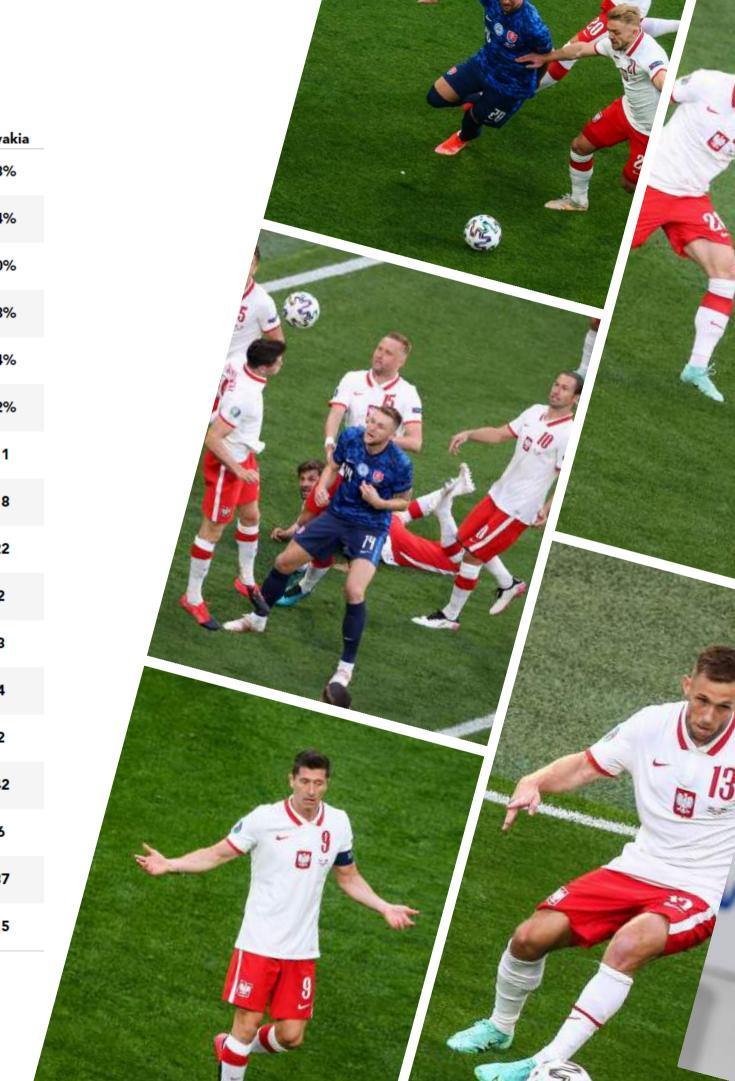
310	ł	-154		100
				981
-	-086	1855	798	699
383	093.	1.0755		80
-1%		10020		18
0%	Γ.	255		155

	Poland	Slova
% Of Efficiency For Counterattacks	15%	33%
% Of Efficiency For Positional Attacks	13%	14%
% Of Efficiency For Set-Piece Attacks	45%	50%
Efficiency for attacks through the central zone, %	21%	18%
Efficiency for attacks through the left flank, %	13%	14%
Efficiency for attacks through the right flank, %	12%	22%
Attacks - center	14	11
Attacks - right side	42	18
Left-side attacks	32	22
Attacks with shots - center	3	2
Attacks with shots - left side	4	3
Attacks with shots - right side	5	4
Attacks with shots - Set pieces attacks	5	2
Positional attacks	75	42
Positional attacks with shots	10	6
Building-ups	30	37
Building-ups without pressing	21	15

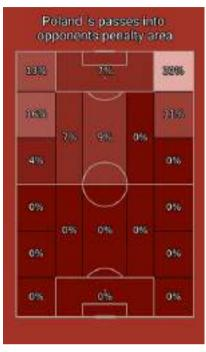


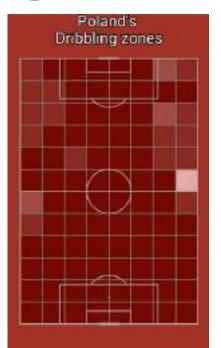
-1%	0%	28
3%		3%
		10
88	-108 88	55
68		65
2%	1286	236

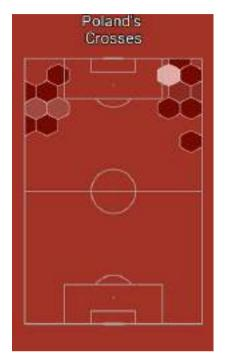
Total Football Analysis



Progression



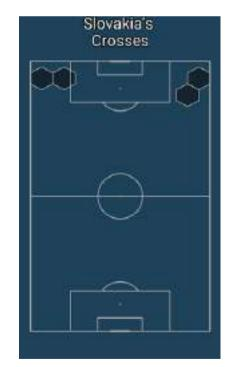




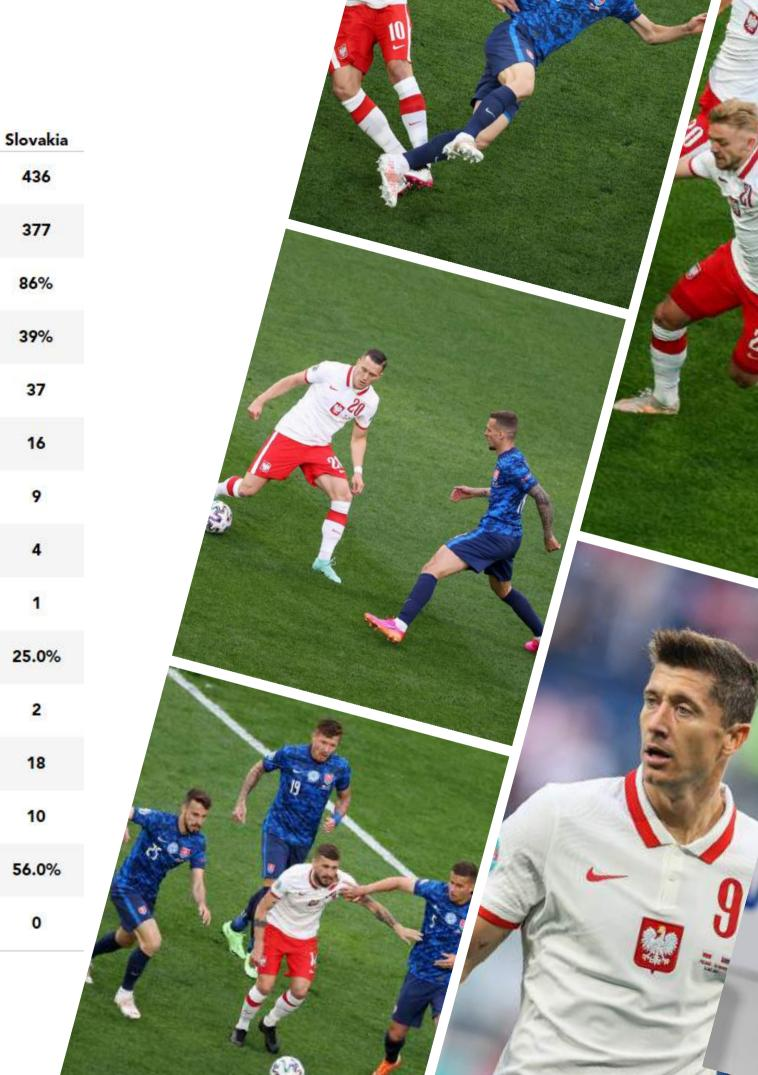
	Poland	Slov
Passes	585	43
Accurate passes	511	37
Accurate passes, %	87%	86
Ball possession, %	59%	39
Entrances on opponent's half	80	3
Entrances on final third of opponent's half	58	1
Entrances to the opponent's box	18	9
Crosses	26	4
Crosses accurate	9	1
Accurate crosses, %	<mark>35.0%</mark>	25.
Corner attacks	5	2
Dribbles	26	1
Dribbles successful	17	1(
Successful dribbles, %	65.0%	56.0
Key passes accurate	2	C







TQTAL	FQQTBALL	ENALYSIS
-------	----------	-----------------





			Minutes played	Passes	Accurate passes	Accurate passes, %	Key passes accurate	Crosses	Crosses accurate	Accurate crosses, %	Dribbles	Dribbles successful
oland	Robert Lewandowski	F	97	21	18	85.7%	0	1	0	0%	2	0
	Kamil Jozwiak	RM	97	58	47	81.0%	0	6	1	17%	9	5
	Kamil Glik	CD	97	65	60	92.3%	0	0	0	0%	0	0
	Jan Bednarek	CD	97	82	79	96.3%	0	0	0	0%	0	0
	Bartosz Bereszynski	CD	97	83	76	91.6%	o	1	1	100%	1	1
	Piotr Zielinski	см	87	50	44	88.0%	0	4	1	25%	5	5
	Mateusz Klich	СМ	87	58	47	81.0%	(a)	5	3	60%	2	0
	Maciej Rybus	LM	75	45	38	84.4%	1	3	1	33%	0	0
	Karol Linetty	см	75	31	27	87.1%	0	0	0	0%	1	1
	Grzegorz Krychowiak	DM	64	41	35	85.4%	0	1	1	100%	1	0
	Tymoteusz Puchacz	LD	21	15	9	60.0%	0	4	0	0%	5	5
	P. Frankowski	LM	21	12	10	83.3%	0	1	1	100%	0	0
	Karol Swiderski	DM	9	3	2	65.7%	o	o	0	0%	0	o
	Jakub Piotr Moder	DM	9	7	5	71.4%	0	0	0	0%	0	0
vakia	Tomas Hubocan	LD	97	51	44	86.3%	0	1	o	0%	0	0
	Milan Skriniar	CD	97	49	45	91.8%	0	0	0	0%	2	1
	Marek Hamsik	см	97	46	40	87.0%	o	0	0	0%	1	0
Y	Lubomir Satka	CD	97	53	53	100.0%	0	0	0	0%	0	0
	Juraj Kucka	DM	97	37	30	81.1%	o	0	0	0%	1	1
	Ondrej Duda	F	93	37	32	86.5%	0	0	0	0%	4	3
	Robert Mak	LM	89	29	21	72.4%	0	2	0	0%	5	2
3	Lukes Hereslin	RM	89	14	11	78.6%	0	0	0	0%	4	э
	Peter Pekarik	RD	81	45	42	93.3%	0	1	1	100%	o	0
	Jakub Hromada	DM	81	26	22	84.6%	0	0	0	0%	1	0
	Patrik Hrosovsky	DM	15	2	2	100.0%	0	0	0	0%	0	0
	Martin Koscelnik	RD	15	3	1	33.3%	0	0	0	0%	0	0
	Tomas Suslov	LM	8	0	0	0.0%	0	0	0	0%	o	0
	Michal Duris	F	8	1	1	100.0%	0	0	o	0%	0	0
	Jan Gregus	RM	3	2	2	100.0%	0	0	0	0%	0	0

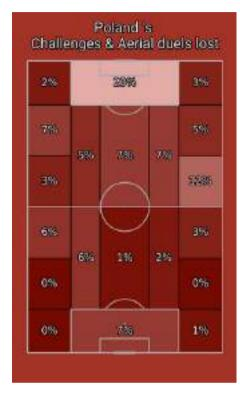


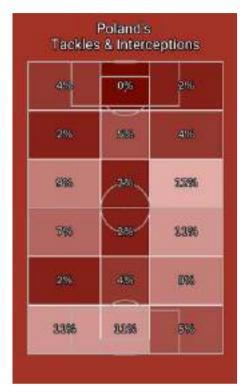




Defensive actions





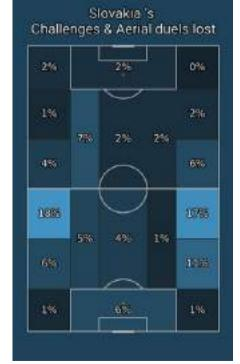


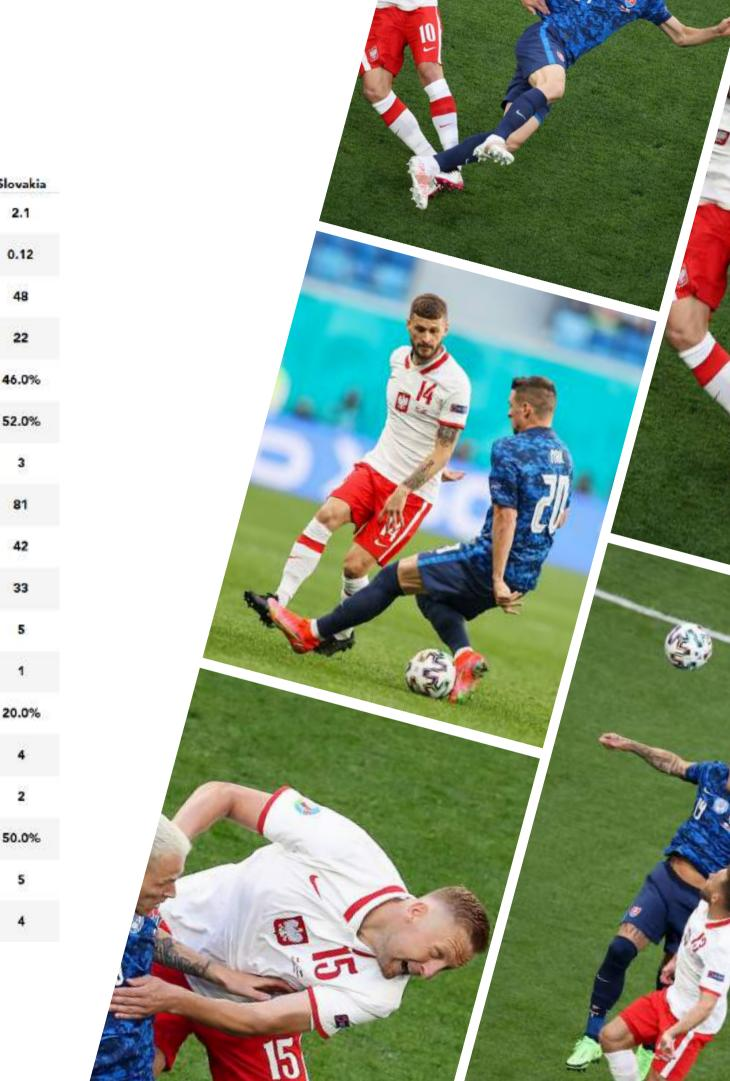
	s & Interce	all and the second second
03(0%	0%
0%	0%	0%
495	1%	8%
0.885	Jose/	3%
- 5276	5%	1093
300	2056	65

	Poland	S
Opponent's xG	0.57	
Opponent's xG per shot	0.05	
Air challenges	48	
Air challenges won	26	
Air challenges won, %	54.0%	4
Challenges in defence won, %	55.0%	5
Ball recoveries in opponent's half	18	
Defensive challenges	55	
Defensive challenges won	30	
Pressing efficiency, %	50	
High pressing	6	
High pressing successful	3	
High pressing, %	50.0%	2
Low pressing	16	
Low pressing successful	8	
Low pressing, %	50.0%	5
Opponent's passes per defensive action	15	
Blocked shots	4	



T©TAL F©©TBALL (ANALYSIS Pr©







			Minutes played	Air challenges	Air challenges won, %	Ball recoveries	Ball recoveries in opponent's half	Ball interceptions	Defensive challenges	Challenges in defence won, %	Tackles
Poland	Robert Lewandowsk	i F	97	8	37.5%	1	1	2	3	33.3%	o
	Kamil Jozwiak	RM	97	0	0.0%	4	2	4	5	100.0%	з
	Kamil Glik	CD	97	11	63.6%	10	4	6	8	75.0%	2
	Jan Bednarek	CD	97	6	33. <mark>3</mark> %	7	2	4	3	66.7%	1
	Bartosz Bereszynski	CD	97	2	50.0%	6	3	4	6	66.7%	4
	Piotr Zielinski	см	87	2	50.0%	1	0	2	1	0.0%	1
	Mateusz Klich	см	87	2	0.0%	o	0	2	5	20.0%	3
	Maciej Rybus	LM	75	2	100.0%	2	2	2	6	33.3%	3
	Karol Linetty	см	75	5	60.0%	5	1	2	8	50.0%	3
	Grzegorz Krychowiak	DM	64	3	66.7%	2	0	5	5	40.0%	1
	Construction of the second	LD	21	2	50.0%	2	1	1	3	66.7%	0
	P. Frankowski	LM	21	1	100.0%	0	0	1	0	0.0%	0
	Karol Swiderski	DM	9	1	100.0%	0	0	0	0	0.0%	0
	Jakub Piotr Moder	DM	9	3	66.7%	2	2	0	2	50.0%	0
Slovakia	Tomas Hubocan	LD	97	z	100.0%	5	1	9	9	77.8%	4
	Milan Skriniar	CD	97	5	40.0%	3	0	8	9	55.6%	2
	Marek Hamsik	см	97	5	40.0%	1	0	2	2	50.0%	1
	Lubomir Satka	CD	97	6	83.3%	6	0	4	8	100.0%	1
	Juraj Kucka	DM	97	11	54.5%	5	1	9	14	42.9%	5
	Ondrej Duda	F	93	4	0.0%	0	0	4	8	12.5%	4
	Robert Mak	LM	89	1	0.0%	1	0	2	6	16.7%	6
	Lukas Haraslin	RM	89	4	25.0%	1	0	0	6	66.7%	1
	Peter Pekarik	RD	81	3	66.7%	8	1	5	5	100.0%	1
	Jakub Hromada	DM	81	0	0.0%	1	0	4	5	40.0%	2
	Patrik Hrosovsky	DM	15	1	0.0%	1	o	0	3	0.0%	2
	Martin Koscelnik	RD	15	3	33.3%	0	0	0	2	50.0%	0
	Tomas Suslov	LM	8	0	0.0%	0	0	o	0	0.0%	o
	Michal Duris	F	8	3	33.3%	0	0	0	3	33.3%	0
	Jan Gregus	RM	3	0	0.0%	1	0	0	1	0.0%	o



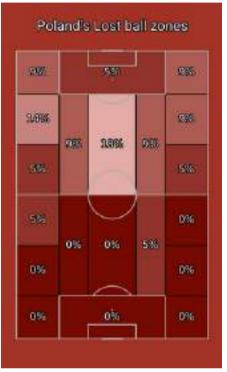
Tackles won, %	Blocked shots	Yellow cards
0.0%	3	0
100.0%	0	o
50.0%	0	0
100.0%	0	0
75.0%	0	0
0.0%	0	0
33.3%	0	o
0.0%	1	0
33.3%	0	0
100.0%	0	1
0.0%	0	o
0.0%	0	o
0.0%	0	0
0.0%	0	0
75.0%	0	1
50.0%	0	o
100.0%	2	0
100.0%	0	0
20.0%	0	0
25.0%	0	0
16.7%	0	0
100.0%	1	0
100.0%	1	0
50.0%	0	0
0.0%	o	o
0.0%	0	0
0.0%	0	o
0.0%	0	0
0.0%	0	0

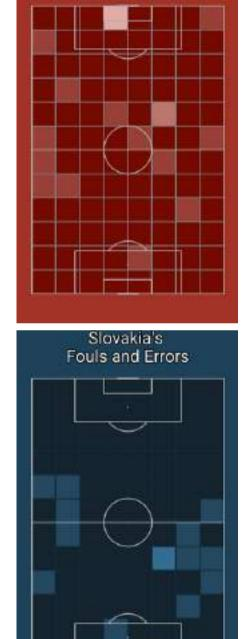




Fouls & Errors

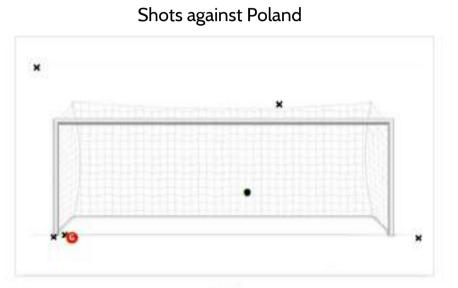
Poland's Fouls and Errors



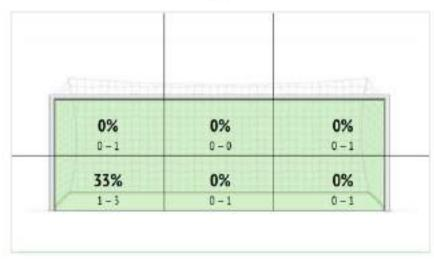


			Minutes	Fouls	Lost balls	Lost balls in own half	Offsides		Poland	Slovakia
Poland	Robert Lewandowski	F	97	0	6	0	0	Fouls	15	14
	Kamil Jozwiak	RM	97	1	8	1	0	rouis	15	14
	Kamil Glik	CD	97	1	2	1	0			
	Jan Bednarek	CD	97	0	2	1	0	Lost balls	52	60
	Bartosz Bereszynski	CD	97	0	5	0	0			
	Piotr Zielinski	СМ	87	1	7	0	0	Lost balls in own half	4	23
	Mateusz Klich	CM	87	0	4	٥	0			
	Maciej Rybus	LM	75	5	5	1	0	Offsides	0	1
	Karol Linetty	СМ	75	2	5	٥	0			
	Grzegorz Krychowiak	DM	64	3	2	0	0	Yellow cards	1	1
	Tymoteusz Puchacz	LD	21	1	2	0	0			•
	P. Frankowski	LM	21	1	2	0	0			
	Karol Swiderski	DM	9	0	1	٥	0			
	Jakub Piotr Moder	DM	9	0	0	0	0			
ovakia	Tomas Hubocan	LD	97	1	3	1	0			
	Milan Skriniar	CD	97	0	5	3	0			
	Marek Hemsik	CM	97	0	9	2	0			
	Lubomir Satka	CD	97	0	0	٥	0			
	Juraj Kucka	DM	97	5	7	2	0			
	Ondrej Duda	F	93	3	7	2	0			
	Robert Mak	LM	89	0	10	(0)	1			
	Lukes Hereslin	RM	89	1	5	4	0			
	Poter Pekarik	RD	81	o	3	2	0			
	Jakub Hromada	DM	81	2	3	2	0			
	Patrik Hrosovsky	DM	15	0	0	0	0			1.40
	Martin Koscelnik	RD	15	o	2	2	0			
	Tomas Susley	LM	8	o	1	1	0			
	Michal Duris	F	8	0	o	0	0			
	Jan Gregus	RM	3	1	o	0	0			1

Goalkeepers



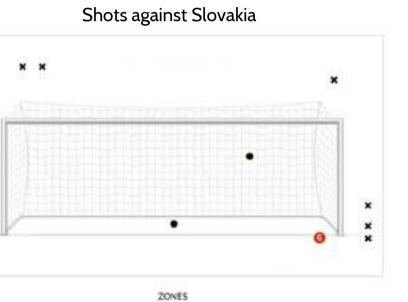


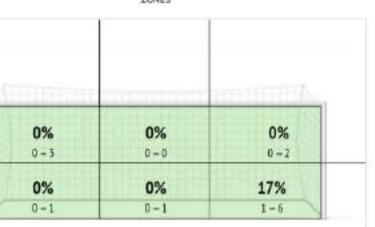


*Excluding the own goal




	Wojciech Szczesny	Martin Dubravka
Goals conceded	2	1
Opponent's shots	11	17
Opponents' shots on target	2	3
Shots saved, %	33.3%	66.7 %
Stopped shots, %	0.0%	100.0%
Close range shots	3	7
Close range shots on target	0	1
%Of Close range shots saved		0.0%
Mid range shots	5	5
Mid range shots on target	2	2
Mid range shots saved, %	100.0%	100.0%
Long range shots	3	5
Long range shots on target	0	0
% Of Long Range Shots Saved	0%	0%









Subscribe & follow

totalfootballanalysis.com

@totalanalysis





TOTAL FOOTBALL ANALYSIS



