

#### UEFA Euro 2020 - Mon 14 Jun

Group stage - Group D - Matchday 1 of 3



0 - 2





Patrik Schick 42',52'





🔞 Scotland 0 - 2 Czech Republic



## How they lined up

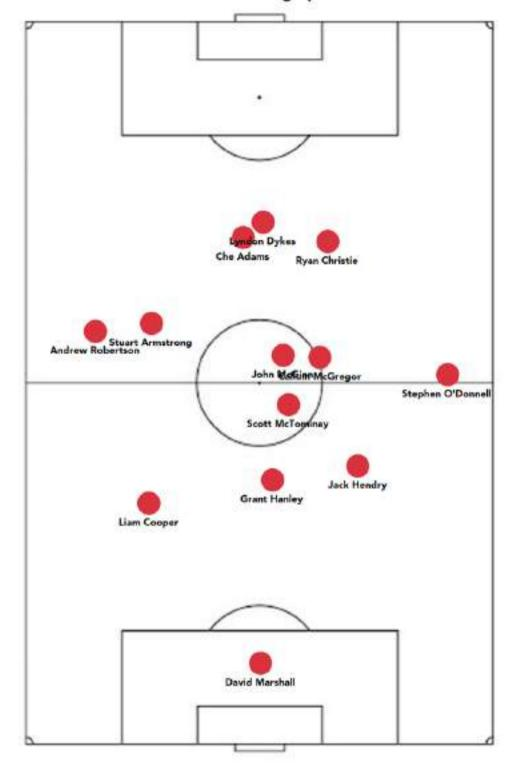




SCOTLAND: STARTING • Coach: S. Clarke		CZECH REPUBLIC: STARTING · Coach: J. Š	Silhavý	3
1 GKP D. Marshall ('85)		1 GKP T. Vaclík ('89)		
16 DEF L. Cooper ('91)		5 DEF V. Coufal ('92)		
5 DEF G. Hanley ('91)		3 DEF O. Čelůstka ('89)		
2 DEF S. O'Donnell ('92)	<b>→</b> 79'	6 DEF T. Kalas ('93)		
3 DEF A. Robertson ('94)		18 DEF J. Bořil ('91)		
24 DEF J. Hendry ('95)	<b>∨</b> 67'	21 MID A. Král ('98)	<b>∨</b> 67'	
17 MID S. Armstrong ('92)	<b>∨</b> 67'	15 MID T. Souček ('95)		
7 MID J. McGinn ('94)		12 MID L. Masopust ('93)	<b>∨</b> 72'	
11 MID R. Christie ('95)	<b>∨</b> 46'	8 MID V. Darida ('90)	<b>∨</b> 87'	
4 MID S. McTominay ('96)		14 MID J. Jankto ('96)	<b>∨</b> 72'	
9 ATT L. Dykes ('95)	<b>→</b> 79'	10 ATT P. Schick ('96)		
SCOTLAND: BENCH		CZECH REPUBLIC: BENCH		
20 MID R. Fraser ('94)	<b>^</b> 67′	9 DEF T. Holeš ('93)	<b>^</b> 67'	
25 MID J. Forrest ('91)	<b>∼</b> 79'	13 MID P. Ševčík ('94)	<b>^</b> 87'	
8 MID C. McGregor ('93)	<b>△</b> 67'	11 ATT M. Krmenčík ('93)	<b>^</b> 87'	
10 ATT C. Adams ('96)	<b>∼</b> 46'	19 ATT A. Hložek ('02)	<b>^</b> 72'	
19 ATT K. Nisbet ('97)	<b>∼</b> 79'	20 ATT M. Vydra ('92)	<b>^</b> 72'	
12 GKP C. Gordon ('82)		16 GKP A. Mandous ('92)		71.9
21 GKP J. McLaughlin ('87)		17 DEF D. Zima ('00)		
13 DEF G. Taylor ('97)		2 DEF P. Kadeřábek ('92)		
22 DEF N. Patterson ('01)		4 DEF J. Brabec (*92)	and the second	
26 DEF S. McKenna ('96)		7 MID A. Barák ('94)		
18 MID D. Turnbull ('99)		24 ATT T. Pekhart ('89)		
23 MID B. Gilmour ('01)				

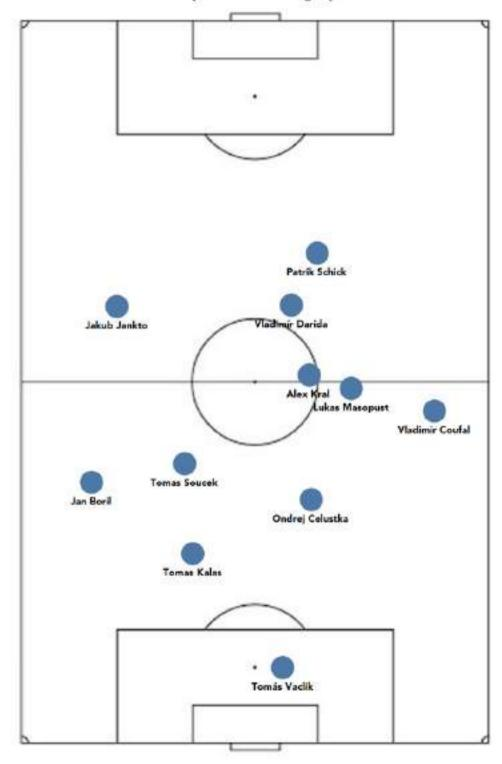
## Average positions

#### Scotland's Average position




	Scotland	Czech Republic
Ball possession, %	<b>59</b> %	41%
Goals	0	2
xG (Expected goals)	2.60	1.16
Shots	18	10
Shots on target	5	7
Shots on target, %	28%	70%
Yellow cards	0	0
Opponent's passes per defensive action	5	4

#### Czech Republic's Average position



## Player heatmaps






































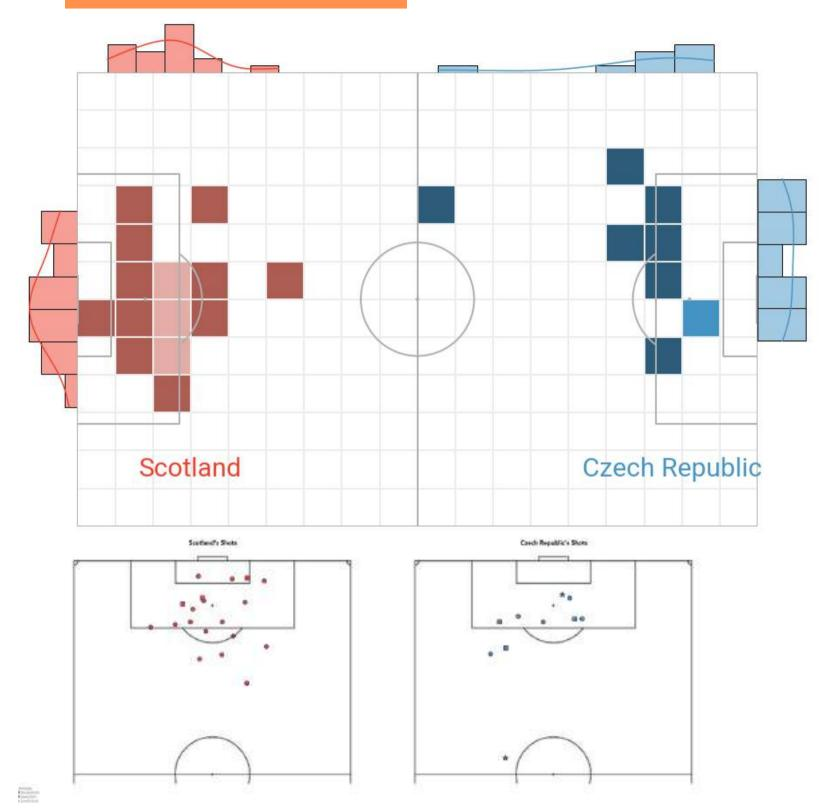









## Shots



	Scotland	Czech Republic
Goals	0	2
xG (Expected goals)	2.6	1.2
xG per goal	0.0	0.6
Shots	18	10
Shots on target	5	7
Shots wide	2	3
Blocked shots	10	0
Shots on target, %	28%	70%
Dribbles	32	15
Dribbles successful	19	5
Attacking challenges	129	70
Attacking challenges won	71	23
Chances	10	7
Chances successful	0	2
Chances, % of conversion	0.0%	29.0%





## Stats

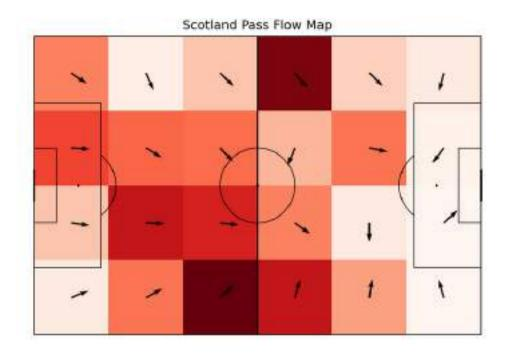
			Minutes played	Goals	xG (Expected goals)	Shots	Shots on target	Shots on target, %	Assists	Expected assists	Chances Created	xG with a player on
cotland	Scott McTominay	DM	97	0	0.32	1	0	0%	0	0	0	2.62
	Liam Cooper	CD	97	0	0	0	0	0%	0	0.32	2	2.62
	John McGinn	СМ	97	0	0.51	4	0	0%	0	0.24	0	2.62
	Grant Hanley	CD	97	0	0	0	0	0%	0	0.04	0	2.62
	Andrew Robertson	LM	97	0	0.1	1	1	100%	0	1.13	2	2.62
	S. O'Donnell	RM	81	0	0	0	0	0%	0	0.1	0	2.32
	Lyndon Dykes	F	81	0	1.16	4	2	50%	0	0	0	2.32
	Stuart Armstrong	CM	68	0	0.11	2	0	0%	0	0.41	0	2
	Jack Hendry	CD	68	0	0.12	2	0	0%	0	0.16	1	2
	Che Adams	F	49	0	0	0	0	0%	0	0.76	2	1.93
	Ryan Christie	F	47	0	0	0	0	0%	0	0.1	1	0.69
	Ryan Fraser	СМ	28	0	0.02	1	0	0%	0	0	0	0.62
	C. McGregor	DM	28	0	0	0	0	0%	0	0.02	0	0.62
	Kevin Nisbet	F	15	0	0.12	2	2	100%	0	0	1	0.3
	James Forrest	RM	15	0	0.16	1	0	0%	0	0	1	0.3
ch ublic	Vladimir Coufal	RD	97	0	0	0	0	0%	1	0.55	1	1.16
ublic	Tomas Soucek	DM	97	0	0	o	0	0%	0	0	0	1.16
	Tomas Kalas	CD	97	0	0	0	0	0%	0	0	0	1.16
	Ondrej Celustka	CD	97	o	0	0	0	0%	0	0	0	1.16
	Jan Boril	LD	97	0	0	0	0	0%	0	0	0	1.16
	Vladimir Darida	СМ	89	0	0.05	2	1	50%	0	0.19	0	0.8
	Patrik Schick	F	89	2	0.71	5	5	100%	0	0	3	0.8
	Lukas Masopust	RM	74	0	0	0	0	0%	0	0.14	1	0.6
	Jakub Jankto	LM	74	0	0.04	1	0	0%	0	0.31	0	0.6
	Alex Kral	DM	68	0	0	o	o	0%	0	0	0	0.6
	Tomas Holes	DM	28	0	0	0	0	0%	0	0.2	0	0.56
	Matej Vydra	RM	22	0	0	0	0	0%	0	0.36	1	0.56
	Adam Hlozek	LM	22	0	0.36	1	1	100%	0	0.2	1	0.56
	Petr Sevcik	CM	7	0	0	0	0	0%	0	0	0	0.36
	Michael Krmencik	F	7	0	0	0	0	0%	0	0	0	0.36



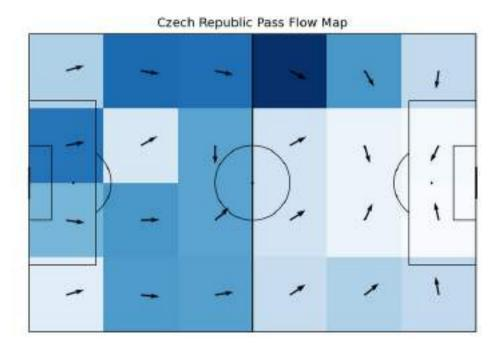




#### Pass flow






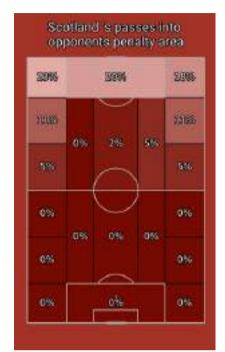





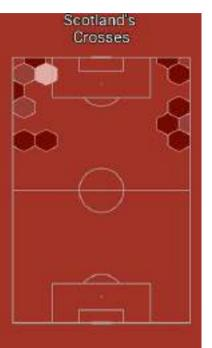
	Scotland	Czech Republic
% Of Efficiency For Counterattacks	13%	20%
% Of Efficiency For Positional Attacks	11%	8%
% Of Efficiency For Set-Piece Attacks	56%	33%
Efficiency for attacks through the central zone, %	13%	18%
Efficiency for attacks through the left flank, %	11%	18%
Efficiency for attacks through the right flank, %	<b>9</b> %	3%
Attacks - center	24	11
Attacks - right side	35	35
Left-side attacks	38	17
Attacks with shots - center	3	2
Attacks with shots - left side	4	3
Attacks with shots - right side	3	1
Attacks with shots - Set pieces attacks	5	3
Positional attacks	82	53
Positional attacks with shots	9	4
Building-ups	36	27
Building-ups without pressing	20	13



## Progression

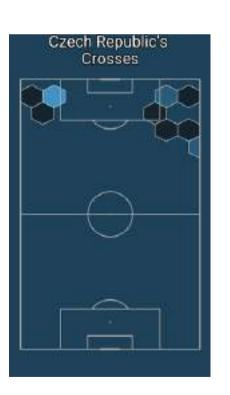













	Scotland	Czech Republic
Passes	524	405
Accurate passes	430	307
Accurate passes, %	82%	76%
Ball possession, %	59%	41%
Entrances on opponent's half	68	56
Entrances on final third of opponent's half	43	34
Entrances to the opponent's box	20	12
Crosses	20	13
Crosses accurate	6	3
Accurate crosses, %	30.0%	23.0%
Corner attacks	6	6
Dribbles	32	15
Dribbles successful	19	5
Successful dribbles, %	59.0%	33.0%
Key passes accurate	5	3



#### Stats

Minutes played

Passes

Accurate passes

			minutes player	1.03563	Meentare basses	Meenings basses) to	rey passes accurate	A163363	orosses accurace	Precedence crosses, 70	etionics.	Dillower succession
Scotland	Scott McTominay	DM	97	47	43	91.5%	0	2	0	0%	4	1
	Liam Cooper	CD	97	82	69	84.1%	1	1	0	0%	1	0
	John McGinn	СМ	97	33	27	81.8%	0	0	0	0%	8	4
	Grant Hanley	CD	97	67	59	88.1%	0	0	0	0%	2	2
	Andrew Robertson	LM	97	69	50	72.5%	1	10	4	40%	4	3
	S. O'Donnell	RM	81	49	36	73.5%	0	2	1	50%	0	0
	Lyndon Dykes	F	81	19	10	52.6%	0	0	0	0%	1	0
	Stuart Armstrong	CM	68	24	18	75.0%	0	0	0	0%	2	2
	Jack Hendry	CD	68	24	21	87.5%	0	1	0	0%	1	1
	Che Adams	F	49	15	12	80.0%	2	1	0	0%	2	2
	Ryan Christie	F	47	12	12	100.0%	1	1	1	100%	3	2
	Ryan Fraser	СМ	28	9	6	66.7%	0	2	0	0%	1	0
	C. McGregor	DM	28	18	17	94.4%	0	0	0	0%	0	0
	Kevin Nisbet	F	15	3	1	33.3%	0	0	0	0%	1	0
	James Forrest	RM	15	7	5	71.4%	0	0	0	0%	2	2
Czech Republic	Vladimir Coufal	RD	97	71	56	78.9%	0	5	3	60%	4	1
керивас	Tomas Soucek	DM	97	30	24	80.0%	0	1	0	0%	0	0
	Tomas Kalas	CD	97	25	21	84.0%	0	0	0	0%	0	0
	Ondrej Celustka	CD	97	33	27	81.8%	0	0	o	0%	0	0
	Jan Boril	LD	97	43	35	81.4%	0	0	0	0%	1	0
	Vladimir Darida	СМ	89	46	32	69.6%	0	3	o	0%	3	1
	Patrik Schick	F	89	25	16	64.0%	0	0	0	0%	2	1
	Lukas Masopust	RM	74	27	22	81.5%	1	0	0	0%	2	1
	Jakub Jankto	LM	74	23	14	60.9%	0	3	0	0%	1	0
	Alex Kral	DM	68	32	18	56.3%	0	0	0	0%	1	0
	Tomas Holes	DM	28	8	7	87.5%	0	0	0	0%	0	0
	Matej Vydra	RM	22	7	7	100.0%	1	0	0	0%	1	1
	Adam Hlozek	LM	22	7	6	85.7%	1	1	0	0%	0	0
	Petr Sevcik	см	7	5	5	100.0%	0	0	o	0%	0	0
	Michael Krmencik	F	7	2	- 1	50.0%	0	0	0	0%	0	0

Accurate passes, % Key passes accurate

Crosses

Crosses accurate

Accurate crosses, %



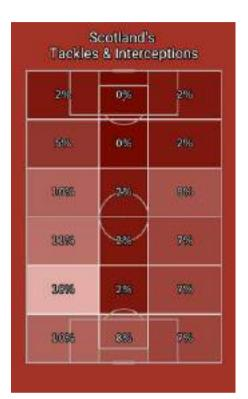
Dribbles

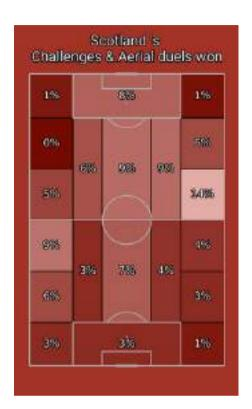
Dribbles successful

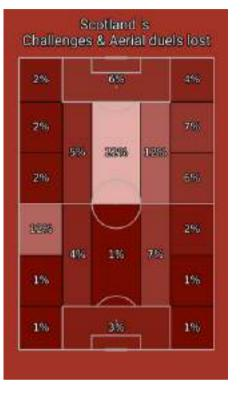


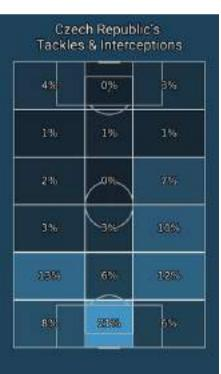


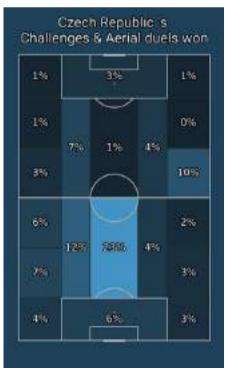
#### Defensive actions













	Scotland	Czech Republic
Opponent's xG	1.16	2.6
Opponent's xG per shot	0.13	0.15
Air challenges	83	83
Air challenges won	44	39
Air challenges won, %	53.0%	47.0%
Challenges in defence won, %	67.0%	45.0%
Ball recoveries in opponent's half	15	6
Defensive challenges	70	129
Defensive challenges won	47	58
Pressing efficiency, %	50	44
High pressing	1	7
High pressing successful	1	3
High pressing, %	100.0%	43.0%
Low pressing	13	9
Low pressing successful	6	4
Low pressing, %	46.0%	44.0%
Opponent's passes per defensive action	5	4
Blocked shots	10	0



## Stats

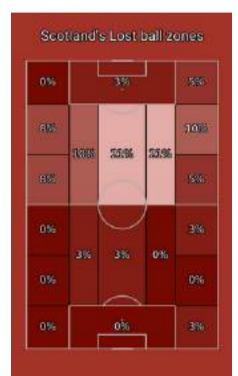
			Minutes played	Air challenges	Air challenges won, %	Ball recoveries	Ball recoveries in opponent's half	Ball interceptions	Challenges .	Challenges in defence won, %	Tackles	Tackles won, %	Blocked shots	Yellow cards
cotland	Scott McTominay	DM	97	6	50.0%	3	3	3	7	71.4%	2	100.0%	0	0
	Liam Cooper	CD	97	13	84.6%	12	2	8	16	81.3%	4	75.0%	0	0
	John McGinn	CM	97	7	71.4%	5	3	1	11	72.7%	2	100.0%	4	0
	Grant Hanley	CD	97	9	77.8%	15	1	10	15	66.7%	4	50.0%	0	0
	Andrew Robertson	LM	97	1	100.0%	4	2	6	7	85.7%	4	75.0%	0	0
	S. O'Donnell	RM	81	5	60.0%	3	1	4	1	100.0%	1	100.0%	0	0
	Lyndon Dykes	F	81	23	39.1%	0	0	1	0	0.0%	0	0.0%	1	0
	Stuart Armstrong	СМ	68	3	0.0%	2	2	2	6	33.3%	3	66.7%	2	0
	Jack Hendry	CD	68	0	0.0%	5	0	3	2	100.0%	1	100.0%	1	0
	Che Adams	F	49	5	20.0%	1	1	0	1	0.0%	0	0.0%	0	0
	Ryan Christie	F	47	5	20.0%	0	0	1	1	0.0%	0	0.0%	0	0
	Ryan Fraser	СМ	28	3	0.0%	0	0	0	1	0.0%	0	0.0%	1	0
	C. McGregor	DM	28	0	0.0%	0	0	0	2	0.0%	0	0.0%	0	0
	Kevin Nisbet	F	15	2	100.0%	0	0	0	0	0.0%	0	0.0%	0	0
	James Forrest	RM	15	1	100.0%	1	0	0	0	0.0%	0	0.0%	1	0
zech	Vladimir Coufal	RD	97	4	75.0%	11	2	10	5	60.0%	1	0.0%	0	0
epublic	Tomas Soucek	DM	97	11	63.6%	9	0	13	23	47.8%	3	66.7%	0	0
	Tomas Kalas	CD	97	7	71.4%	8	1	12	13	53.8%	5	60.0%	0	0
	Ondrej Celustka	CD	97	13	69.2%	8	0	9	17	58.8%	0	0.0%	0	0
	Jan Boril	LD	97	9	44.4%	6	1	9	20	50.0%	4	50.0%	0	0
	Vladimir Darida	см	89	4	0.0%	2	1	3	8	25.0%	2	100.0%	0	0
	Patrik Schick	F	89	17	17.6%	0	0	1	8	25.0%	3	66.7%	0	0
	Lukas Masopust	RM	74	5	40.0%	3	0	6	12	50.0%	5	60.0%	0	0
	Jakub Jankto	LM	74	3	33.3%	0	0	3	5	20.0%	3	0.0%	0	0
	Alex Kral	DM	68	5	60.0%	2	1	3	9	22.2%	4	0.0%	0	0
	Tomas Holes	DM	29	0	0.0%	2	0	2	2	100.0%	1	100.0%	0	0
	Matej Vydra	RM	22	2	50.0%	0	0	0	3	0.0%	2	0.0%	0	0
	Adam Hlozek	LM	22	1	0.0%	0	0	0	0	0.0%	0	0.0%	0	0
	Petr Sevcik	см	7	1	0.0%	0	0	0	2	0.0%	1	0.0%	0	0
	Michael Krmencik	F	7	0	0.0%	1	0	0	1	100.0%	1	100.0%	0	0

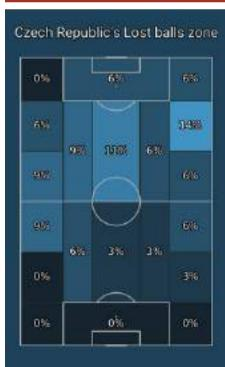


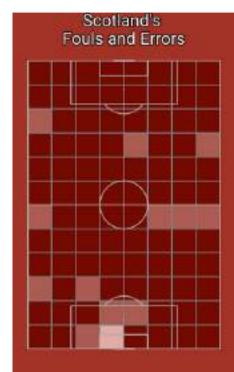




#### Fouls & Errors









	Andrew Robertson	LM	97	31	8	0	1
	S. O'Donnell	RM	81	1	6	15	0
	Lyndon Dykes	F	81	1	15	0	0
	Stuart Armstrong	CM	68	1	6	1	0
	Jack Hendry	CD	68	0	1	0	0
	Che Adams	F	49	31	3	1	0
	Ryan Christie	F	47	0	9	0	0
	Ryan Fraser	CM	29	0	2	0	0
	C. McGregor	DM	20	0	1	0	0
	Kevin Nisbet	F	15	- 1	5	1	0
	James Forrest	RM	15	0	0	0	0
Czech	Vladimir Coufal	RD	97	0	14	4	0
Republic	Tomas Soucek	DM	97	,	7	2	0
	Tomas Kalas	CD	97	0	2	2	0
	Ondrej Celustka	CD	97	0	3	2	0
	Jan Boril	LD	97	0	6	2	0
	Vladimir Darida	CM	89	0	9	2	0
	Patrik Schick	F	89	3	14	2	1
	Lukes Masopust	RM	74	.0	5	1	1
	Jakub Jankto	LM	74	0	7	2	0
	Alex Kral	DM	68	0	9	3	0
	Tomas Holes	DM	28	0	1	1	0
	Matej Vydra	RM	22	0	1	1	0
	Adam Hlozek	LM	22	0	0	0	0
	Petr Sevcik	CM	7	0	0	0	0
	Michael Krmencik	F	7	0	1	1	0

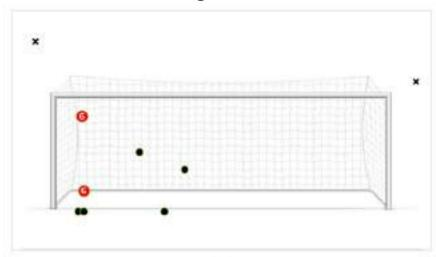
Scott McTominay

	Scotland	Czech Republic
Fouls	7	6
Lost balls	80	83
Lost balls in own half	10	25
Offsides	1	2
Yellow cards	0	0



## Goalkeepers

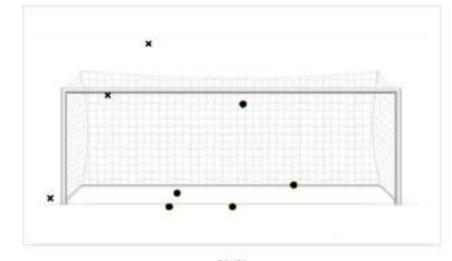
#### Shots against Scotland



101111111	Stemenatis	111311111111111111111111111111111111111
33%	0%	0%
1+3	0 = 0	0 - 1
25%	0%	0%
1-4	0-1	0-0

	David Marshall	Tomas Vaclik
Goals conceded	2	0
Opponent's shots	7	17
Opponents' shots on target	5	4
Shots saved, %	60.0%	100.0%
Stopped shots, %	0.0%	0.0%
Close range shots	2	13
Close range shots on target	2	2
%Of Close range shots saved	50.0%	100.0%
Mid range shots	2	3
Mid range shots on target	1	1
Mid range shots saved, %	100.0%	100.0%
Long range shots	3	1
Long range shots on target	2	1
% Of Long Range Shots Saved	100%	100%

#### Shots against Czech Republic











# Subscribe & & follow

totalfootballanalysis.com

@totalanalysis







