
## HUNGARY VS

# PORTUGAL



#### UEFA Euro 2020 - Tue 15 Jun

Group stage - Group F - Matchday 1 of 3



۲

Raphaël Guerreiro 84' Cristiano Ronaldo 87'(P), 90+2'





European Championship 2020 Europe • 15 Giu 2021 • Referee: C. Çakır



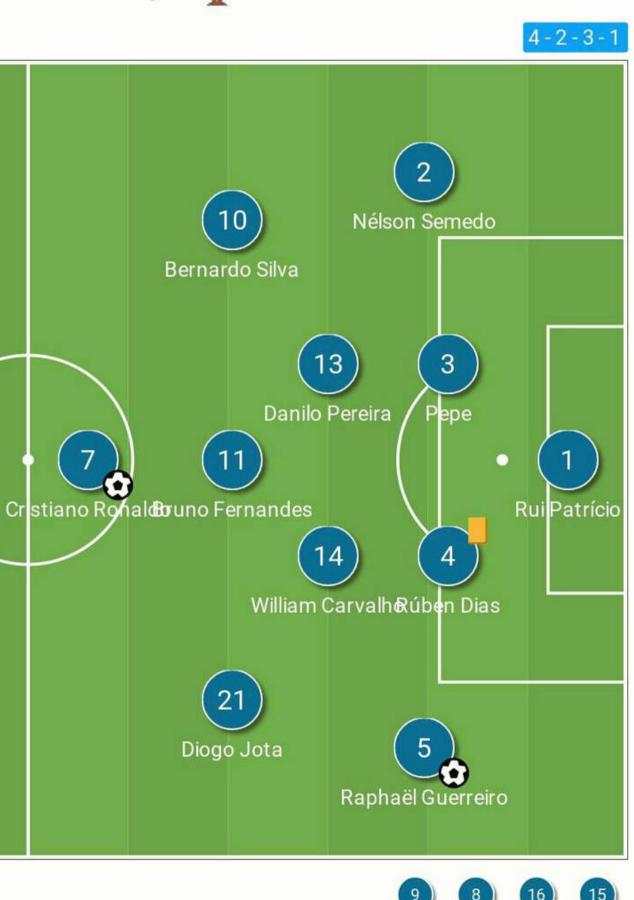


17

## How they lined up

TOTAL FOOTBALL ANALYSIS Pro





1 GKP	P. Gulácsi ('90)		
21 DEF	E. Botka ('94)		
6 DEF	W. Orban ('92)	86'	
4 DEF	A. Szalai ('98)		
14 DEF	G. Lovrencsics ('88)		
15 MID	L. Kleinheisler ('94)	✓ 78'	
8 MID	Á. Nagy ('95)	✓ 89'	
13 MID	A. Schäfer ('99)	✓ 66'	
5 DEF	A. Fiola ('90)	✓ 89'	
20 MID	R. Sallai ('97)	✓ 78'	
9 ATT	Á. Szalai ('87)		

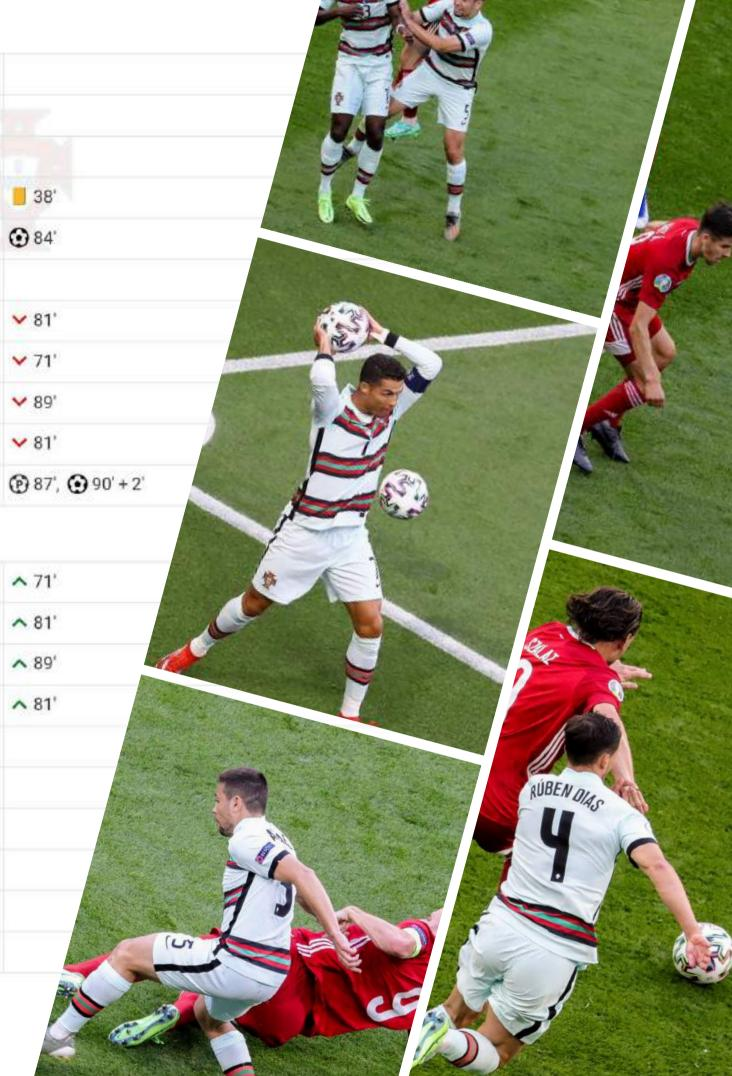
#### HUNGARY: BENCH

7 DEF	L. Nego ('91)	▲ 66',	15 MID	Rafa Silva ('93)
18 MID	D. Sigér ('90)	~ 78'	16 MID	Renato Sanches ('97)
19 MID	K. Varga ('96)	<b>∧</b> 89'	8 MID	João Moutinho ('86)
24 MID	S. Schön ('00)	<b>∧</b> 78'	9 ATT	André Silva ('95)
17 ATT	R. Varga ('90)	<b>∧</b> 89'	22 GKP	Rui Silva ('94)
12 GKP	D. Dibusz ('90)		25 DEF	Nuno Mendes ('02)
22 GKP	A. Bogdán ('87)		6 DEF	José Fonte ('83)
2 DEF	Á. Lang ('93)		18 MID	Rúben Neves ('97)
26 DEF	B. Bolla ('99)		24 MID	Sérgio Oliveira ('92)
3 DEF	A. Kecskés ('96)		23 ATT	João Félix ('99)
10 ATT	T. Cseri ('88)			
23 ATT	N. Nikolić ('87)			

PORTUGAL: STARTING · Coach: Fernando Santos

1	GKP	Rui Patrício ('88)	
2	DEF	Nélson Semedo ('93)	
3	DEF	Pepe ('83)	
4	DEF	Rúben Dias ('97)	
5	DEF	Raphaël Guerreiro ('93)	-
13	MID	Danilo Pereira ('91)	
14	MID	William Carvalho ('92)	
10	MID	Bernardo Silva ('94)	
11	MID	Bruno Fernandes ('94)	
21	ATT	Diogo Jota ('96)	
7	ATT	Cristiano Ronaldo ('85)	

PORTUGAL: BENCH



### Average positions

Hungary's Average position




	Hungary	Portugal
Ball possession, %	32%	68%
Goals	0	3
xG (Expected goals)	0.27	3.20
Shots	5	11
Shots on target	3	7
Shots on target, %	<mark>60</mark> %	64%
Yellow cards	2	1
Opponent's passes per defensive action	7	6



#### Portugal's Average position

### Player heatmaps







\*Only players with more than 5 passes





rilo feteiro

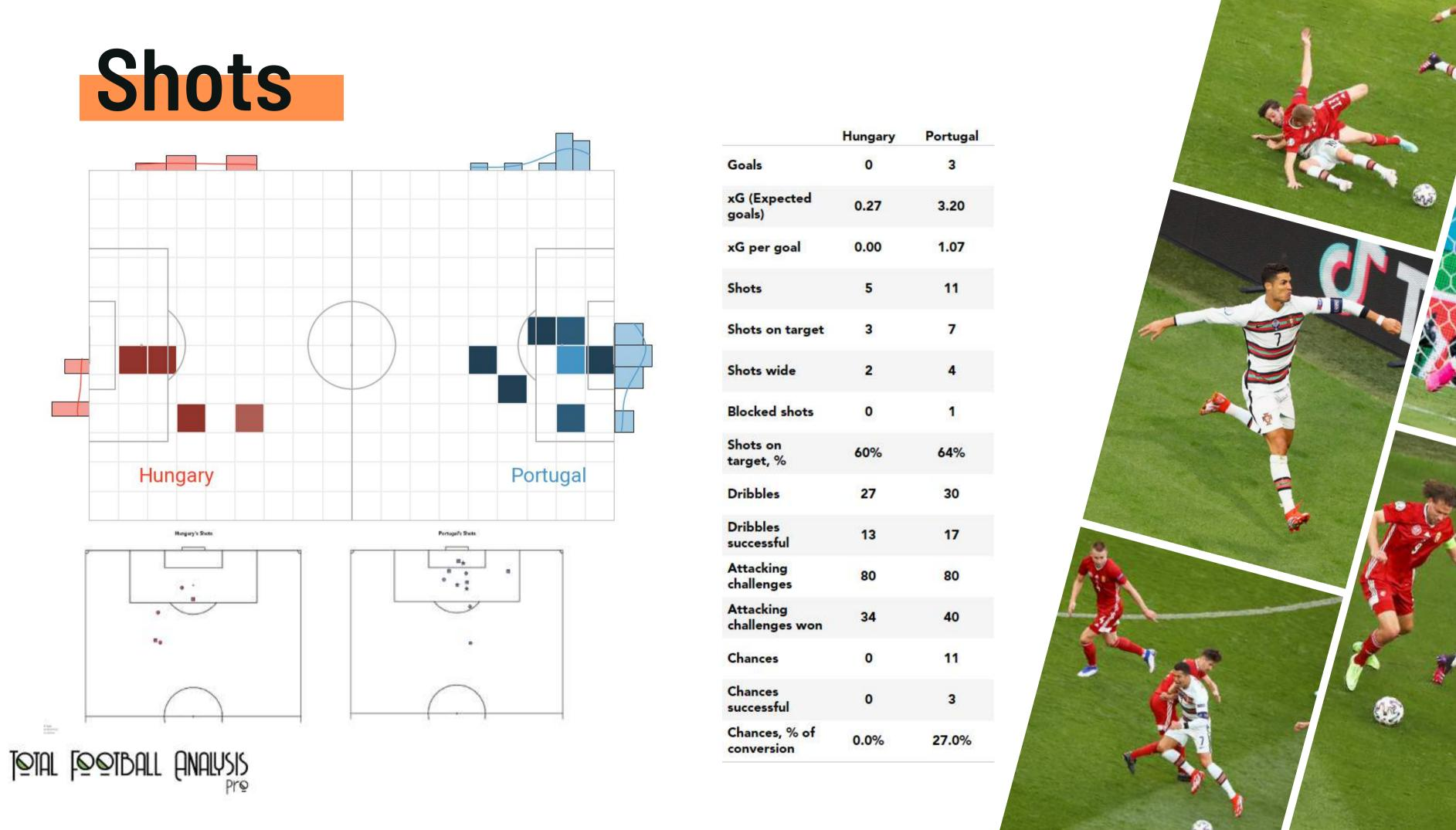




 $\Theta$ 


Ê



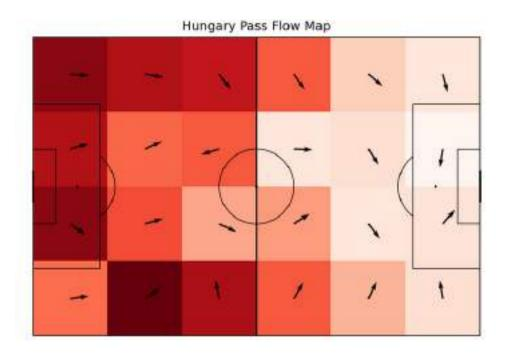




			Minutes played	Goals	xG (Expected goals)	Shots	Shots on target	Shots on target, %	Assists	Expected assists	Chances Created	xG with a player on
Hungary	Vilmos Tamas Orban	CD	96	0	0	0	0	0%	0	0	0	0.27
	Gergo Lovrencsics	RM	96	0	0	0	0	0%	0	0.13	0	0.27
	Endre Botka	CD	96	0	0	0	0	0%	0	0	o	0.27
	Attila Szalai	CD	96	0	0	0	0	0%	0	0	0	0.27
	Adam Szalai	F	96	0	0.11	3	2	67%	0	0	0	0.27
	Attila Fiola	LM	89	0	0	0	0	0%	0	0	o	0.27
	Adam Nagy	DM	89	0	0	0	0	0%	0	0	0	0.27
	Roland Sallai	F	78	0	0.16	2	1	50%	0	0.12	0	0.27
	Laszlo Kleinheisler	СМ	78	0	0	0	o	0%	0	o	٥	0.27
	Andras Schafer	см	66	0	0	o	o	0%	0	0.01	0	0.13
	Loic Nego	СМ	30	0	0	0	0	0%	0	0	0	0.14
	Szabolcs Schon	F	17	0	0	0	0	0%	0	0	0	0
	David Miklos Siger	DM	17	0	0	0	0	0%	D	0	0	0
	Roland Varga	см	7	0	0	0	0	0%	0	0	0	0
	Kevin Varga	LM	7	0	0	0	0	0%	0	0	0	0
Portugal	Ruben Dias	CD	96	0	0	0	0	0%	0	0	0	2.47
	Raphael Guerreiro	LD	96	1	0.21	1	1	100%	0	0.61	1	2.47
	Pepe	CD	96	0	0.07	1	1	100%	0	0	0	2.47
	Nelsinho	RD	96	0	o	0	0	0%	0	0.38	o	2.47
	Danilo Pereira	DM	96	0	0	0	0	0%	0	0.02	0	2.47
	Cristiano Ronaldo	F	96	2	2.19	4	2	50%	0	1.18	0	2.47
	Bruno Fernandes	см	89	0	0.1	2	1	50%	0	1.17	2	1.88
	William	DM	82	0	0	0	o	0%	O	0	1	1.64
	Diogo Jota	LM	82	0	0.62	3	2	67%	0	0.63	з	1.64
	Bernardo Silva	RM	71	0	0	0	0	0%	0	0.61	1	1.64
	Rafa Silva	RM	24	0	0.03	1	0	0%	1	1.18	з	0.83
	Renato Sanches	DM	14	0	0	o	o	0%	0	o	0	0.83
	Andre Silva	F	14	0	0	0	0	0%	O	0	0	0.83
	Joao Moutinho	СМ	6	0	0	0	0	0%	0	0	0	0.59

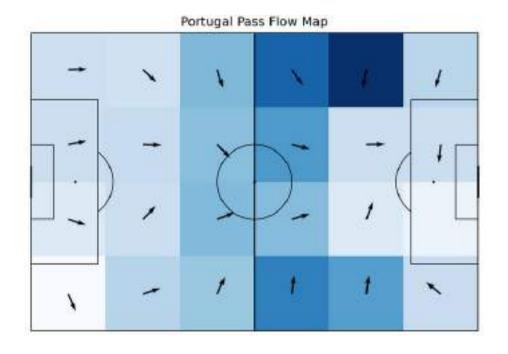


### Pass flow




1%		1%		<u>6</u> 46
466		$\bigcirc$		255
78	298	45	216	48.
388	113985	$\bigcirc$	-	200
816	10000	797	385	305
400		2.955		386

	Hungary	Portug
% Of Efficiency For Counterattacks	18%	22%
% Of Efficiency For Positional Attacks	5%	8%
% Of Efficiency For Set-Piece Attacks	17%	30%
Efficiency for attacks through the central zone, %	25%	<b>6</b> %
Efficiency for attacks through the left flank, %	<b>6</b> %	3%
Efficiency for attacks through the right flank, %	4%	17%
Attacks - center	8	17
Attacks - right side	27	36
Left-side attacks	18	30
Attacks with shots - center	2	1
Attacks with shots - left side	1	1
Attacks with shots - right side	1	6
Attacks with shots - Set pieces attacks	1	3
Positional attacks	42	74
Positional attacks with shots	2	6
Building-ups	37	37
Building-ups without pressing	13	26



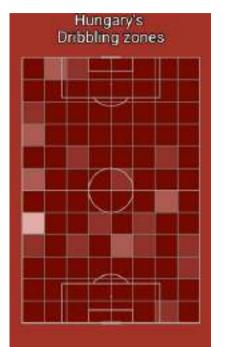
24	l	1%	-	486
66		$\sim$		108
-	160	- 250		208
59	655	-	-	5%
244	080	12	955	254
0%	Γ.	-3%		1%

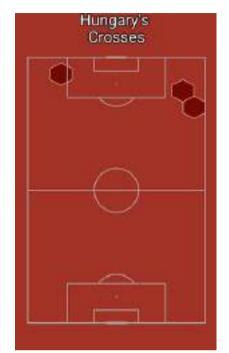
#### T©TAL F©©TBALL (ANALYSIS Pro



### Progression



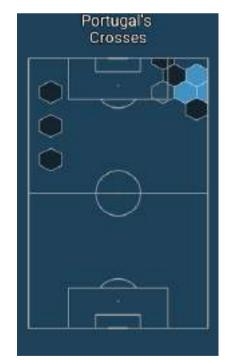





	Hungary	Port
Passes	325	71
Accurate passes	259	63
Accurate passes, %	80%	89
Ball possession, %	32%	68
Entrances on opponent's half	31	7:
Entrances on final third of opponent's half	15	52
Entrances to the opponent's box	5	20
Crosses	4	20
Crosses accurate	1	5
Accurate crosses, %	25.0%	25.
Corner attacks	0	6
Dribbles	27	30
Dribbles successful	13	1
Successful dribbles, %	<b>48.0%</b>	57.0
Key passes accurate	0	3







TQTAL	FQQTBALL	<b>ENALYSIS</b>
-------	----------	-----------------





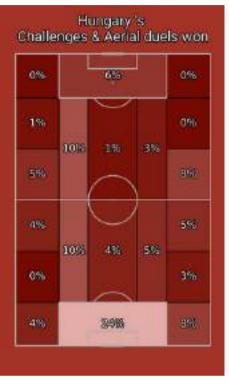
			Minutes played	Passes	Accurate passes	Accurate passes, %	Key passes accurate	Crosses	Crosses accurate	Accurate crosses, %	Dribbles	Dribbles successful
Hungary	Vilmos Tamas Orban	CD	96	28	23	82.1%	٥	0	o	0%	o	0
	Gergo Lovrencsics	RM	96	38	30	78.9%	0	2	1	50%	1	٥
	Endre Botka	CD	96	23	16	69.6%	0	0	0	0%	0	0
	Attila Szalai	CD	96	55	43	78.2%	0	0	0	0%	1	0
	Adam Szalai	F	96	18	12	66.7%	0	0	0	0%	4	2
	Attila Fiola	LM	89	32	29	90.6%	0	0	0	0%	з	1
	Adam Nagy	DM	87	26	21	80.8%	0	0	0	0%	5	з
	Roland Sallai	F	78	13	9	69.2%	0	0	0	0%	3	1
	Laszlo Kleinheisler	см	78	19	17	89.5%	0	1	0	0%	5	3
	Andras Schafer	см	66	17	16	94.1%	0	0	0	0%	3	1
	Loic Nego	см	30	12	9	75.0%	0	0	0	0%	12	1
	Szabolcs Schon	F	17	4	3	75.0%	0	0	0	0%	0	0
	David Miklos Siger	DM	17	6	4	66.7%	o	0	0	0%	1	1
	Roland Varga	см	7	3	1	33.3%	0	1	0	0%	0	0
	Kevin Varga	LM	7	3	2	66.7%	0	0	o	0%	0	0
Portugal	Ruben Dias	CD	96	94	89	94.7%	0	0	0	0%	1	0
	Raphael Guerreiro	LD	96	76	69	90.8%	o	0	o	0%	2	1
	Pepe	CD	96	91	84	92.3%	0	0	0	0%	1	1
	Nelsinho	RD	96	91	78	85.7%	0	6	0	0%	3	з
	Danilo Pereira	DM	96	68	64	94.1%	0	1	1	100%	2	2
	Cristiano Ronaldo	F	96	39	36	92.3%	o	0	0	0%	3	2
	Bruno Fernandes	см	89	38	31	81.6%	0	6	2	33%	3	1
	William	DM	82	64	57	89.1%	1	2	0	0%	0	0
	Diogo Jota	LM	82	37	26	70.3%	1	1	0	0%	4	3
	Bernardo Silva	RM	71	45	37	82.2%	0	4	2	50%	3	1
	Rafa Silva	RM	24	22	20	90.9%	1	0	0	0%	5	2
	Renato Sanches	DM	14	15	13	86.7%	0	0	0	0%	2	1
	Andre Silva	F	14	2	2	100.0%	0	0	0	0%	1	0
	Joso Moutinho	см	6	12	12	100.0%	0	0	0	0%	0	0

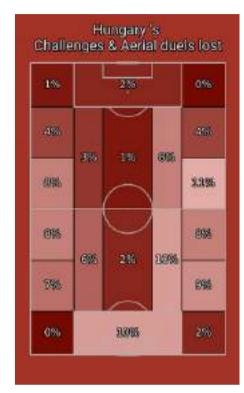




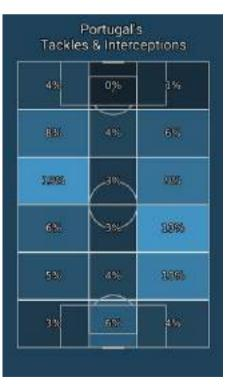


### **Defensive actions**





1%	036	098	
296	0%	198	
2%	28	-245 993	
0%			
3.9%	- 10	2096	
3058	1395	2035	

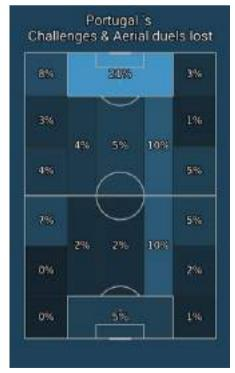



	Hungary	Po
Opponent's xG	3.2	ା
Opponent's xG per shot	0.27	
Air challenges	36	
Air challenges won	18	
Air challenges won, %	50.0%	5
Challenges in defence won, %	50.0%	5
Ball recoveries in opponent's half	4	
Defensive challenges	80	
Defensive challenges won	40	
Pressing efficiency, %	45	
High pressing	6	
High pressing successful	3	
High pressing, %	50.0%	6
Low pressing	5	
Low pressing successful	z	
Low pressing, %	40.0%	5
Opponent's passes per defensive action	7	
Blocked shots	0	



TOTAL FOOTBALL ANALYSIS


Pro







			Minutes played	Air challenges	Air challenges won, %	Ball recoveries	Ball recoveries in opponent's half	Ball interceptions	Defensive challenges	Challenges in defence won, %	Tackles
Hungary	Vilmos Tamas Orban	CD	96	1	100.0%	6	0	6	8	75.0%	4
	Gergo Lovrencsics	RM	96	0	0.0%	0	0	5	6	<mark>5</mark> 0.0%	3
	Endre Botka	CD	96	2	0.0%	7	0	9	15	53.3%	7
	Attila Szalai	CD	96	3	66.7%	5	0	7	7	57.1%	3
	Adam Szalai	F	96	11	63.6%	4	0	2	7	42.9%	з
	Attila Fiola	LM	89	5	40.0%	6	0	4	10	40.0%	3
	Adam Nagy	DM	89	1	100.0%	8	1	4	7	57.1%	6
	Roland Sallai	F	78	6	16.7%	0	0	2	3	33.3%	1
	Laszlo Kleinheisler	см	78	5	60.0%	5	1	з	6	50.0%	2
	Andras Schafer	см	66	2	50.0%	4	1	5	7	42.9%	2
	Loic Nego	см	30	0	0.0%	2	1	1	1	100.0%	1
	Szabolcs Schon	F	17	0	0.0%	0	0	0	1	0.0%	1
	David Miklos Siger	DM	17	0	0.0%	0	0	1	1	0.0%	0
	Roland Varga	см	7	o	0.0%	0	0	0	0	0.0%	0
	Kevin Varga	LM	7	o	0.0%	0	o	o	o	0.0%	0
Portugal	Ruben Dias	CD	96	8	75.0%	11	0	8	9	77.8%	2
	Raphael Guerreiro	LD	96	3	66.7%	3	0	2	8	87.5%	6
	Pepe	CD	96	4	50.0%	9	1	7	8	50.0%	4
	Nelsinho	RD	96	6	33.3%	5	4	з	15	53.3%	8
	Danilo Pereira	DM	96	2	100.0%	5	3	7	10	60.0%	3
	Cristiano Ronaldo	F	96	3	33.3%	0	0	0	1	100.0%	1
	Bruno Fernandes	см	89	1	0.0%	2	2	2	3	66.7%	3
	William	DM	82	4	25.0%	2	2	1	11	36.4%	3
	Diogo Jota	LM	82	3	33.3%	3	2	2	5	20.0%	4
	Bernardo Silva	RM	71	2	50.0%	0	0	1	6	50.0%	5
	Rafa Silva	RM	24	0	0.0%	0	0	0	1	0.0%	1
	Renato Sanches	DM	14	0	0.0%	1	0	o	2	100.0%	1
	Andre Silva	F	14	0	0.0%	1	1	1	0	0.0%	o
	Joao Moutinho	см	6	0	0.0%	1	0	1	1	100.0%	1



Tackles won, %	Blocked shots	Yellow cards
75.0%	0	1
33.3%	0	0
71.4%	0	0
66.7%	0	0
33.3%	0	o
66.7%	0	0
50.0%	0	0
100.0 <mark>%</mark>	0	0
50.0%	0	0
0.0%	0	o
100.0%	0	1
0.0%	0	0
0.0%	0	0
0.0%	0	o
0.0%	0	o
100.0%	0	1
83.3%	0	0
50.0%	0	0
75.0%	0	o
66.7%	0	0
100.0%	0	0
66.7%	0	0
100.0%	0	o
25.0%	0	o
60.0%	0	o
0.0%	1	٥
100.0%	0	o
0.0%	0	0
100.0%	0	0





### Fouls & Errors

Hungary's Fouls and Errors



Portugal's Lost balls zone

30.00

0%

105

3%

10%

0%

3%

0%

Total Football (Analysis

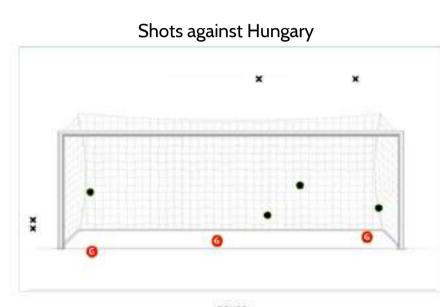
3%

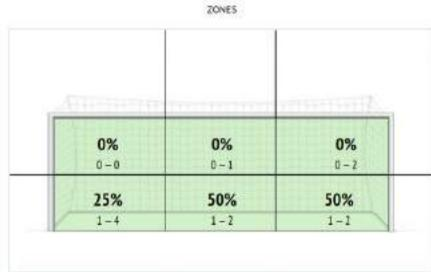
086



			Minutes	Fouls	Lost balls	Lost balls in own half	Offsides		Hungary	Portugal
lungary	Vilmos Tamas Orban	CD	96	1	1	0	0	Fouls	9	13
	Gergo Lovrencsics	RM	96	1	6	4	0	louis		
	Endre Botka	CD	96	0	5	1	0		<i>(</i> <b>-</b>	
	Attila Szalai	CD	96	1	10	4	0	Lost balls	67	65
	Adam Szalai	F	96	2	14	3	1			
	Attila Fiola	LM	89	1	2	2	0	Lost balls in own half	23	6
	Adam Nagy	DM	89	0	4	3	0			
	Reland Sallai	F	79	2	8	3	0	Offsides	2	1
	Laszlo Kleinheisler	СМ	78	o	5	1	0			
	Andras Schafer	см	66	1	2	0	0	Yellow cards	2	1
	Loic Nego	СМ	30	0	1	0	0		-	•
	Szabolcs Schon	F	17	0	2	0	1			
	David Milclos Siger	DM	17	0	3	1	0			
	Roland Varga	см	7	0	.1	0	0			
	Kevin Varga	LM	7	0	0	o	0			
ortugal	Ruben Dias	CD	96	з	5	1	0			
	Raphael Guerreiro	LD	96	0	8	0	0			
	Pepe	CD	96	1	4	0	0			
	Nelsinho	RD	96	1	4	o	0			
	Danilo Pereira	DM	96	3	2	o	0			and the second se
	Cristiano Ronaldo	F	96	0	6	0	1			15th -
	Bruno Fernandes	см	89	1	7	0	0			al the second
	William	DM	82	2	5	2	0			1.50
	Diogo Jota	LM	82	з	6	0	0			
	Bernardo Silva	RM	71	1	7	1	o			A STATE
	Rafa Silva	RM	24	1	6	0	0			
	Renato Sanches	DM	14	0	2	0	0			
	Andre Silva	F	14	0	1	0	0			1. 但不可
	Joao Moutinho	СМ	6	0	0	0	0			ALR/ST

### Goalkeepers

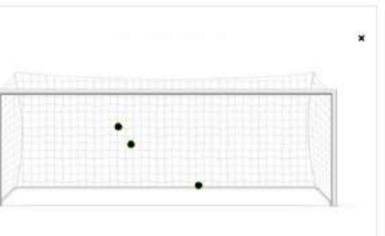




T©TAL F©©TBALL (ANALYSIS Pro

	Peter Gulacsi	Rui Patricio	
Goals conceded	3	0	_
Opponent's shots	12	5	
Opponents' shots on target	7	3	
Shots saved, %	57.1%	100.0%	
Stopped shots, %	0.0%	0.0%	
Close range shots	5	1	×
Close range shots on target	2	1	
%Of Close range shots saved	50.0%	100.0%	_
Mid range shots	6	1	
Mid range shots on target	4	0	
Mid range shots saved, %	100.0%	0.0%	
Long range shots	1	3	-
Long range shots on target	1	2	-
% Of Long Range Shots Saved	100%	100%	

#### Shots against Portugal




ZONES

193		A
0%	0%	0%
0-0	0 - 2	0 - 1
<b>0%</b> 0-1	0%	0%
0-1	0-1	0-0







### Subscribe & follow

totalfootballanalysis.com

@totalanalysis





### TOTAL FOOTBALL ANALYSIS



