
SWEDEN

VS

SLOVAKIA



UEFA Euro 2020 - Fri 18 Jun

Group stage - Group E - Matchday 2 of 3



Emil Forsberg 77'(P)

1 - 0

۲







European Championship 2020 Europe • 18 Giu 2021



How they lined up

4 - 4 - 2 6 10) L. Augustinsson E. Forsberg 24 8 11 A. Ekdal A. sak M. Dan elson 1 • R. Olsen 20) 3 9 V. Lindelöf M. Berg K. Olsson 2 M. Lustig S. Larsson 22

TOTAL FOOTBALL ANALYSIS Pro





1 GKP R. Olsen ('90) 1 GKP M. Dúbravka ('89) 2 DEF M. Lustig ('86) 2 DEF P. Pekarík ('86) 5 DEF L. Šatka ('95) 3 DEF V. Lindelöf ('94) 14 DEF M. Škriniar ('95) 24 DEF M. Danielson ('89) 6 DEF L. Augustinsson ('94) 15 DEF T. Hubočan ('85) 19 MID J. Kucka ('87) 7 MID S. Larsson ('85) 23', 🛩 64' 20 MID K. Olsson ('95) 13 MID P. Hrošovský ('92) 8 MID A. Ekdal ('89) ¥ 88′ 24 DEF M. Koscelník ('95) ⑦ 77', ♥ 90'+3' 10 ATT E. Forsberg ('91) 17 MID M. Hamšík ('87) 9 ATT M. Berg ('86) ✓ 64' 20 MID R. Mak ('91) 8 MID 0. Duda ('94) 11 ATT A. Isak ('99)

SWEDEN: BENCH

16 DEF E. Krafth ('94)	∧ 90' + 3'	16 DEF D. Hancko ('97)
13 MID G. Svensson ('87)	∧ 88'	11 MID L. Bénes ('97)
17 MID V. Claesson ('92)	∧ 64'	7 MID V. Weiss ('89)
22 ATT R. Quaison ('93)	▲ 64'	18 ATT L. Haraslín ('96)
12 GKP K. Johnsson ('90)		21 ATT M. Ďuriš ('88)
23 GKP K. Nordfeldt ('89)		12 GKP D. Kuciak ('85)
14 DEF F. Helander ('93)		23 GKP M. Rodák ('96)
18 DEF P. Jansson ('91)		4 DEF M. Valjent ('95)
15 MID K. Sema ('93)		22 MID S. Lobotka ('94)
21 MID D. Kulusevski ('00)		25 MID J. Hromada ('96)
26 MID J. Cajuste ('99)		6 MID J. Greguš ('91)
		9 ATT R. Boženík ('99)

SLOVAKIA: STARTING · Coach: S. Tarkovic

SLOVAKIA: BENCH

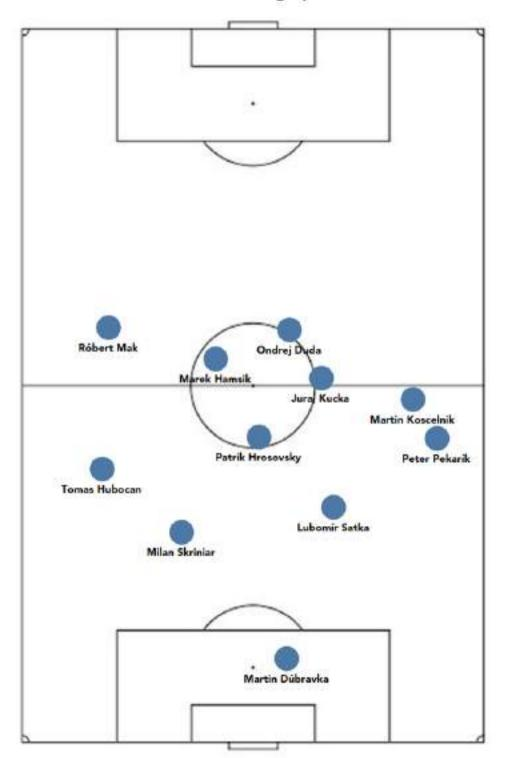


Average positions

Sweden's Average position



	Sweden	Slovakia
Ball possession, %	43%	<mark>56%</mark>
Goals	1	0
xG (Expected goals)	2.10	0.81
Shots	11	8
Shots on target	3	1
Shots on target, %	27%	13%
Yellow cards	1	3
Opponent's passes per defensive action	13	5



Slovakia's Average position

Player heatmaps





Lasting Augustintson Read mode











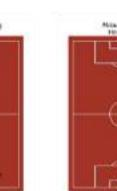


















Decid Distaks etc. Mater

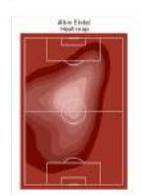













*Only players with more than 5 passes









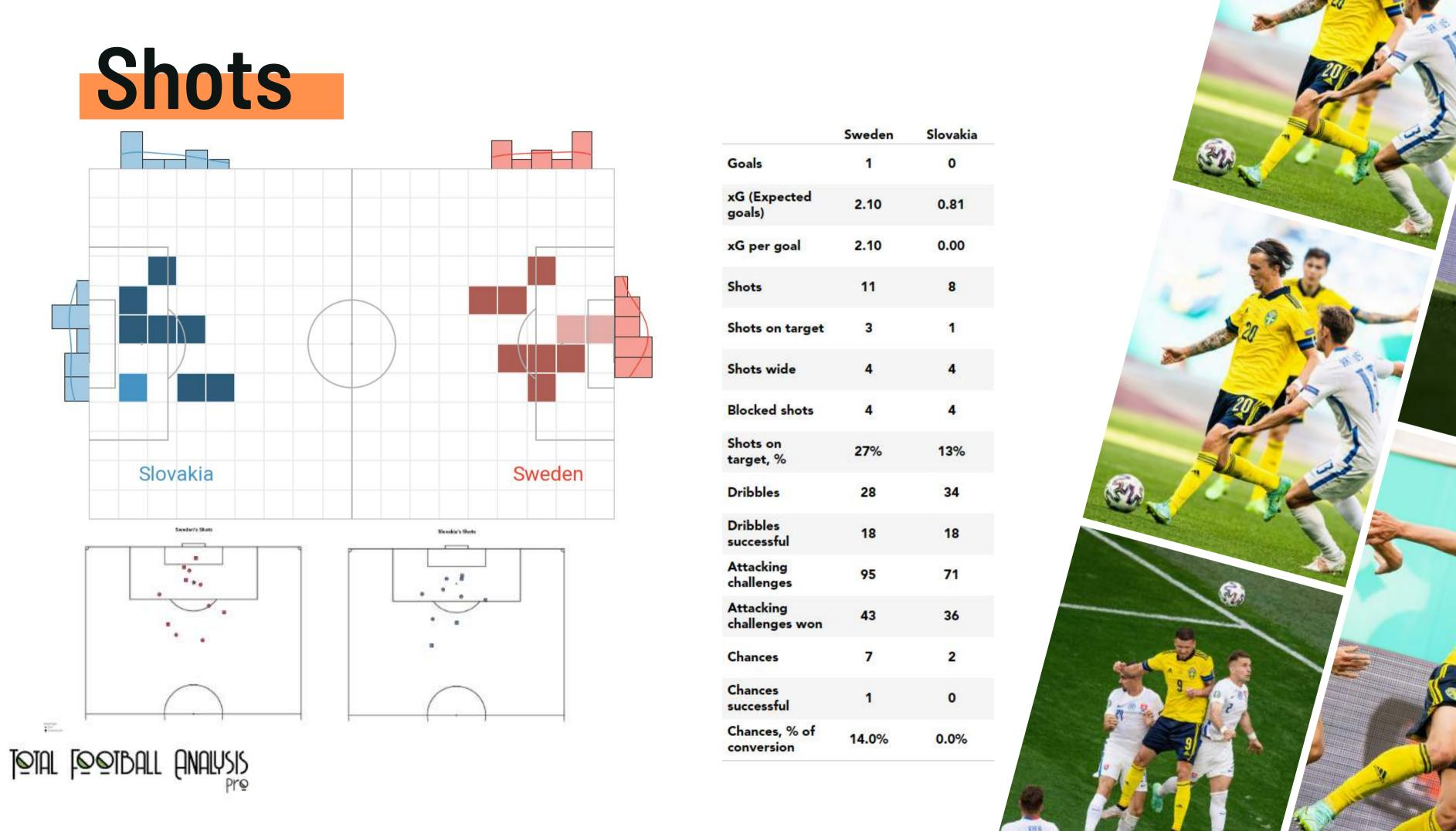




â

 $\overline{}$







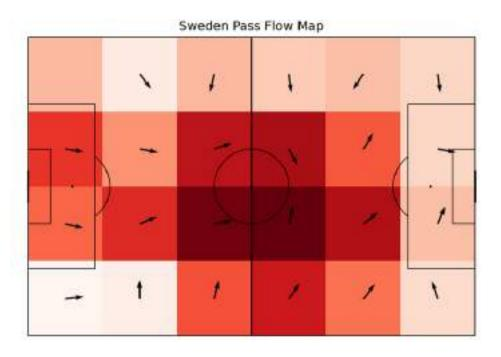
			Minutes played	Goals	xG (Expected goals)	Shots	Shots on target	Shots on target, %	Assists	Expected assists	Chances Created	xG with a player on
Slovakia (Ondrej Duda	CM	97	0	0.04	1	o	0%	0	0.41	0	0.81
	M <mark>ilan Skr</mark> iniar	CD	97	0	0	0	0	0%	0	0.02	0	0.81
D	Martin Koscelnik	RM	97	0	0	0	0	0%	0	0	1	0.81
L	Lubomir Satka	CD	97	0	0	0	0	0%	0	0.12	0	0.81
	Juraj Kucka	DM	97	0	0.36	8 4 %	1	25%	0	0	0	0.81
1	Fomas Hubocan	LM	85	0	0	0	0	0%	0	0.12	0	0.42
	Patrik Hrosovsky	DM	85	0	0	0	0	0%	0	0	0	0.42
5	Robert Mak	СМ	76	0	0	0	0	0%	0	0	0	0.42
P	Marek Hamsik	F	76	0	0.04	1	0	0%	0	0.26	1	0.42
,	Peter Pekarik	CD	65	0	0	0	0	0%	0	0.04	0	0.42
L	Lukas Haraslin	RM	31	0	0	0	0	0%	0	0.05	0	0.39
N	Vladimir Weiss	LM	20	0	0.05	1	0	0%	0	0	0	0.39
L	Laszlo Benes	CM	20	0	0	0	0	0%	0	0	0	0.39
P	Michal Duris	F	11	0	0	0	0	0%	0	0	0	0.39
c	David Hancko	LD	.11	0	0.32	2	0	0%	0	0	0	0.39
Sweden V	Victor Lindelof	CD	97	0	0	0	0	0%	0	0.16	0	1.3
5	Sebastian Larsson	RM	97	0	0.03	1	0	0%	0	0.98	2	1.3
D	Mikael Lustig	RD	97	0	0.21	1	0	0%	0	0.23	1	1.3
P	Marcus Danielsson	CD	97	0	0.38	1	0	0%	0	0	o	1.3
,	Alexander Isak	F	97	0	0.4	4	1	25%	0	0.51	4	1.3
	Emil Forsberg	LM	93	1	0.78	2	1	50%	0	0.16	0	1.3
	Ludwig Lugustinsson	LD	88	0	0.13	1	1	100%	0	0	0	1.3
	Albin Ekdal	DM	88	0	o	0	o	0%	0	0	0	1.3
D	M <mark>.</mark> Berg	F	64	0	0	0	0	0%	0	0	0	0.91
,	K. Olsson	DM	64	0	0	0	0	0%	0	0	0	0.91
•	V. Claesson	RM	32	0	0.12	1	0	0%	0	0	0	0.39
5	Robin Quaison	F	32	0	0	0	0	0%	0	0	0	0.39
F	P. Bengtsson	LD	8	0	0	0	0	0%	0	0	0	0
c	Gustav Svensson	DM	8	0	0	0	0	0%	0	0	0	0
	Emil Krafth	LM	3	0	0	0	0	0%	0	0	0	0





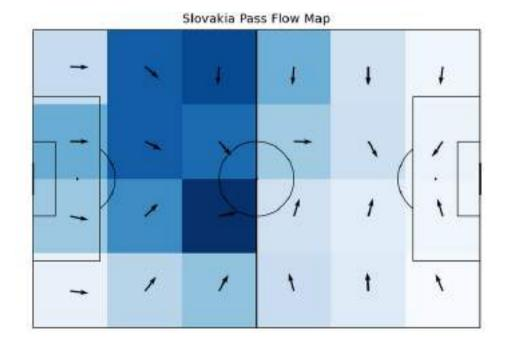


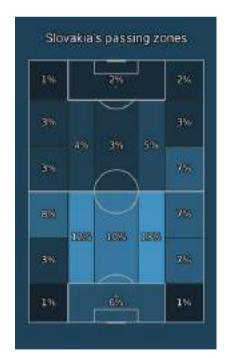
Pass flow



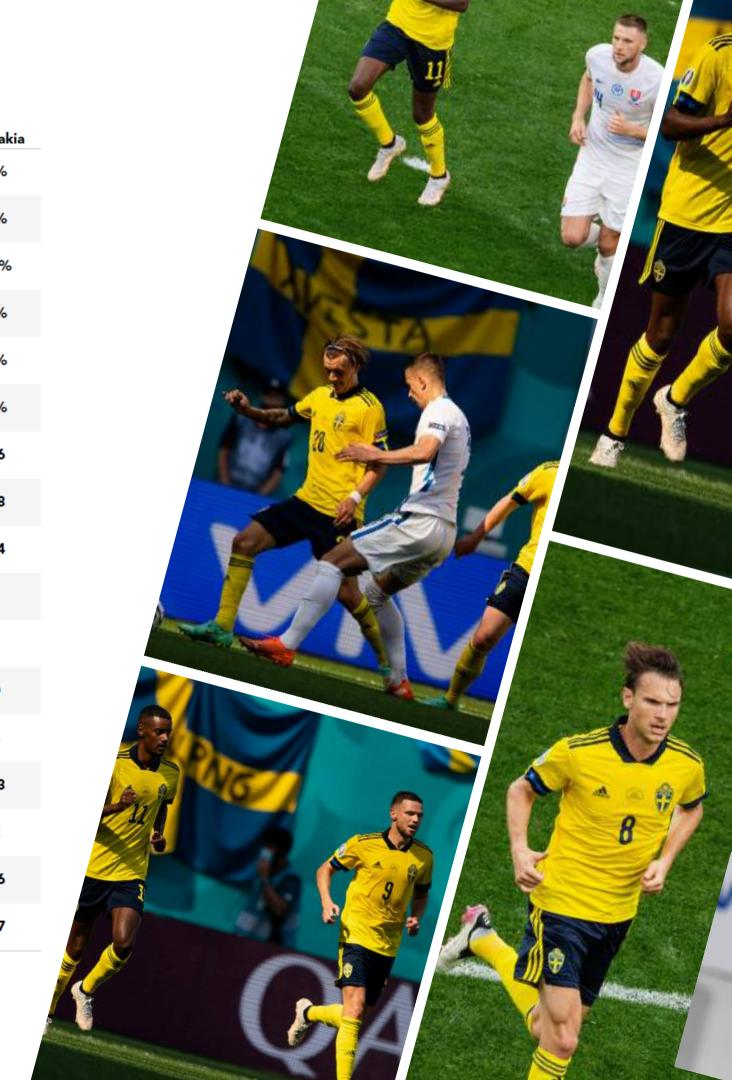
310		196	1	286
363				416
778	285	1296	065	48
7 25	015	-	195	199
28	10000	1.095	0.98	1%
aw.	Γ.	1.858		056

	Sweden	Sloval
% Of Efficiency For Counterattacks	20%	0%
% Of Efficiency For Positional Attacks	10%	4%
% Of Efficiency For Set-Piece Attacks	36%	63%
Efficiency for attacks through the central zone, %	17 %	6 %
Efficiency for attacks through the left flank, %	4%	7 %
Efficiency for attacks through the right flank, %	13%	0%
Attacks - center	23	16
Attacks - right side	16	28
Left-side attacks	25	14
Attacks with shots - center	4	1
Attacks with shots - left side	1	1
Attacks with shots - right side	2	0
Attacks with shots - Set pieces attacks	4	5
Positional attacks	59	53
Positional attacks with shots	6	2
Building-ups	29	46
Building-ups without pressing	19	27






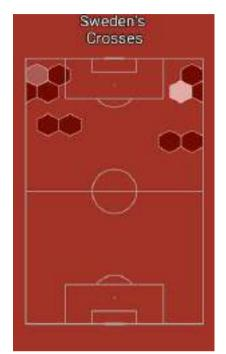
Total Football Analysis



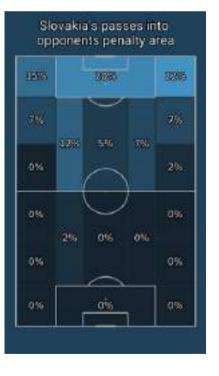
Progression



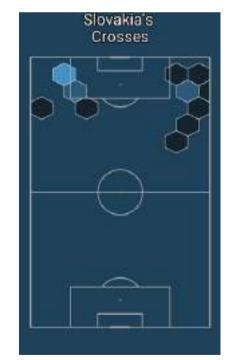




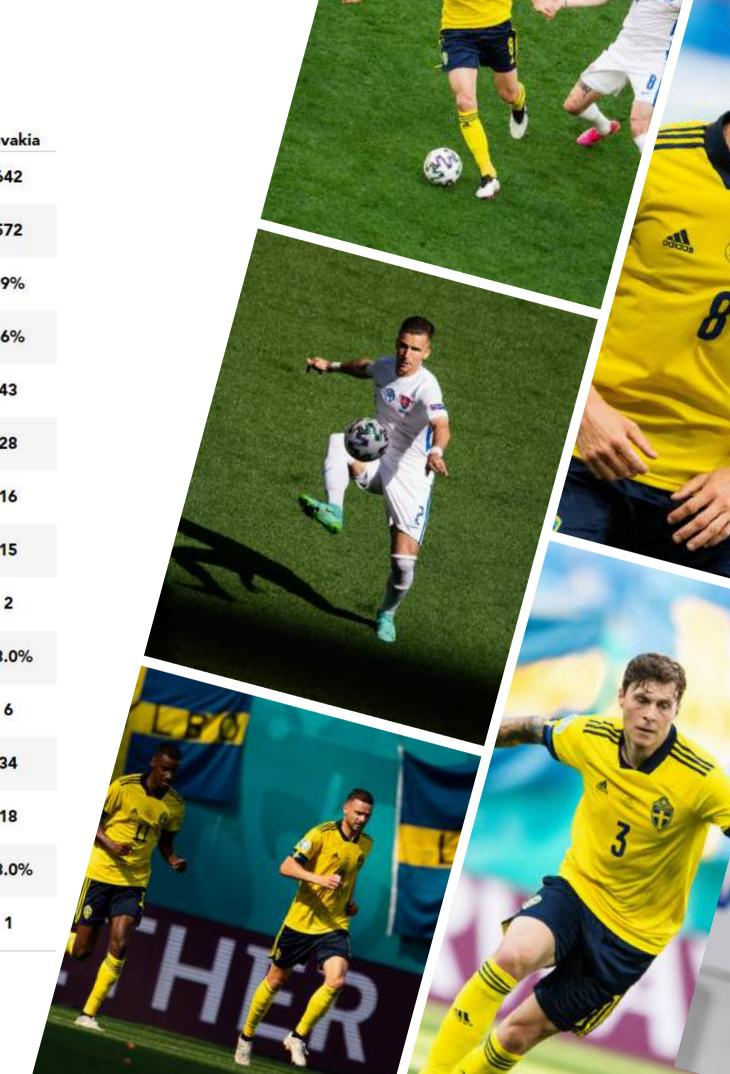
	Sweden	Slov
Passes	470	64
Accurate passes	411	57
Accurate passes, %	87%	89
Ball possession, %	<mark>4</mark> 3%	56
Entrances on opponent's half	53	4
Entrances on final third of opponent's half	40	2
Entrances to the opponent's box	17	1
Crosses	14	1
Crosses accurate	5	2
Accurate crosses, %	<mark>36.0%</mark>	13.
Corner attacks	7	6
Dribbles	28	34
Dribbles successful	18	1
Successful dribbles, %	<mark>64.0</mark> %	53.
Key passes accurate	2	1







TQTAL	FQQTBALL	ENALYSIS
-------	----------	-----------------





			Minutes played	Passes	Accurate passes	Accurate passes, %	Key passes accurate	Crosses	Crosses accurate	Accurate crosses, %	Dribbles	Dribbles successful
Slovakia	Ondrej Duda	СМ	97	41	35	85.4%	0	1	0	0%	4	2
	Milan Skriniar	CD	97	85	81	95.3%	٥	0	0	0%	1	0
	Martin Koscelnik	RM	97	39	33	84.6%	1	5	2	40%	8	3
	Lubomir Satka	CD	97	101	98	97.0%	0	0	0	0%	1	0
	Juraj Kucka	DM	97	49	39	79.6%	0	0	0	0%	9	6
	Tomas Hubocan	LM	85	55	50	90.9%	0	2	0	0%	1	1
	Patrik Hrosovsky	DM	85	51	44	86.3%	O	0	0	0%	2	2
	Robert Mak	СМ	76	22	19	81.8%	0	1	0	0%	3	2
	Marek Hamsik	F	76	54	48	88.9%	0	2	0	0%	1	0
	Peter Pekarik	CD	65	61	56	91.8%	0	1	0	0%	o	0
	Lukas Haraslin	RM	31	12	10	83.3%	0	1	0	0%	2	1
	Vladimir Weiss	LM	20	13	11	84.6%	0	1	0	0%	1	0
	Laszlo Benes	СМ	20	13	11	84.6%	0	1	0	0%	0	0
	Michal Duris	F	11	1	1	100.0%	0	0	0	0%	0	0
	David Hancko	LD	11	11	8	72.7%	0	0	0	0%	0	0
Sweden	Victor Lindelof	CD	97	72	71	98.6%	0	0	0	0%	2	1
	Sebastian Larsson	RM	97	41	36	87.8%	0	4	2	50%	0	0
	Mikael Lustig	RD	97	47	40	85.1%	0	2	1	50%	0	0
	Marcus Danielsson	CD	97	58	52	89.7%	0	0	0	0%	1	1
	Alexander Isak	F	97	23	20	87.0%	2	1	0	0%	12	8
	Emil Forsberg	LM	93	51	44	86.3%	0	0	o	0%	7	4
	Ludwig Augustinsson	LD	88	44	33	75.0%	0	6	2	33%	1	1
	Albin Ekdal	DM	88	37	36	97.3%	0	0	0	0%	2	0
	M. Berg	F	64	19	12	63.2%	0	0	0	0%	0	0
	K. Olsson	DM	64	41	37	90.2%	0	1	0	0%	0	0
	V. Claesson	RM	32	6	5	83.3%	0	0	o	0%	1	1
	Robin Quaison	F	32	4	3	75.0%	0	0	o	0%	2	2
	P. Bengtsson	LD	8	3	2	66.7%	0	0	0	0%	0	0
	Gustav Svensson	DM	8	0	0	0.0%	o	0	0	0%	0	0
	Emil Krafth	LM	3	0	0	0.0%	0	o	0	0%	0	0

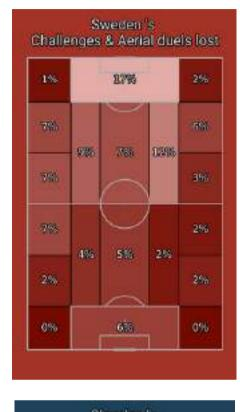


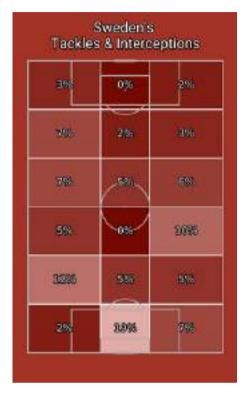


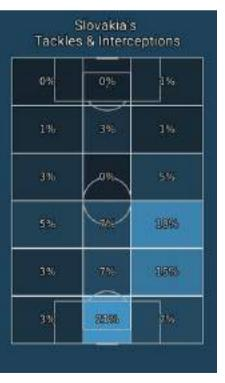


Defensive actions







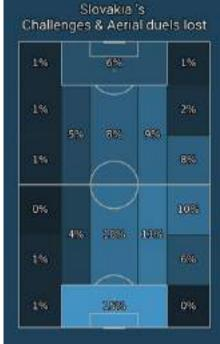


	Sweden	Slo
Opponent's xG	0.81	
Opponent's xG per shot	0.09	0
Air challenges	58	
Air challenges won	23	
Air challenges won, %	40.0%	6
Challenges in defence won, %	49.0%	5
Ball recoveries in opponent's half	7	
Defensive challenges	71	
Defensive challenges won	35	
Pressing efficiency, %	37	
High pressing	10	
High pressing successful	4	
High pressing, %	40.0%	4
Low pressing	9	
Low pressing successful	3	
Low pressing, %	33.0%	0
Opponent's passes per defensive action	13	
Blocked shots	4	



TOTAL FOOTBALL ANALYSIS

Pro







			Minutes played	Air challenges	Air challenges won, %	Ball recoveries	Ball recoveries in opponent's half	Ball interceptions	Defensive challenges	Challenges in defence won, %	Tackles
Slovakia	Ondrej Duda	СМ	97	4	25.0%	3	1	3	10	40.0%	4
	Milan Skriniar	CD	97	10	80.0%	9	0	7	9	88.9%	2
	Martin Koscelnik	RM	97	6	33.3%	4	2	5	12	41.7%	4
	Lubomir Satka	CD	97	9	66.7%	2	0	8	12	58.3%	2
	Juraj Kucka	DM	97	9	66.7%	2	0	2	17	47.1%	9
	Tomas Hubocan	LM	85	6	66.7%	7	1	5	9	55.6%	0
	Patrik Hrosovsky	DM	85	3	33.3%	3	0	3	9	33.3%	4
	Robert Mak	см	76	2	0.0%	0	0	1	0	0.0%	0
	Marek Hamsik	F	76	1	100.0%	2	0	o	2	100.0%	1
	Peter Pekarik	CD	65	2	100.0%	1	0	2	6	83.3%	2
	Lukas Haraslin	RM	31	1	100.0%	1	0	1	3	66.7%	2
	Vladimir Weiss	LM	20	0	0.0%	0	0	0	1	0.0%	1
	Laszlo Benes	см	20	1	100.0%	0	0	1	0	0.0%	0
	Michal Duris	F	11	2	0.0%	0	0	0	1	0.0%	0
	David Hancko	LD	11	1	100.0%	3	0	1	2	100.0%	1
Sweden	Victor Lindelof	CD	97	3	100.0%	5	0	7	6	100.0%	2
	Sebastian Larsson	RM	97	2	0.0%	1	0	2	5	40.0%	4
	Mikael Lustig	RD	97	8	50.0%	3	1	10	8	50.0%	4
	Marcus Danielsson	CD	97	9	77.8%	10	0	9	10	70.0%	2
	Alexander Isak	F	97	10	40.0%	2	2	2	2	0.0%	1
	Emil Forsberg	LM	93	2	0.0%	0	0	4	5	40.0%	3
	Ludwig	LD	88	4	50.0%	4	0	1	8	87.5%	4
	Augustinsson Albin Ekdal	DM	88	4	50.0%	4	2	5	13	38.5%	9
	M. Berg	F	64	9	11.1%	0	0	1	5	0.0%	2
	K. Olsson	DM	64	0	0.0%	2	0	3	3	0.0%	2
	V. Claesson	RM	32	2	0.0%	2	1	1	1	100.0%	1
	Robin Quaison	F	32	4	0.0%	0	0	0	3	0.0%	2
	P. Bengtsson	LD	8	1	0.0%	1	1	1	1	0.0%	0
	Gustav Svensson	DM	8	0	0.0%	0		1	1	100.0%	0
	Emil Krafth	LM	3	0	0.0%	1	0	2	0	0.0%	0



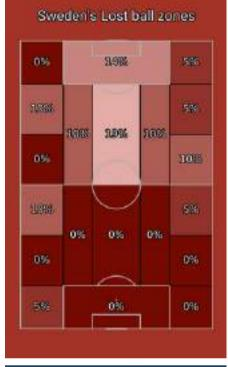
Tackles won, %	Blocked shots	Yellow cards
25.0%	0	1
100.0%	0	0
25.0%	0	o
50.0%	0	0
33.3%	- 1 5	0
0.0%	0	0
25.0%	0	0
0.0%	0	0
100.0%	0	0
100.0%	0	o
100.0%	0	o
0.0%	1	1
0.0%	0	O
0.0%	0	o
100.0%	2	0
100.0%	0	o
25.0%	1	0
50.0%	0	0
100.0%	0	o
0.0%	2	0
33.3%	0	0
100.0%	0	0
55.6%	0	o
0.0%	0	0
0.0%	0	1
100.0%	1	0
0.0%	0	0
0.0%	0	0
0.0%	0	o
0.0%	0	0





Fouls & Errors

Sweden's Fouls and Err



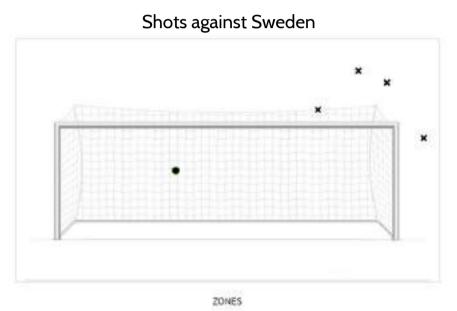


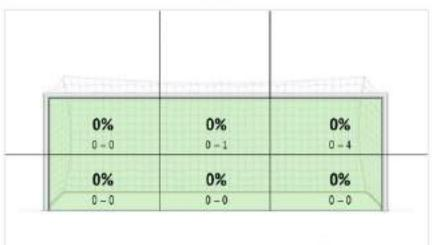
TOTAL FOOTBALL (ANALYSIS

	<u> </u>
SI Foul	ovakia's s and Errors
	\bigcirc

			played	Fouls	Lost balls	own half	Offsides		Sweden	Slovaki
šlovakia	Ondrej Duda	CM	97	0	9	2	0	-11.20		
	Milan Skriniar	CD	97	0	2	2	0	Fouls	16	7
	Martin Koscelnik	RM	97	2	8	1	0			
	Lubomir Satka	CD	97	0	0	0	0	Lost balls	50	51
	Juraj Kucka	DΜ	97	1	9	2	2			
	Tomas Hubocan	LM	85	1	2	2	0	Lost balls in own half	7	12
	Patrik Hrosovsky	DM	85	0	5	1	0			
	Robert Mak	см	76	0	2	1	0	0// 11		
	Marek Hamsik	F	76	0	з	0	0	Offsides	1	3
	Peter Pekarik	CD	65	0	0	0	0	100 C		
	Lukas Haraslin	RM	31	0	3	0	1	Yellow cards	1	3
	Vladimir Weiss	LM	20	1	1	0	0			
	Laszlo Benes	см	20	0	1	0	0			
	Michal Duris	F	11	0	1	0	0			
	David Hancko	LD	11	0	2	0	o			
Sweden	Victor Lindelof	CD	97	0	2	0	0			
	Sebastian Larsson	RM	97	1	2	0	1			
	Mikael Lustig	RD	97	1	3	0	0			
	Marcus Danielsson	CD	97	0	্য	0	0			
	Alexander Isak	F	97	1	10	1	0			
	Emil Forsberg	LM	93	з	6	0	0			
	Ludwig Augustinss.	LD	88	1	4	2	0			
	Albin Ekdal	DM	88	2	3	1	0			
	M. Berg	F	64	2	8	3	0	1		
	K. Olsson	DM	64	3	3	0	0			
	V. Claesson	RM	32	1	1	0	0			
	Robin Quaison	F	32	0	5	0	0			100
	P. Bengtsson	LD	8	1	1	0	0			A
	Gustav Svensson	DM	8	0	0	0	0			
	Emil Krafth	LM	3	0	0	0	0			74

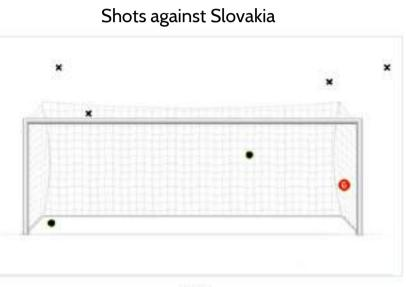
Goalkeepers





T©TAL F©©TBALL (ANALYSIS Pr©

	Robin Olsen	Martin Dubravka
Goals conceded	0	1
Opponent's shots	9	11
Opponents' shots on target	1	3
Shots saved, %	100.0%	66.7 %
Stopped shots, %	0.0%	0.0%
Close range shots	5	8
Close range shots on target	0	1
%Of Close range shots saved		100.0%
Mid range shots	2	2
Mid range shots on target	1	2
Mid range shots saved, %	100.0%	100.0%
Long range shots	2	1
Long range shots on target	0	0
% Of Long Range Shots Saved	0%	0%





ZONES

mini	Hummen	diment.
0% 0 - 2	0%	0% 0-3
- 2	0 - 0	0 - 3
)%	0%	100%
-1	0-0	1-1





Subscribe & follow

totalfootballanalysis.com

@totalanalysis





TOTAL FOOTBALL ANALYSIS



