# ENGLAND

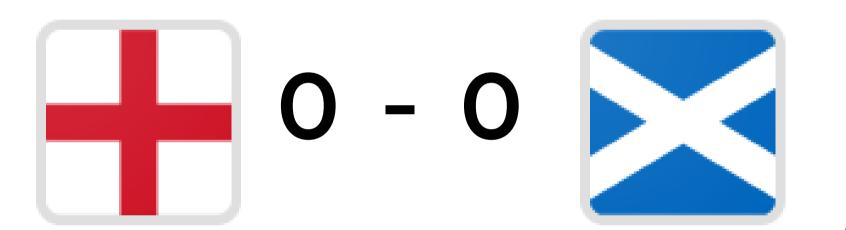
VS

## SCOTLAND



#### UEFA Euro 2020 - Fri 18 Jun

Group stage - Group D - Matchday 2 of 3







European Championship 2020 Europe • 18 Giu 2021 • Referee: Antonio Mateu







TOTAL FOOTBALL ANALYSIS Pro

7 11





#### ENGLAND: STARTING • Coach: G. Southgate

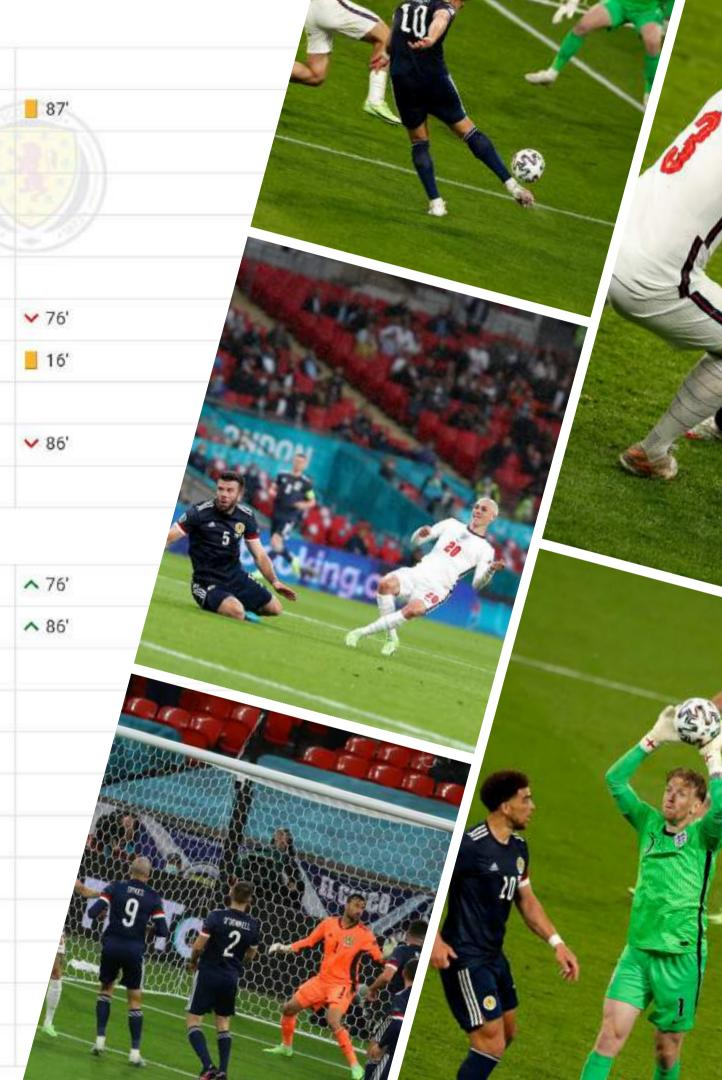
1 GKP	J. Pickford ('94)		
24 DEF	R. James ('99)		
5 DEF	J. Stones ('94)		
15 DEF	T. Mings ('93)		
3 DEF	L. Shaw ('95)		
14 MID	K. Phillips ('95)		
4 MID	D. Rice ('99)		
20 MID	P. Foden ('00)	✓ 63'	
19 MID	M. Mount ('99)		
10 ATT	R. Sterling ('94)		
9 ATT	H. Kane ('93)	✓ 74'	

#### ENGLAND: BENCH

7 MID	J. Grealish ('95)	∧ 63'	17 MID	S. Armstrong ('9
11 ATT	M. Rashford ('97)	∧ 74'	19 ATT	K. Nisbet ('97)
13 GKP	A. Ramsdale ('98)		12 GKP	C. Gordon ('82)
23 GKP	S. Johnstone ('93)		21 GKP	J. McLaughlin ('
12 DEF	K. Trippier ('90)		16 DEF	L. Cooper ('91)
16 DEF	C. Coady ('93)		22 DEF	N. Patterson ('0'
21 DEF	B. Chilwell ('96)		24 DEF	J. Hendry ('95)
6 DEF	H. Maguire ('93)		26 DEF	S. McKenna ('96
17 MID	J. Sancho ('00)		11 MID	R. Christie ('95)
26 MID	J. Bellingham ('03)		14 MID	J. Fleck ('91)
8 MID	J. Henderson ('90)		20 MID	R. Fraser ('94)
18 ATT	D. Calvert-Lewin ('97)		25 MID	J. Forrest ('91)

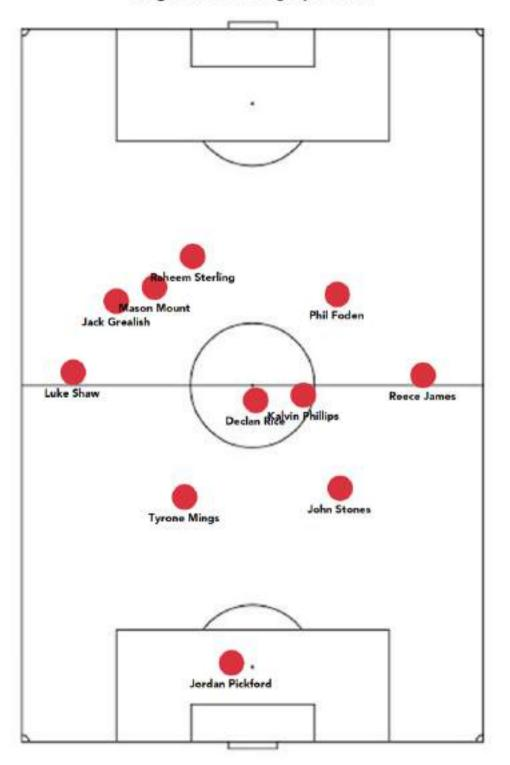
#### SCOTLAND: STARTING . Coach: S. Clarke

1	GKP	D. Marshall ('85)
2	DEF	S. O'Donnell ('92)
4	MID	S. McTominay ('96)
5	DEF	G. Hanley ('91)
6	DEF	K. Tierney ('97)
3	DEF	A. Robertson ('94)
23	MID	B. Gilmour ('01)
7	MID	J. McGinn ('94)
8	MID	C. McGregor ('93)
10	ATT	C. Adams ('96)
9	ATT	L. Dykes ('95)
SCOT	TLAND:	BENCH
17	MID	S. Armstrong ('92)
19	ATT	K. Nisbet ('97)
12	GKP	C. Gordon ('82)
21	GKP	J. McLaughlin ('87)
16	DEF	L. Cooper ('91)
22	DEF	N. Patterson ('01)
24	DEF	J. Hendry ('95)
26	DEF	S. McKenna ('96)
11	MID	R. Christie ('95)
14	MID	J. Fleck ('91)
20	MID	R. Fraser ('94)
25	MID	J. Forrest ('91)

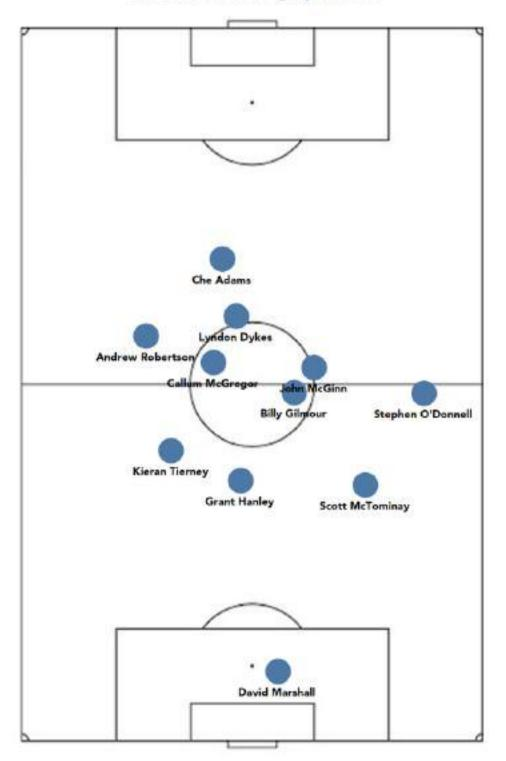


### Average positions

England's Average position



	England	Scotland
Ball possession, %	61%	<b>39</b> %
Goals	0	0
xG (Expected goals)	1.01	1.19
Shots	8	10
Shots on target	1	1
Shots on target, %	13%	<mark>10</mark> %
Yellow cards	0	2
Opponent's passes per defensive action	6	9



Scotland's Average position

### **Player heatmaps**

Read map











Fiestmap

Ruhawis Starting Heat map





Phil Fosters Head map







Shight Americanij

 $\odot$ 

Keres Terriey Heat resp

 $\bigcirc$ 







Stephen Geroid O'Desnot Real reac

 $\ominus$ 





\*Only players with more than 5 passes

Scott McReminey Head 1000






Billy Giescan Heat map





London Bykes





Andrew Robertson





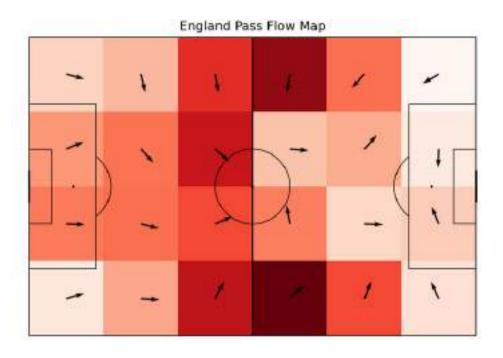




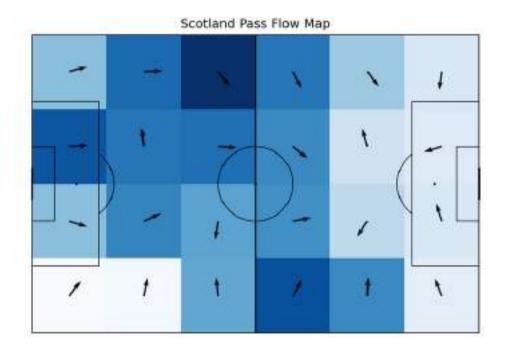
			Minutes played	Goals	xG (Expected goals)	Shots	Shots on target	Shots on target, %	Assists	Expected assists	Chances Created	xG with a player on
England	Tyrone Mings	CD	92	o	0	0	0	0%	0	0	0	1.01
	Reece James	RD	92	0	0.12	1	0	0%	0	0.1	1	1.01
	Raheem Sterling	LM	92	o	O	0	0	0%	0	0.4	2	1.01
	Mason Mount	см	92	0	0.46	3	1	33%	0	0.33	2	1.01
	Luke Shaw	LD	92	0	0.03	21	0	0%	0	0.03	0	1.01
	Kalvin Phillips	DM	92	0	0	0	0	0%	0	0	0	1.01
	John Stones	CD	92	0	0.28	1	0	0%	0	0	0	1.01
	Declan Rice	DM	92	0	0	0	0	0%	0	0.1	0	1.01
	Harry Kane	F	74	0	0.1	1	0	0%	0	0.12	0	1.01
	Phil Foden	RM	63	0	0.02	- <b>1</b>	0	0%	0	0.04	0	0.98
	Jack Grealish	LM	29	0	0	0	0	0%	0	0.03	0	0.03
	Marcus Rashford	F	18	0	0	0	0	0%	0	0	0	0
Scotland	Scott McTominay	CD	92	0	0	0	0	0%	0	0	0	1.19
	5. O'Donnell	RM	92	0	0.1	1	1	100%	0	0.46	2	1.19
	Lyndon Dykes	F	92	o	0.37	2	1	50%	0	0	1	1.19
	Kieran Tierney	CD	92	0	0.02	1	0	0%	0	0.23	0	1.19
	John McGinn	СМ	92	o	0.02	1	0	0%	0	0.21	0	1.19
	Grant Hanley	CD	92	0	0	0	0	0%	0	0	o	1.19
	C. McGregor	DM	92	0	0	o	0	0%	0	0.02	0	1. <mark>1</mark> 9
	Andrew Robertson	LM	92	0	0	0	0	0%	0	0.34	0	1.19
	Che Adams	F	85	o	0.68	5	1	20%	0	0.02	1	1.19
	Billy Gilmour	DM	76	0	0	0	0	0%	0	0.42	0	1.02
	Stuart Armstrong	см	16	o	0	0	0	0%	0	0	0	0.17
	Kevin Nisbet	F	6	0	0	0	o	0%	0	0	o	0



#### Pass flow



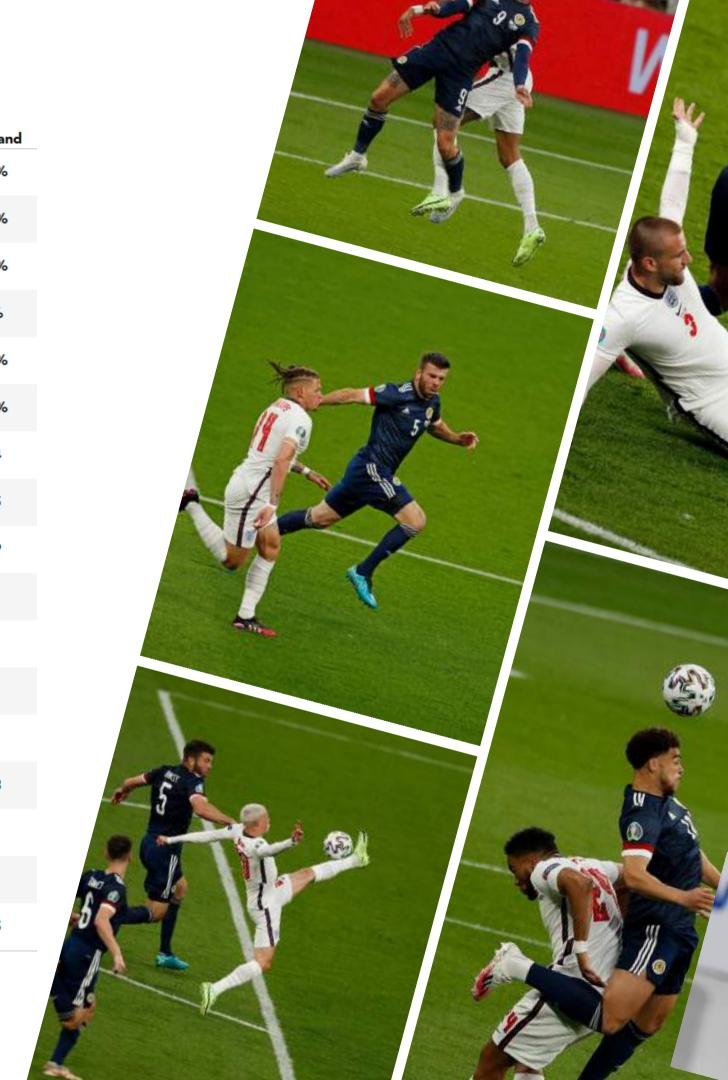
286		196	Ţ	16
353		×		- DRS
205	285	$\sim$	365	894
585	755	1.1956	395	0.59
310			0.00	28
198	Π.	698		155



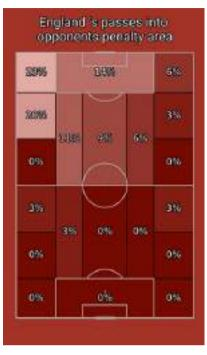
T©TAL F©©TBALL (ANALYSIS Pro

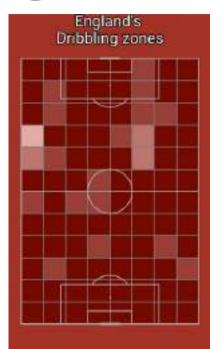
-		1%	1	284
64.			35.	49
de	1955		291 V	5%
ov	755		185	<u>05</u> 5
1%	1.00	0.9%		456
1%		15.		1%

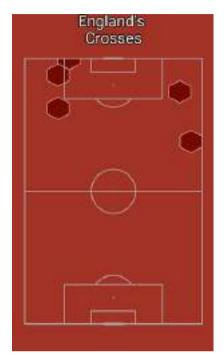
	England	Scotla
% Of Efficiency For Counterattacks	20%	10%
% Of Efficiency For Positional Attacks	<b>9</b> %	10%
% Of Efficiency For Set-Piece Attacks	20%	20%
Efficiency for attacks through the central zone, %	0%	4%
Efficiency for attacks through the left flank, %	13%	11%
Efficiency for attacks through the right flank, %	11%	13%
Attacks - center	11	24
Attacks - right side	19	15
Left-side attacks	31	19
Attacks with shots - center	0	1
Attacks with shots - left side	4	2
Attacks with shots - right side	2	2
Attacks with shots - Set pieces attacks	2	2
Positional attacks	56	48
Positional attacks with shots	5	5
Building-ups	41	31
Building-ups without pressing	26	15



### Progression







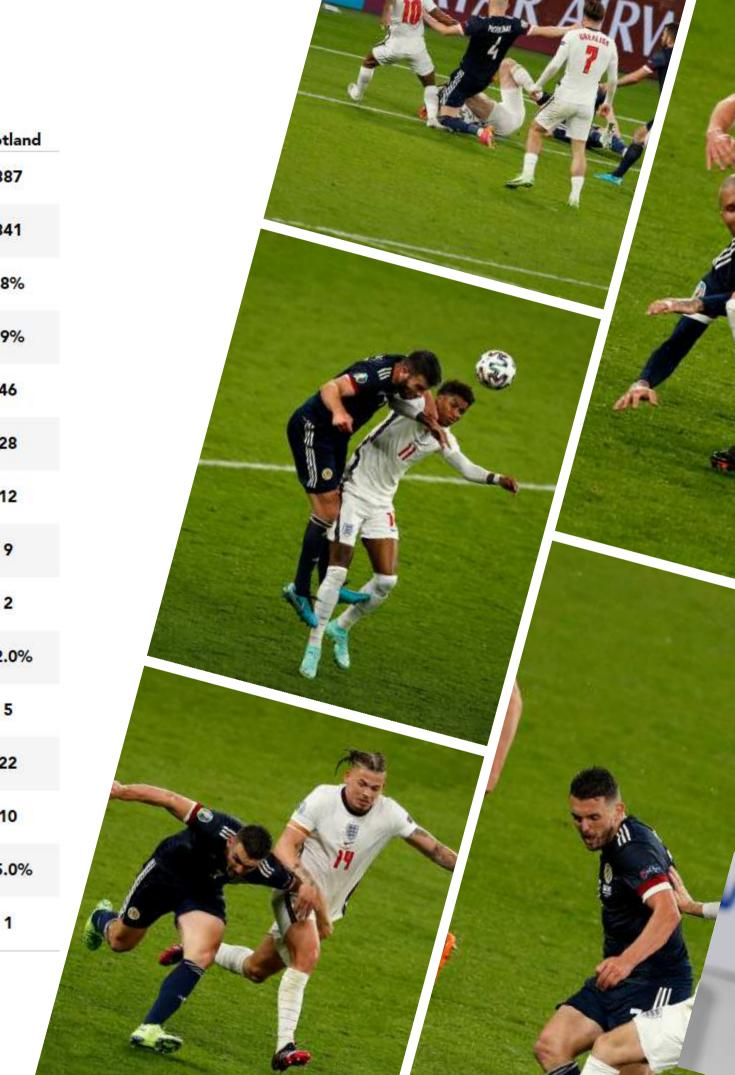
	England	Scot
Passes	585	38
Accurate passes	534	34
Accurate passes, %	91%	88
Ball possession, %	61%	39
Entrances on opponent's half	48	40
Entrances on final third of opponent's half	33	28
Entrances to the opponent's box	17	12
Crosses	5	9
Crosses accurate	0	2
Accurate crosses, %	0.0%	22.0
Corner attacks	6	5
Dribbles	25	22
Dribbles successful	14	10
Successful dribbles, %	56.0%	45.0
Key passes accurate	5	1







TQTAL	FQQTBALL	<b>ENALYSIS</b>
-------	----------	-----------------





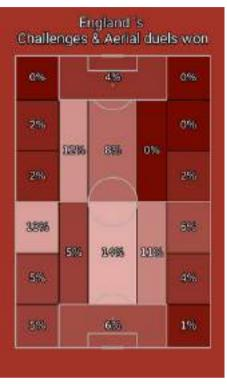
			Minutes played	Passes	Accurate passes	Accurate passes, %	Key passes accurate	Crosses	Crosses accurate	Accurate crosses, %	Dribbles	Dribbles successful
England	Tyrone Mings	CD	92	61	56	91.8%	0	o	0	0%	o	0
	Reece James	RD	92	90	88	97.8%	1	1	0	0%	0	0
	Raheem Sterling	LM	92	25	24	96.0%	2	0	0	0%	5	1
	Mason Mount	см	92	45	37	82.2%	2	2	0	0%	7	5
	Luke Shaw	LD	92	80	70	87.5%	o	0	0	0%	0	o
	Kalvin Phillips	DM	92	58	52	89.7%	0	0	0	0%	1	0
	John Stones	CD	92	65	63	96.9%	0	0	0	0%	2	0
	Declan Rice	DM	92	65	63	96.9%	0	0	0	0%	1	0
	Harry Kane	F	74	12	9	75.0%	0	o	0	0%	1	1
	Phil Foden	RM	63	31	26	83.9%	0	1	0	0%	4	з
	Jack Grealish	LM	29	16	14	87.5%	0	1	0	0%	4	4
	Marcus Rashford	F	18	6	6	100.0%	0	0	0	0%	٥	0
Scotland	Scott McTominay	CD	92	41	36	87.8%	0	0	0	0%	4	3
	S. O'Donnell	RM	92	35	32	91.4%	1	1	0	0%	1	1
	Lyndon Dykes	F	92	17	10	58.8%	0	0	0	0%	з	0
	Kieran Tierney	CD	92	43	38	89.4%	D	1	1	100%	o	0
	John McGinn	см	92	23	21	91.3%	0	0	0	0%	6	4
	Grant Hanley	CD	92	36	32	88.9%	0	0	0	0%	1	0
	C. McGregor	DM	92	38	36	94.7%	0	1	0	0%	4	1
	Andrew Robertson	LM	92	47	38	80.9%	0	6	1	17%	0	0
	Che Adams	F	85	23	21	91.3%	0	0	0	0%	1	1
	Billy Gilmour	DM	76	45	41	91. <u>1%</u>	0	0	0	0%	1	0
	Stuart Armstrong	см	16	7	6	85.7%	0	0	0	0%	1	0
	Kevin Nisbet	F	6	2	2	100.0%	0	0	0	0%	0	0







### **Defensive actions**



Scotland is

Challenges & Aerial duels won

.2%

2755

T©TAL F©©TBALL (ANALYSIS Pr©

05

196

0%

1500

1085

0%

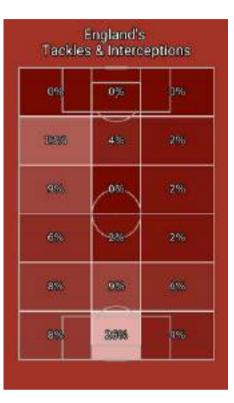
2%

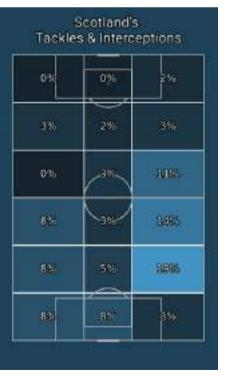
2%

1%

185		1395			
795				09	
395	- 0.016	755	63	59	
3%		$\bigcirc$		59	
4%)	C95	316	998	29	
0%		615		0%	

1%		56	_	0 <b>4</b> 95
-	105	5.086	586	486
596)				175
16	-	$\bigcirc$	1	5%
*	296	78:	108	1996
756		39%		0%





	England	Sco
Opponent's xG	1.19	1
Opponent's xG per shot	0.12	C
Air challenges	51	
Air challenges won	28	
Air challenges won, %	55.0%	4
Challenges in defence won, %	59.0%	64
Ball recoveries in opponent's half	7	
Defensive challenges	76	
Defensive challenges won	45	
Pressing efficiency, %	44	
High pressing	7	
High pressing successful	4	
High pressing, %	57.0%	29
Low pressing	9	
Low pressing successful	3	
Low pressing, %	33.0%	0
Opponent's passes per defensive action	6	
Blocked shots	2	





			Minutes played	Air challenges	Air challenges won, %	Ball recoveries	Ball recoveries in opponent's half	Ball interceptions	Defensive challenges	Challenges in defence won, %	Tackles
England	Tyrone Mings	CD	92	7	85.7%	6	1	8	13	76.9%	1
	Reece James	RD	92	3	33.3%	6	0	з	8	62.5%	1
	Raheem Sterling	LM	92	1	0.0%	2	2	o	5	60.0%	4
	Mason Mount	см	92	2	50.0%	3	2	1	8	62.5%	6
	Luke Shaw	LD	92	6	66.7%	3	0	2	9	66.7%	з
	Kalvin Phillips	DM	92	5	100.0%	5	1	2	9	77.8%	5
	John Stones	CD	92	8	37.5%	6	0	7	8	37.5%	0
	Declan Rice	DM	92	7	42.9%	2	1	1	10	40.0%	2
	Harry Kane	F	74	3	0.0%	0	0	o	0	0.0%	0
	Phil Foden	RM	63	4	50.0%	t:	0	1	5	40.0%	0
	Jack Grealish	LM	29	2	100.0%	1	0	1	1	0.0%	1
	Marcus Rashford	F	18	3	33.3%	0	0	0	0	0.0%	0
Scotland	Scott McTominay	CD	92	5	40.0%	6	0	8	8	62.5%	2
	S. O'Donnell	RM	92	2	0.0%	2	0	3	5	60.0%	3
	Lyndon Dykes	F	92	19	42.1%	1	o	٥	4	50.0%	0
	Kieran Tierney	CD	92	4	50.0%	2	1	6	5	40.0%	1
	John McGinn	см	92	4	25.0%	3	1	3	12	58.3%	10
	Grant Hanley	CD	92	7	100. <mark>0</mark> %	9	3	з	12	100.0%	3
	C. McGregor	DM	92	0	0.0%	2	1	з	5	<u>60.0%</u>	з
	Andrew Robertson	LM	92	3	33.3%	2	0	2	4	75.0%	1
	Che Adams	F	85	3	33.3%	3	1	1	2	100.0%	2
	Billy Gilmour	DM	76	2	0.0%	2	0	1	11	36.4%	8
	Stuart Armstrong	см	16	1	0.0%	o	o	o	o	0.0%	0
	Kevin Nisbet	F	6	1	100.0%	0	0	0	0	0.0%	0



Tackles won, %	Blocked shots	Yellow cards	
0.0%	0	0	
0.0%	0	0	
75.0%	0	o	
50.0%	1	o	
66.7%	0	0	
80.0%	0	o	
0.0%	0	0	
50.0%	0	0	
0.0%	1	o	
0.0%	0	o	
0.0%	0	0	
0.0%	0	o	
50.0%	0	0	
33.3%	0	1	
0.0%	1	o	
0.0%	0	o	
60.0%	1	1	
100.0%	0	o	
66.7%	0	0	
100.0%	0	o	
100.0%	2	0	
37.5%	0	0	
0.0%	o	o	
0.0%	0	0	
		•	

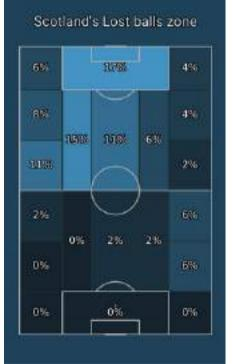




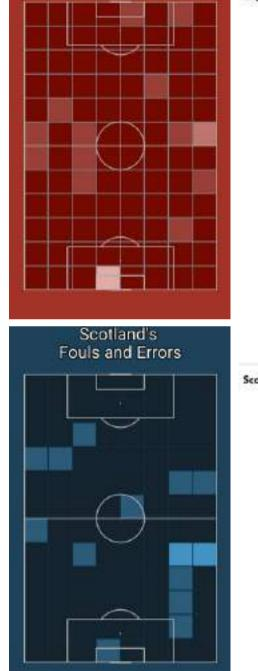
## Fouls & Errors

England's Fouls and Errors



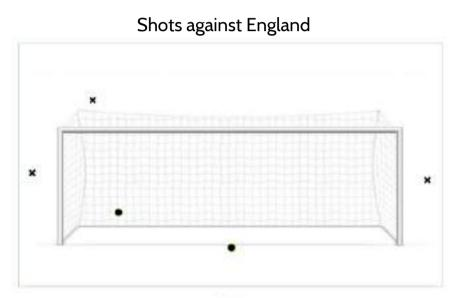


T©TAL F©©TBALL (ANALYSIS Pro

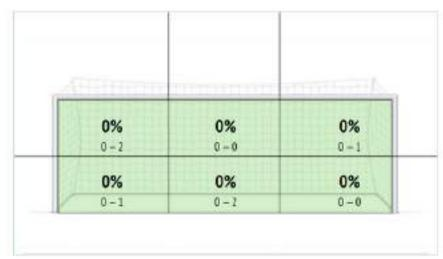


			played	Fouls	Lost balls	Lost balls in own half	Offsides		England	Scotland
England	Tyrone Mings	CD	92	1	2	٥	0	Fouls	14	12
	Reece James	RD	92	0	2	1	0			
	Raheem Sterling	LM	92	2	10	٥	1	Lost balls	53	53
	Mason Mount	см	92	3	5	o	0			
	Luke Shaw	LD	92	1	3	٥	0	Lost balls in own half	10	9
	Kalvin Phillips	DM	92	2	2	0	0	Offsides	3	1
	John Stones	CD	92	1	4	3	0		•	
	Declan Rice	DM	92	1	4	2	0	Yellow cards	0	2
	Harry Kane	۴	74	1	9	2	1			
	Phil Foden	RM	63	2	5	1	1			
	Jack Grealish	LM	29	0	1	o	0			
	Marcus Rashford	F	18	0	3	1	0			
Scotland	Scott McTominay	CD	92	1	3	2	0			
	S. O'Donnell	RM	92	3	3	0	0			
	Lyndon Dykes	F	92	1	15	1	0			
	Kieran Tierney	CD	92	1	4	0	0			
	John McGinn	СМ	92	2	2	1	0			1
	Grant Hanley	CD	92	0	1	0	0			-se-
	C. McGregor	DM	92	1	4	1	o			
	Andrew Robertson	LM	92	1	8	1	0			1
	Che Adams	F	85	1	6	1	o			10
	Billy Gilmour	DM	76	2	з	1	o			-0
	Stuart Armstrong	см	16	٥	2	0	o		1	

## Goalkeepers



ZONES

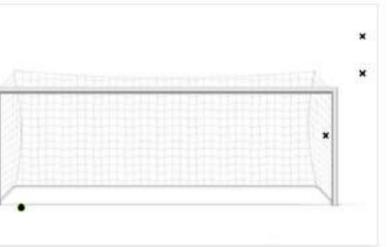


	Jordan Pickford	David Marshall
Goals conceded	0	0
Opponent's shots	10	8
Opponents' shots on target	3	1
Shots saved, %	100.0%	100.0%
Stopped shots, %	0.0%	0.0%
Close range shots	6	4
Close range shots on target	2	0
%Of Close range shots saved	100.0%	
Mid range shots	3	2
Mid range shots on target	1	0
Mid range shots saved, %	100.0%	0.0%
Long range shots	1	2
Long range shots on target	0	1
% Of Long Range Shots Saved	0%	100%

T©TAL F©©TBALL (ANALYSIS Pr©



×



ZONES

	1-11-1-11-10-2-	ATTENT
0%	0%	0%
0-1	0 - 0	0 - 3
0%	0%	0%
0 - 2	0-0	0-0



#### Subscribe & follow

totalfootballanalysis.com

@totalanalysis





#### TOTAL FOOTBALL ANALYSIS



