

UEFA Euro 2020 - Sun 27 Jun

Round of 16



0 - 2



Tomáš Holeš 68' Patrik Schick 80'



Matthijs de Ligt 55'







How they lined up





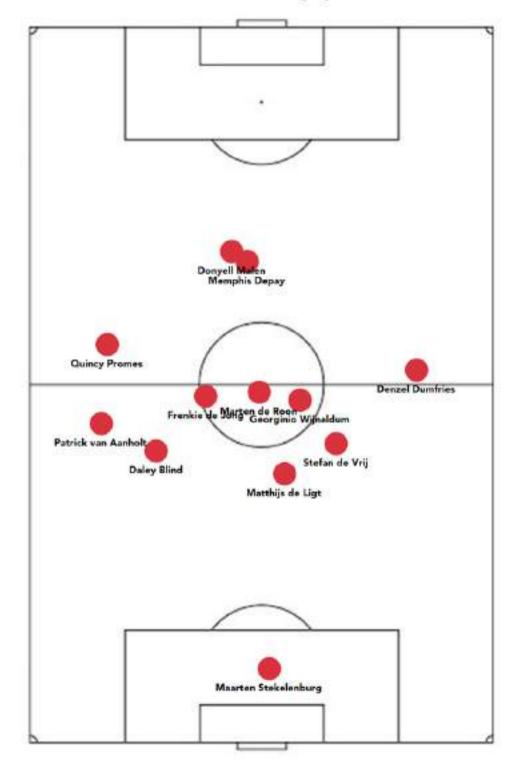


1 GKP M. Stekelenburg ('82)		1 GKP T. Vaclik ('89)		
			TEST TEST	V NOT
6 DEF S. de Vrij ('92)		5 DEF V. Coufal (92)	56'	
3 DEF M. de Ligt ('99)	52'	3 DEF O. Čelůstka ('89)		
17 DEF D. Blind ('90)	▼ 80'	6 DEF T. Kalas ('93)		
22 DEF D. Dumfries ('96)	46	2 DEF P. Kadeřábek ('92)		
15 MID M. de Roon (91)	→ 73'	15 MID T. Souček ('95)		
21 MID F. de Jong ('97)	83'	9 DEF T. Holeš ('93)	⊙ 68', ∨ 84'	
12 DEF P. van Aanholt ('90)	∨ 80'	12 MID L. Masopust ('93)	→ 78'	
8 MID G. Wijnaldum ('90)		7 MID A. Barák ('94)	→ 90'+2'	
10 ATT M. Depay ('94)		13 MID P. Ševčík ('94)	∨ 84'	
18 ATT D. Malen ('99)	∨ 57'	10 ATT P. Schick ('96)	③ 80', ∨ 90' + 2'	
ETHERLANDS: BENCH		CZECH REPUBLIC: BENCH		
25 DEF J. Timber ('01)	∼ 80'	14 MID J. Jankto ('96)	↑ 78'	
11 ATT Q. Promes ('92)	△ 57'	21 MID A. Král ('98)	^ 84'	
19 ATT W. Weghorst ('92)	∼ 73'	26 MID M. Sadílek ('99)	→ 90' + 2'	
7 ATT S. Berghuis ('91)	^ 80'	11 ATT M. Krmenčík ('93)	→ 90' + 2'	
13 GKP T. Krul ('88)		19 ATT A. Hložek ('02)	∧ 84'	
23 GKP M. Bizot ('91)		16 GKP A. Mandous ('92)		
2 DEF J. Veltman ('92)		23 GKP T. Koubek ('92)		60
4 DEF N. Aké ('95)		22 DEF A. Matějů ('96)		
5 DEF O. Wijndal ('99)		4 DEF J. Brabec ('92)		
14 MID D. Klaassen ('93)		25 MID J. Pešek ('93)		
16 MID R. Gravenberch ('02)		20 ATT M. Vydra ('92)		
26 ATT C. Gakpo ('99)		24 ATT T. Pekhart ('89)		17

-

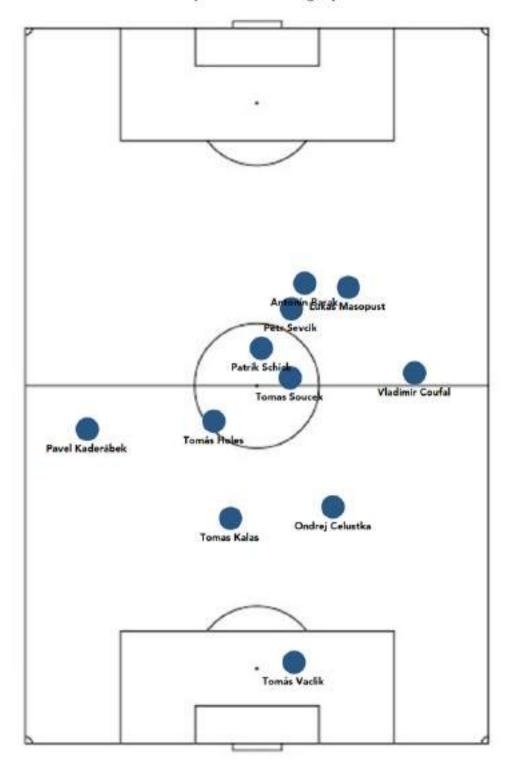
Average positions

Netherlands's Average position

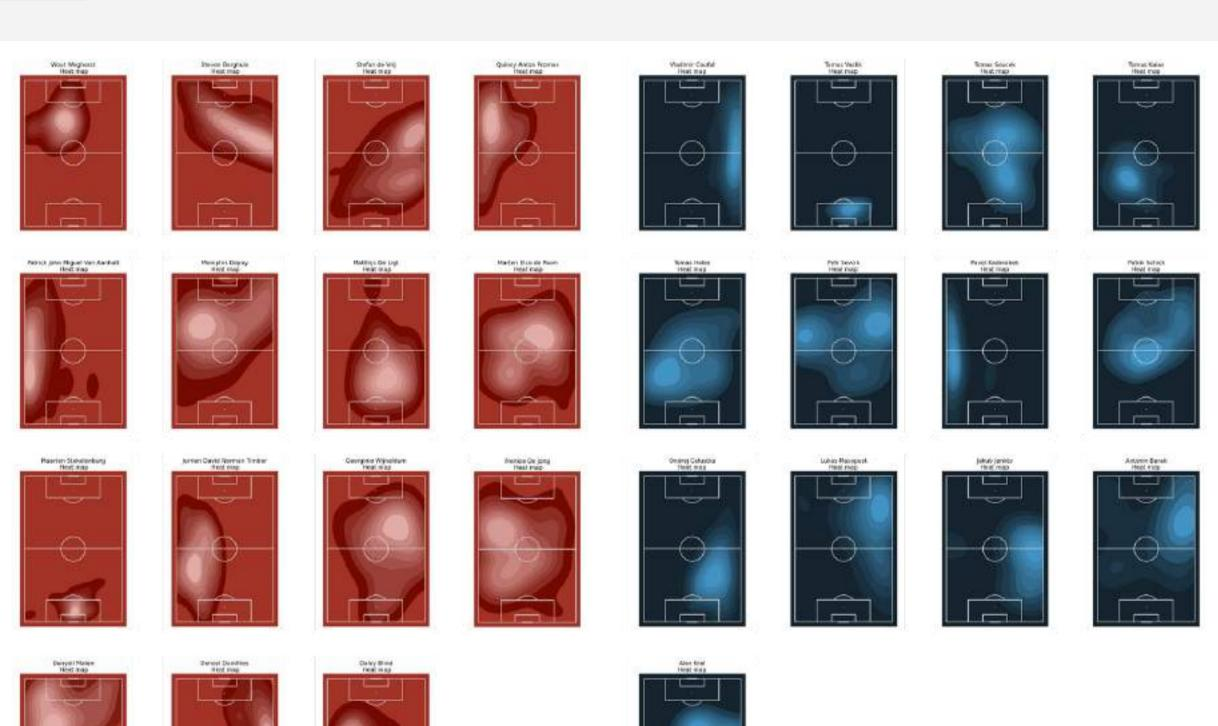


	Netherlands	Czech Republic
Ball possession, %	52%	49%
Goals	0	2
xG (Expected goals)	0.57	1.71
Shots	6	11
Shots on target	1	5
Shots on target, %	17%	45%
Yellow cards	2	1
Opponent's passes per defensive action	5	4

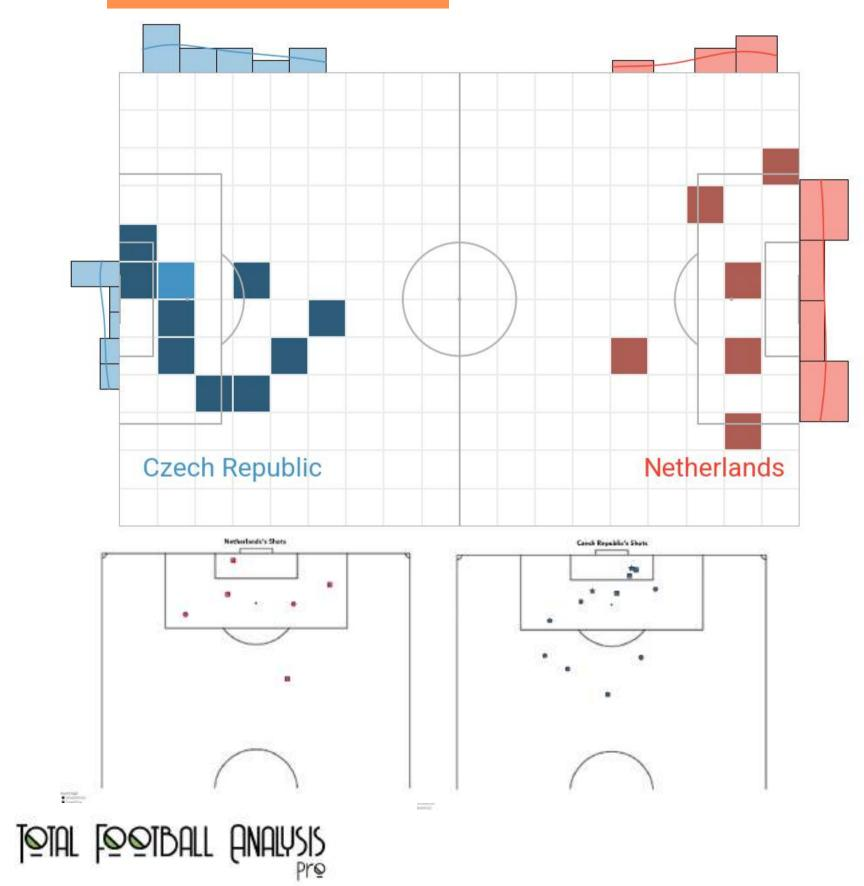
Czech Republic's Average position



Player heatmaps



Shots



	Netherlands	Czech Republic
Goals	0	2
xG (Expected goals)	0.6	1.7
xG per goal	0.0	0.9
Shots	6	11
Shots on target	1	5
Shots wide	3	3
Blocked shots	2	3
Shots on target, %	17%	45%
Dribbles	21	18
Dribbles successful	12	11
Attacking challenges	108	76
Attacking challenges won	51	33
Chances	6	6
Chances successful	0	2
Chances, % of conversion	0.0%	33.0%



Stats

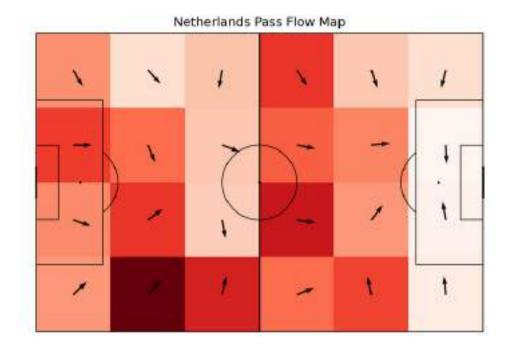
			Minutes played	Goals	xG (Expected goals)	Shots	Shots on target	Shots on target, %	Assists	Expected assists	Chances Created	xG with a player or
Czech Republic	Vladimir Coufal	RD	98	0	0.09	1	0	0%	0	0.19	0	1.62
	Tomas Soucek	СМ	98	0	0.25	2	1	50%	0	0.3	0	1.62
	Tomas Kalas	CD	98	0	0	0	0	0%	1	0.31	1	1.62
	Pavel Kaderabek	LD	98	0	0.19	1	1	100%	0	0	1	1.62
	Ondrej Celustka	CD	98	0	0	0	0	0%	0	0	0	1.62
	Patrik Schick	F	94	1	0.53	3	2	67%	0	0	0	1.62
	Antonin Barak	СМ	94	0	0.3	1	0	0%	0	0.55	0	1.62
	Tomas Holes	DM	87	1	0.32	2	1	50%	.1	0.32	31	1.62
	Petr Sevcik	LM	87	0	0	0	0	0%	0	0.27	1	1.62
	Lukas Masopust	RM	81	0	0.03	1	1	100%	0	0.53	1	1.34
	Jakub Jankto	RM	17	0	0	0	0	0%	0	0	0	0.28
	Alex Kral	DM	11	0	0	0	0	0%	0	0	0	0
	Adam Hlozek	LM	11	0	0	0	0	0%	0	0	1	0
	Michal Sadilek	СМ	4	0	0	0	0	0%	0	0	0	0
	Michael Krmencik	F	4	0	0	0	0	0%	٥	0	0	0
Netherlands	Stefan de Vrij	CD	98	0	0	0	0	0%	0	0	0	0.57
	Memphis Depay	F	98	0	0.02	1	0	0%	0	0.31	1	0.57
	Georginio Wijnaldum	СМ	98	0	0	0	0	0%	0	0	0	0.57
	Frenkie De Jong	DM	98	0	0	0	0	0%	0	0	0	0.57
	Denzel Dumfries	RM	98	0	0.03	1	1	100%	0	0.19	1	0.57
	P. van Aanholt	LM	82	0	0.31	2	0	0%	0	0	1	0.55
	Daley Blind	CD	82	0	0	0	0	0%	0	0.02	1	0,55
	Marten Elco de Roon	DM	74	0	0	0	0	0%	0	0	0	0.55
	Donyell Malen	F	58	0	0.19	1	0	0%	0	0.19	1	0.55
	Matthijs De Ligt	CD	56	0	0	0	0	0%	0	0	0	0.55
	Quincy Anton Promes	LM	39	0	0.02	1	0	0%	0	0	0	0.02
	Wout Weghorst	LM	23	0	0	0	0	0%	0	0.02	1	0.02
	Steven Berghuis	RM	15	0	0	0	0	0%	0	0.02	0	0.02
	J. Maduro	CD	15	0	0	0	0	0%	0	0	0	0.02




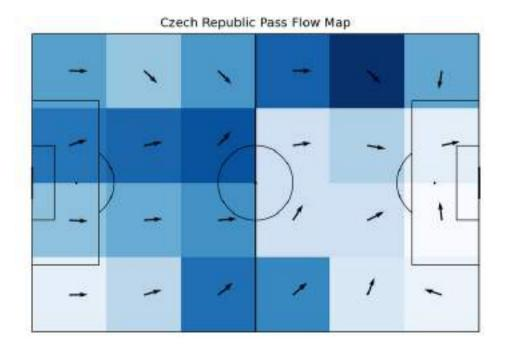


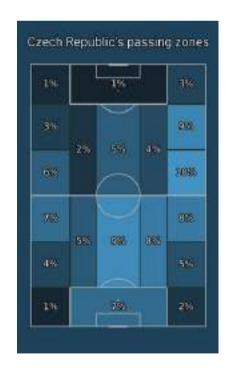


Pass flow






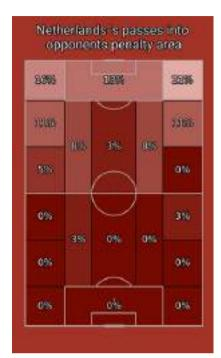


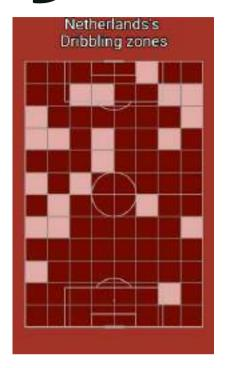


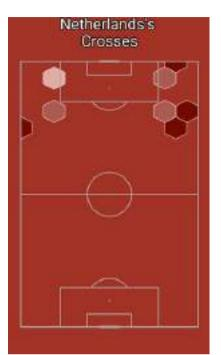
	Netherlands	Czech Republic
% Of Efficiency For Counterattacks	0%	17%
% Of Efficiency For Positional Attacks	6%	13%
% Of Efficiency For Set-Piece Attacks	22%	43%
Efficiency for attacks through the central zone, %	7 %	36%
Efficiency for attacks through the left flank, %	0%	6 %
Efficiency for attacks through the right flank, %	5%	3%
Attacks - center	29	14
Attacks - right side	19	32
Left-side attacks	27	16
Attacks with shots - center	2	5
Attacks with shots - left side	0	1
Attacks with shots - right side	1	1
Attacks with shots - Set pieces attacks	2	3
Positional attacks	65	56
Positional attacks with shots	4	7
Building-ups	36	26
Building-ups without pressing	13	10



Progression














	Netherlands	Czech Republic
Passes	461	441
Accurate passes	367	352
Accurate passes, %	80%	80%
Ball possession, %	52%	49%
Entrances on opponent's half	62	52
Entrances on final third of opponent's half	35	34
Entrances to the opponent's box	11	11
Crosses	13	9
Crosses accurate	2	3
Accurate crosses, %	15.0%	33.0%
Corner attacks	6	5
Dribbles	21	18
Dribbles successful	12	11
Successful dribbles, %	57.0%	61.0%
Key passes accurate	4	5



Stats

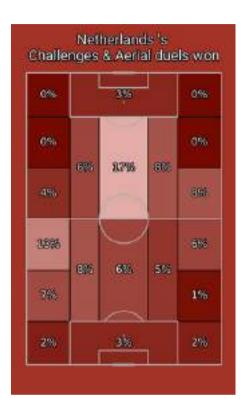
			Minutes played	Passes	Accurate passes	Accurate passes, %	Key passes accurate	Crosses	Crosses accurate	Accurate crosses, %	Dribbles	Dribbles successful
Czech Republic	Vladimir Coufal	RD	98	66	49	74.2%	0	2	1	50%	2	2
nep us.	Tomas Soucek	СМ	98	36	32	88.9%	0	0	0	0%	2	0
	Tomas Kalas	CD	98	38	31	81.6%	1	0	0	0%	0	0
	Pavel Kaderabek	LD	98	52	42	80.8%	0	1	0	0%	1	0
	Ondrej Celustka	CD	98	38	29	76.3%	0	0	0	0%	0	o
	Patrik Schick	F	94	19	14	73.7%	0	0	0	0%	3	1
	Antonin Barak	СМ	94	41	35	85.4%	0	3	1	33%	4	3
=	Tomas Holes	DM	87	40	31	77.5%	1	0	0	0%	1	1
	Petr Sevcik	LM	87	36	29	80.6%	1	1	1	100%	1	1
	Lukas Masopust	RM	81	28	22	78.6%	1	2	0	0%	3	2
	Jakub Jankto	RM	17	9	7	77.8%	0	0	0	0%	0	0
	Alex Kral	DM	11	6	4	66.7%	0	0	0	0%	0	0
	Adam Hlozek	LM	11	2	2	100.0%	,	0	0	0%	1	1
	Michal Sadilek	СМ	4	2	2	100.0%	0	0	0	0%	0	0
		F	4	1	1	100.0%	0	0	0	0%	0	0
Netherlands	Stefan de Vrij	CD	98	43	35	81.4%	0	0	0	0%	2	1
	Memphis Depay	F	98	41	31	75.6%	1	1	0	0%	3	1
	Georginio Wijnaldum	СМ	98	15	11	73.3%	0	0	0	0%	0	0
	04740000400410740040074748	DM	98	54	51	94.4%	0	0	0	0%	4	3
		RM	98	31	22	71.0%	0	1	0	0%	3	2
		LM	82	47	37	78.7%	1	3	0	0%	0	0
		CD	82	66	53	90.3%	1	1	1	100%	0	0
	Marten Elco de Roon		74	39	31	79.5%	0	1	0	0%	0	0
		F	58	15	9	60.0%	0	3	0	0%	6	4
		CD	56	25	24	96.0%	0	0	0	0%	0	0
	Quincy Anton	LM	39	15	11	73.3%	0	1	1	100%	2	1
	Fromes	LM	23	8		75.0%	1	0	0	0%	0	0
			2503								- FX	
		RM	15	10	6	60.0%	0	2	0	0%	0	0
	J. Maduro	CD	15	11	8	72.7%	0	0	0	0%	13	0

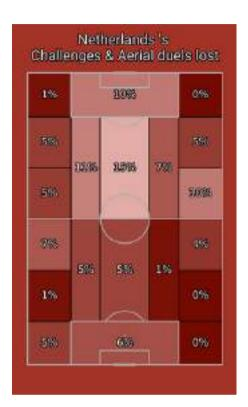


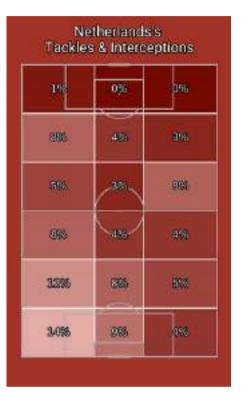




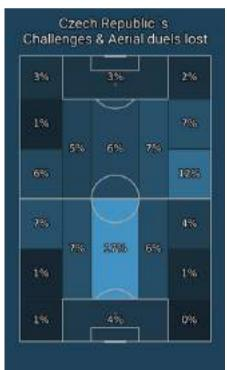
Defensive actions

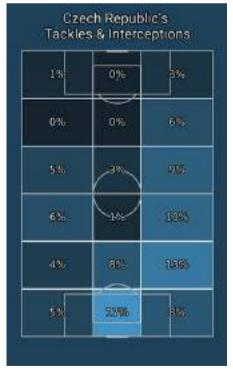













	Netherlands	Czech Republic
Opponent's xG	1.71	0.57
Opponent's xG per shot	0.16	0.1
Air challenges	86	86
Air challenges won	45	41
Air challenges won, %	52.0%	48.0%
Challenges in defence won, %	57.0%	53.0%
Ball recoveries in opponent's half	10	9
Defensive challenges	76	108
Defensive challenges won	43	57
Pressing efficiency, %	56	48
High pressing	7	10
High pressing successful	4	3
High pressing, %	57.0%	30.0%
Low pressing	9	13
Low pressing successful	5	8
Low pressing, %	56.0%	62.0%
Opponent's passes per defensive action	5	4
Blocked shots	2	3





Stats

			Minutes played	Air challenges	Air challenges won, %	Ball recoveries	Ball recoveries in opponent's half	Ball interceptions	Defensive challenges	Challenges in defence won, %	Tackles	Tackles won, %	Blocked shots	Yellow cards
Czech Republic	Vladimir Coufal	RD	98	6	66.7%	5	1	6	11	72.7%	4	50.0%	1	1
керивас	Tomas Soucek	CM	98	13	46.2%	6	0	5	11	36.4%	4	50.0%	0	0
	Tomas Kalas	CD	98	11	45.5%	5	1	8	14	35.7%	3	33.3%	0	0
	Pavel Kaderabek	LD	98	11	90.9%	6	1	4	13	76.9%	2	50.0%	0	0
	Ondrej Celustka	CD	98	9	33.3%	13	3	7	19	52.6%	5	40.0%	0	0
	Patrik Schick	F	94	12	41.7%	1	0	2	8	62.5%	2	100.0%	0	0
	Antonin Barak	CM	94	4	25.0%	3	1	4	3	0.0%	0	0.0%	1	0
	Tomas Holes	DM	87	5	60.0%	8	2	3	13	76.9%	5	80.0%	0	0
	Petr Sevcik	LM	87	5	40.0%	1	0	3	4	75.0%	1	100.0%	o	o
	Lukas Masopust	RM	81	5	0.0%	1	0	5	7	0.0%	1	0.0%	0	0
	Jakub Jankto	RM	17	0	0.0%	0	0	1	0	0.0%	0	0.0%	o	o
	Alex Kral	DM	11	1	100.0%	0	0	0	2	0.0%	0	0.0%	0	0
	Adam Hlozek	LM	11	1	0.0%	0	0	0	1	0.0%	0	0.0%	0	0
	Michal Sadilek	СМ	4	1	0.0%	0	0	0	0	0.0%	0	0.0%	0	0
	Michael Krmencik	F	4	1	0.0%	0	0	0	0	0.0%	0	0.0%	0	0
Netherlands	Stefan de Vrij	CD	98	8	75.0%	8	2	8	-11	63.6%	3	66.7%	0	0
	Memphis Depay	E:	98	10	20.0%	1:	1	2	3	33.3%	0	0.0%	0	0
	Georginio Wijnaldum	СМ	98	4	50.0%	2	0	4	7	42.9%	3	66.7%	0	0
	Frenkie De Jong	DM	98	6	66.7%	7	2	3	8	62.5%	2	50.0%	o	1
	Denzel Dumfries	RM	98	16	25.0%	3	1	4	11	54.5%	2	50.0%	0	1
	P. van Aanholt	LM	82	2	50.0%	4	1	8	7	28.6%	5	20.0%	0	0
	Daley Blind	CD	82	5	60.0%	3	1	2	10	70.0%	6	83.3%	0	0
	Marten Elco de Roon	DM	74	7	85.7%	5	2	8	5	40.0%	1	100.0%	o	o
	Donyell Malen	F	58	3	33,3%	1	0	1	2	100.0%	0	0.0%	1	0
	Matthijs De Ligt	CD	56	9	44.4%	3	0	5	7	71.4%	3	100.0%	0	o
	Quincy Anton Promes	LM	39	4	75.0%	0	0	1:	2	50.0%	1	0.0%	1	0
		LM	23	11	72.7%	0	0	0	1	0.0%	1	0.0%	0	0
	Steven Berghuis	RM	15	1	100.0%	0	0	0	0	0.0%	0	0.0%	0	0
	J. Maduro	CD	15	0	0.0%	3	0	0	2	100.0%	2	100.0%	0	0

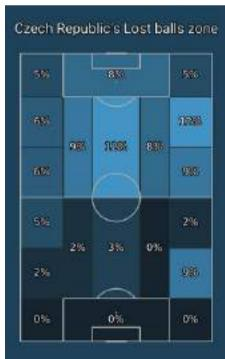


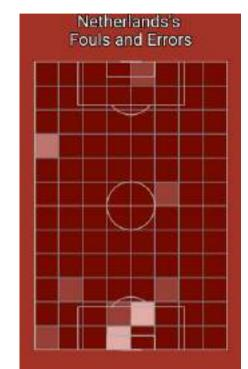


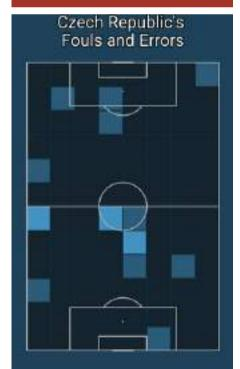


Fouls & Errors










Czech Republic	Vladimir Coufal	RD	98	1	13	1	0	
Republic	Tomas Soucek	CM	98	3	7	3	0	ı
	Tomas Kalas	CD	98	1	2	31	0	
	Pavel Kaderabek	LD	98	1	6	1	0	ı
	Ondrej Celustka	CD	98	4	3	0	0	
	Patrik Schick	F	94	0	5	1	0	ı
	Antonin Barak	см	94	0	4	1	0	
	Tomas Holes	DM	87	0	4	2	0	(
	Petr Sevcik	LM	87	0	9	2	0	Ι.
	Lukas Masopust	RM	81	3	4	2	0)
	Jakub Jankto	RM	17	:1	3	0	0	
	Alex Kral	DM	11	o	0	0	0	
	Adam Hlozek	LM	11	0	2	0	0	
	Michal Sadilek	см	4	0	0	0	0	Ì
	Michael Krmencik	F	4	0	1	0	1	
Netherlands	Stefan de Vrij	CD	98	1	2	2	0	
	Memphis Depay	F	98	0	16	3	1	
	Georginio Wijnaldum	CM	98	0	2	0	0	
	Frenkie De Jong	DM	98	0	3	2	0	
	Denzel Dumfries	RM	98	2	10	2	0	
	P. van Aanholt	LM	82	1	6	0	1	
	Daley Blind	CD	82	0	8	2	0	
	Marten Elco de Roon	DM	74	0	6	2	0	
	Donyell Malen	F	58	0	6	.1	0	
	Matthijs De Ligt	CD	56	1	0	0	0	
	Quincy Anton Promes	LM	39	2	5	0	0	
	Wout Weghorst	LM	23	0	4	0	1	
	Steven Berghuis	RM	15	0	1	0	0	
	J. Maduro	CD	15	0	1	3	0	

	Netherlands	Czech Republic	
ouls	7	14	
ost balls	73	66	
ost balls in own half	15	14	
Offsides	3	1	
Cellow cards	2	1	

Goalkeepers

Shots against Netherlands




	CHECOTO INC.	ATTENTION.
0% 0-2	0%	33%
0-2	0-0	1-3
33%	0%	0%
1-3	0-1	0-0

	Stekelenburg	Tomas Vaclik
Goals conceded	2	0
Opponent's shots	11	6
Opponents' shots on target	6	1
Shots saved, %	66.7%	100.0%
Stopped shots, %	0.0%	0.0%
Close range shots	5	3
Close range shots on target	3	1
%Of Close range shots saved	33.3%	100.0%
Mid range shots	2	1
Mid range shots on target	0	0
Mid range shots saved, %	0.0%	0.0%
Long range shots	4	2
Long range shots on target	3	0
% Of Long Range Shots Saved	100%	0%

Maarten





Allman		
0%	0%	0%
0 - 0	0-0	0-0
0% 0-1	0% 0-1	0% 0-1
0-1	0-1	0-1









Subscribe & & follow

totalfootballanalysis.com

@totalanalysis







