


UEFA Euro 2020 - Sun 4 Jul

Quarterfinal



Patrik Schick 49'









🐯 Czech Republic **1** - **2** Denmark 🕮



How they lined up





1 GKP T. Vaclík ('89)		1 GKP K. Schmeichel ('86)		
5 DEF V. Coufal ('92)		6 DEF A. Christensen ('96)	∨ 81'	
3 DEF O. Čelůstka ('89)	✓ 65'	4 DEF S. Kjær ('89)		
6 DEF T. Kalas ('93)	86'	3 DEF J. Vestergaard ('92)		
18 DEF J. Bořil ('91)		17 DEF J. Stryger Larsen ('91)	→ 71'	
15 MID T. Souček ('95)		23 MID P. Højbjerg ('95)		
9 DEF T. Holeš ('93)	∨ 46'	8 MID T. Delaney ('91)	⊙ 5', ∨ 81'	
12 MID L. Masopust ('93)	∨ 46'	5 DEF J. Maehle ('97)		
7 MID A. Barák ('94)		14 MID M. Damsgaard ('00)	~ 60'	
13 MID P. Ševčík ('94)	✓ 79'	12 ATT K. Dolberg ('97)	⊙ 42', ∨ 59'	
10 ATT P. Schick ('96)	⊙ 49', ∨ 79'	9 ATT M. Braithwaite ('91)		
ZECH REPUBLIC: BENCH		DENMARK: BENCH		
4 DEF J. Brabec ('92)	△ 65'	2 DEF J. Andersen ('96)	^ 81'	
14 MID J. Jankto ('96)	~ 46'	15 MID C. Nørgaard ('94)	^ 60'	
8 MID V. Darida ('90)	∼ 79'	18 MID D. Wass ('89)	~ 71'	
11 ATT M. Krmenčík ('93)	^ 46', ■ 84'	24 MID M. Jensen ('96)	↑ 81'	
20 ATT M. Vydra (*92)	∧ 79'	20 ATT Y. Poulsen ('94)	↑ 59'	
16 GKP A. Mandous ('92)		16 GKP J. Lössl ('89)		
23 GKP T. Koubek ('92)		22 GKP F. Rønnow ('92)		
17 DEF D. Zima ('00)		13 DEF M. Zanka Jorgensen (90)		03
2 DEF P. Kadeřábek ('92)		11 ATT A. Skov Olsen ('99)		
21 MID A. Král ('98)		19 ATT J. Wind ('99)		
25 MID J. Pešek ('93)		21 ATT A. Cornelius ('93)		
24 ATT T. Pekhart ('89)		7 ATT R. Skov ('96)		

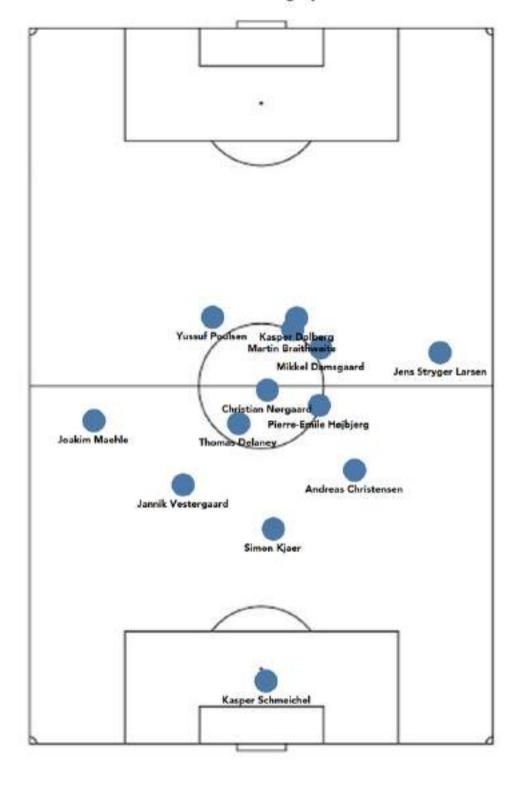
Average positions

Czech Republic's Average position

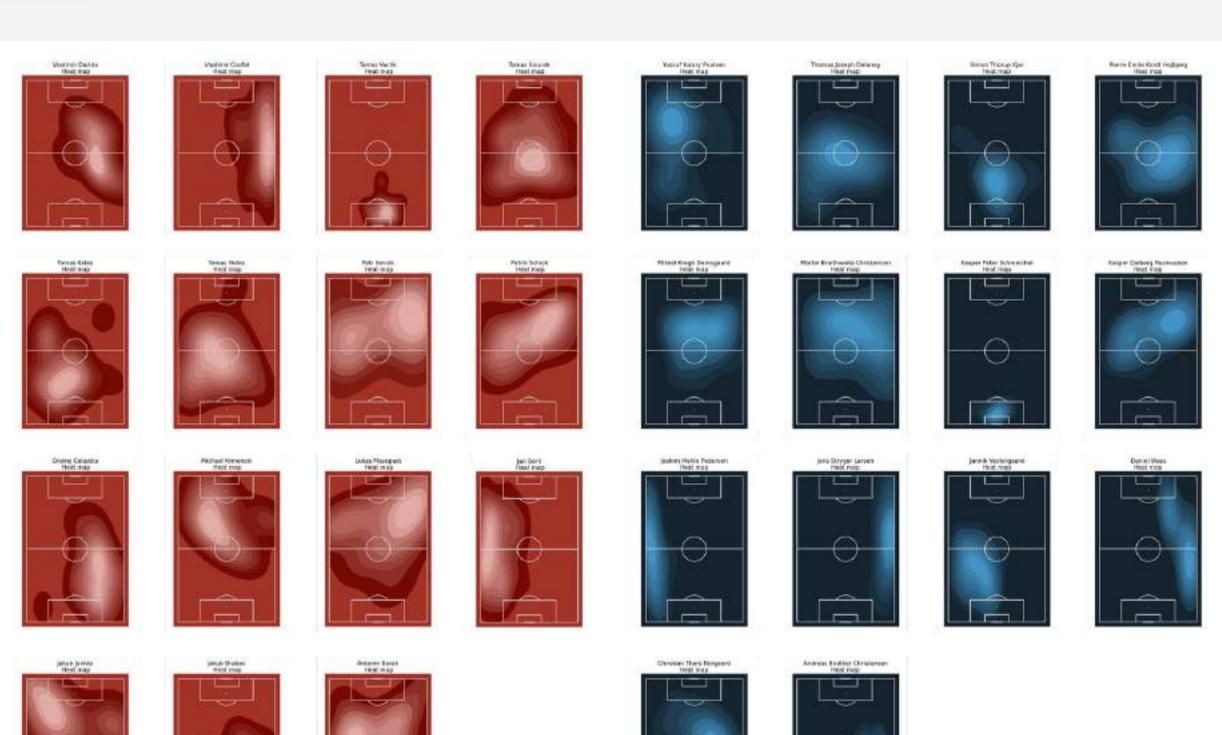


	Czech Republic	Denmark
Ball possession, %	55%	43%
Goals	1	2
xG (Expected goals)	2.10	1.74
Shots	16	13
Shots on target	5	7
Shots on target, %	31%	54%
Yellow cards	2	0
Opponent's passes per defensive action	5	5

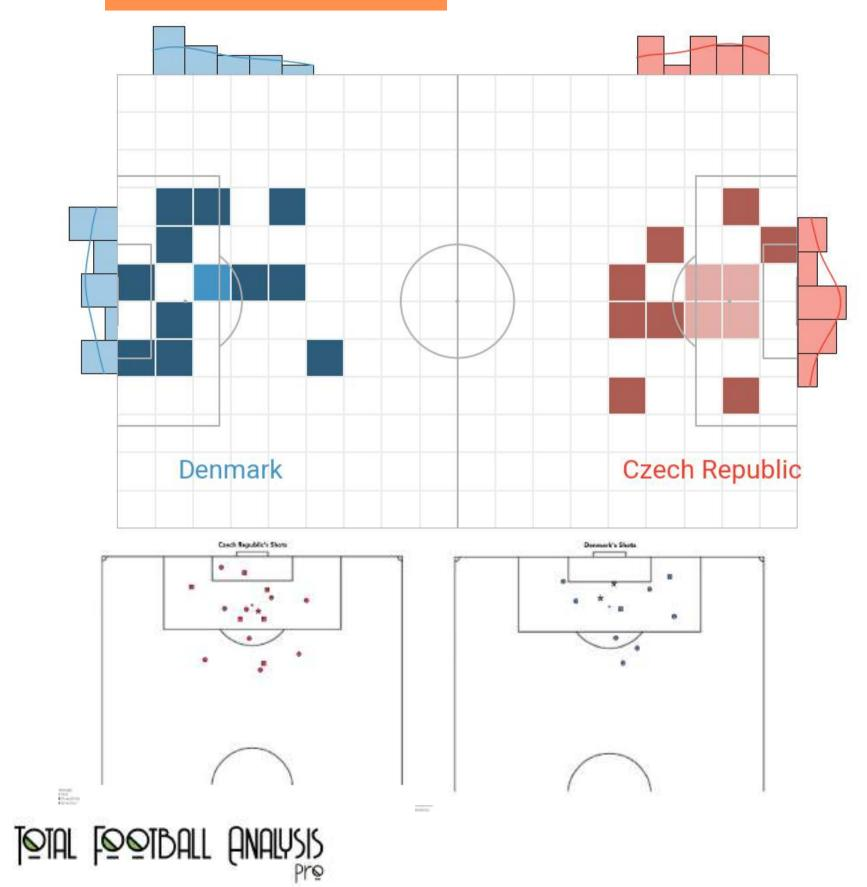
Denmark's Average position




Player heatmaps



Shots



	Czech Republic	Denmark
Goals	1	2
xG (Expected goals)	2.10	1.74
xG per goal	2.10	0.87
Shots	16	13
Shots on target	5	7
Shots wide	5	4
Blocked shots	6	2
Shots on target, %	31%	54%
Dribbles	20	20
Dribbles successful	16	10
Attacking challenges	87	72
Attacking challenges won	44	36
Chances	3	8
Chances successful	1	2
Chances, % of conversion	33.0%	25.0%



Stats

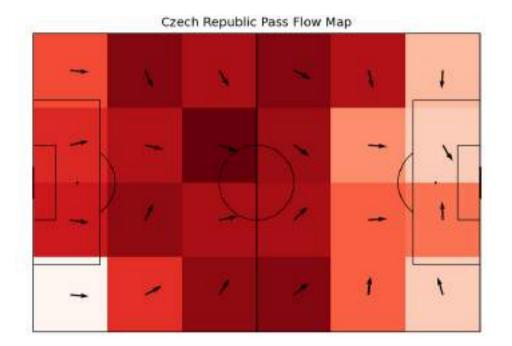
			Minutes played	Goals	xG (Expected goals)	Shots	Shots on target	Shots on target, %	Assists	Expected assists	Chances Created	xG with a player or
Czech Republic	Vladimir Coufal	RD	99	0	0.01	1	0	0%	1	0.4	1	2.06
	Tomas Soucek	DM	99	0	0.44	3	0	0%	0	0.14	0	2.06
	Tomas Kalas	CD	99	0	0	0	0	0%	0	0.26	0	2.06
	Jan Boril	LD	99	0	0	0	0	0%	0	0.16	0	2.06
	Antonin Barak	СМ	99	0	0.11	2	1	50%	0	0.51	1	2.06
	Petr Sevcik	LM	82	0	0.14	1	0	0%	0	0.45	0	1.84
	Patrik Schick	F	82	1	0.54	3	1	33%	0	0	0	1.84
	Ondrej Celustka	CD	68	0	0	0	0	0%	0	0.08	0	1.76
	Michael Krmencik	F.	51	0	0.44	3	1	33%	0	0.3	0	1.14
	Jakub Jankto	LM	51	0	0.08	1	0	0%	0	0.3	0	1.14
	Tomas Holes	DM	48	0	0.3	2	2	100%	0	0	0	0.92
	Lukas Masopust	RM	48	0	0	0	0	0%	0	0.18	1	0.92
	Jakub Brabec	CD	31	0	0	0	0	0%	0	0	0	0.3
	Vladimir Darida	DM	16	0	0	0	0	0%	0	0	0	0.22
	Matej Vydra	RM	16	0	0	0	0	0%	0	0	0	0.22
Denmark	Simon Thorup Kjar	CD	99	0	0	0	0	0%	0	0	0	1.74
	P. Højbjerg	DM	99	0	0.01	1	0	0%	0	0	1	1.74
	M. Braithwaite	СМ	99	0	0.07	1	0	0%	0	0.02	1	1.74
	Jannik Vestergaard	CD	99	0	0	0	0	0%	0	0.52	0	1.74
	J. Mæhle	LM	99	0	0.1	1	1	100%	1	0.54	1	1.74
	T. Delaney	DM	84	10	0.45	2	1	50%	0	0	0	1.64
	A. Christensen	CD	84	0	0	0	0	0%	0	0	0	1.64
	Jens Stryger Larsen	RM	73	0	0.02	1	1	100%	1	0.45	2	1.52
	M. Damsgaard	СМ	62	0	0.22	2	2	100%	0	0	1	1.3
	Kasper Dolberg	F	62	1	0.54	2	1	50%	0	0	0	1.3
	Y. Poulsen	F	36	0	0.33	3	2	67%	0	0.1	2	0.44
	C. Nørgaard	DM	36	0	0	0	0	0%	0	0.16	0	0.44
	Daniel Wass	RM	25	0	0	0	0	0%	0	0.11	0	0.22
	Mathias Jensen	см	15	0	0	0	0	0%	0	0.1	o	0.1
	J. Andersen	CD	15	0	0	0	0	0%	0	0	0	0.1



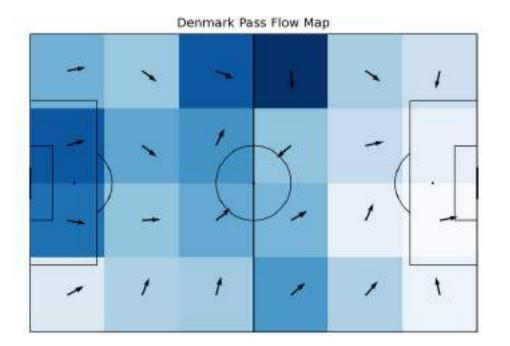


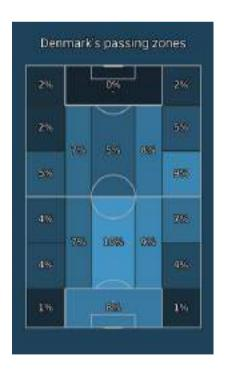


Pass flow










	Czech Republic	Denmark
% Of Efficiency For Counterattacks	17%	33%
% Of Efficiency For Positional Attacks	16%	11%
% Of Efficiency For Set-Piece Attacks	29%	25%
Efficiency for attacks through the central zone, %	10%	15%
Efficiency for attacks through the left flank, %	18%	13%
Efficiency for attacks through the right flank, %	20%	19%
Attacks - center	21	26
Attacks - right side	35	27
Left-side attacks	17	15
Attacks with shots - center	2	4
Attacks with shots - left side	3	2
Attacks with shots - right side	7	5
Attacks with shots - Set pieces attacks	4	2
Positional attacks	55	53
Positional attacks with shots	9	6
Building-ups	36	23
Building-ups without pressing	14	9

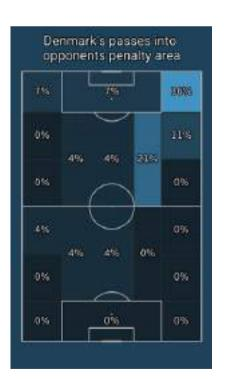


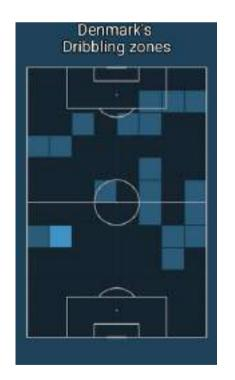
Progression














	Czech Republic	Denmark
Passes	495	412
Accurate passes	415	329
Accurate passes, %	84%	80%
Ball possession, %	55%	43%
Entrances on opponent's half	63	53
Entrances on final third of opponent's half	44	38
Entrances to the opponent's box	20	13
Crosses	18	9
Crosses accurate	5	2
Accurate crosses, %	28.0%	22.0%
Corner attacks	9	7
Dribbles	20	20
Dribbles successful	16	10
Successful dribbles, %	80.0%	50.0%
Key passes accurate	2	5



Stats

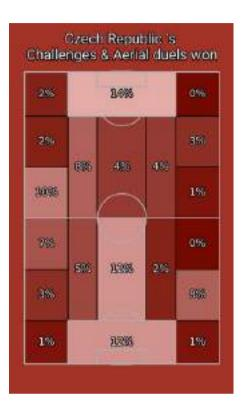
			Minutes played	Passes	Accurate passes	Accurate passes, %	Key passes accurate	Crosses	Crosses accurate	Accurate crosses, %	Dribbles	Dribbles successful
Czech Republic	Vladimir Coufal	RD	99	62	46	74.2%	1	6	2	33%	3	3
	Tomas Soucek	DM	99	50	42	84.0%	0	0	0	0%	1	1
	Tomas Kalas	CD	99	55	47	85.5%	0	0	0	0%	1	1
	Jan Boril	LD	99	58	48	82.8%	0	2	0	0%	0	0
	Antonin Barak	СМ	99	58	52	89.7%	0	1	1	100%	4	2
	Petr Sevcik	LM	82	38	30	78.9%	0	3	1	33%	3	2
	Patrik Schick	F	82	19	14	73.7%	0	0	0	0%	2	1
	Ondrej Celustka	CD	68	26	21	80.8%	0	0	0	0%	0	0
	Michael Krmencik	F	51	7	6	85.7%	0	0	0	0%	0	90
	Jakub Jankto	LM	51	22	19	86.4%	0	4	1	25%	1	1
	Tomas Holes	DM	48	22	18	81.8%	0	0	0	0%	3	3
	Lukas Masopust	RM	48	14	11	78.6%	1	2	0	0%	0	0
	Jakub Brabec	CD	31	19	18	94.7%	•	0	0	0%	2	2
	Vladimir Darida	DM	16	13	13	100.0%	0	0	0	0%	0	0
	Matej Vydra	RM	16	5	3	60.0%	0	0	0	0%	0	0
Denmark	Simon Thorup Kjar	CD	99	21	18	85.7%	0	0	0	0%	0	0
	P. Hejbjerg	DM	99	43	36	83.7%	1	1	0	0%	5	4
	M. Braithwaite	СМ	99	33	27	81.8%	1	2	0	0%	7	3
	Jannik Vestergaard	CD	99	38	29	76.3%	0	0	0	0%	0	0
	J. Maehle	LM	99	36	33	91.7%	1	1	1	100%	2	0
	T. Delaney	DM	84	30	24	80.0%	0	1	0	0%	2	1
	A. Christensen	CD	84	40	31	77.5%	0	0	0	0%	0	0
	Jens Stryger Larsen	RM	73	48	36	75.0%	1	3	1	33%	0	0
	M. Damsgaard	СМ	62	24	19	79.2%	0	0	0	0%	1	0
	Kasper Dolberg	F	62	20	16	80.0%	0	0	0	0%	1	0
	Y. Poulsen	F	36	14	9	64.3%	1	0	0	0%	1	1
	C. Norgaard	DM	36	17	16	94.1%	0	0	0	0%	1	1
	Daniel Wass	RM	25	9	5	55.6%	0	1	0	0%	0	0
	Mathias Jensen	СМ	15	5	3	60.0%	0	0	0	0%	0	0
	J. Andersen	CD	15	3	3	100.0%	0	0	0	0%	0	0

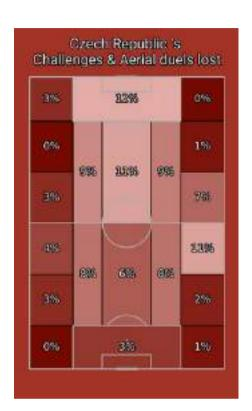


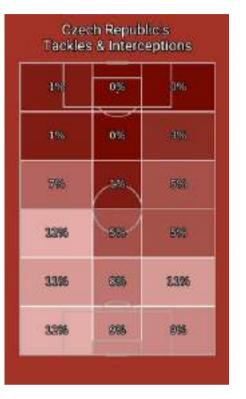


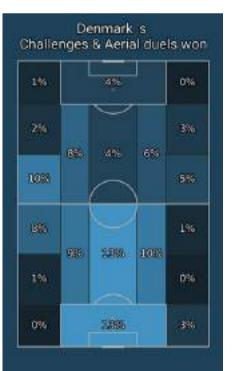


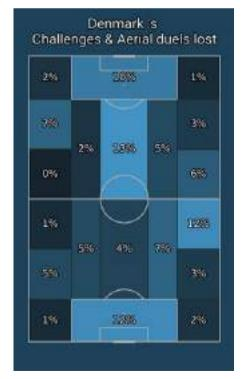
Defensive actions

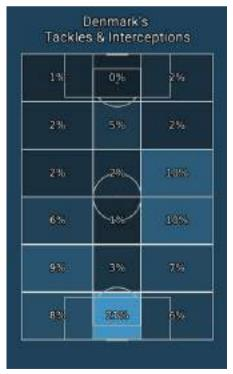













	Czech Republic	Denmark
Opponent's xG	1.74	2.1
Opponent's xG per shot	0.13	0.13
Air challenges	65	65
Air challenges won	28	37
Air challenges won, %	43.0%	57.0%
Challenges in defence won, %	50.0%	49.0%
Ball recoveries in opponent's half	10	10
Defensive challenges	72	87
Defensive challenges won	36	43
Pressing efficiency, %	43	55
High pressing	9	10
High pressing successful	3	4
High pressing, %	33.0%	40.0%
Low pressing	5	12
Low pressing successful	3	8
Low pressing, %	60.0%	67.0%
Opponent's passes per defensive action	5	5
Blocked shots	6	2





Stats

Michael Carlot Rober Rob				Minutes played	Air challenges	Air challenges won, %	Ball recoveries	Ball recoveries in opponent's half	Ball interceptions	Defensive challenges	Challenges in defence won, %	Tackles	Tackles won, %	Blocked shots	Yellow cards
Transas Sourciant Martin	Czech	Vladimir Coufal	RD	99	4	0.0%	5	0	8	7	42.9%	3	100.0%	1	0
Part Servick CM	керивис	Tomas Soucek	DM	99	11	45.5%	4	2	4	9	33.3%	4	50.0%	1	0
Part Sevolt Martin		Tomas Kalas	CD	99	10	70.0%	17	4	10	13	61.5%	1	100.0%	0	1
Petr Sevolk		Jan Boril	LD	99	4	100.0%	6	1	3	8	75.0%	3	66.7%	0	o
Parkik Schick F		Antonin Barak	СМ	99	3	33.3%	4	0	5	4	25.0%	3	33.3%	0	0
Condenie Celebration CD 68 3 33.3% 4 0 7 8 80.0% 4 80.0% 0 0 0 Michael Kremenck F 81 5 60.0% 0 0 0 0 0 0 0 0 0		Petr Sevcik	LM	82	5	20.0%	1	1	2	6	16.7%	.1	0.0%	0	0
Michael Krmencik F		Patrik Schick	F	82	12	25.0%	0	0	1	2	50.0%	1	100.0%	2	0
		Ondrej Celustka	CD	68	3	33.3%	4	0	7	8	50.0%	4	50.0%	0	0
Temas Notes DM 48 0 0.0% 4 1 5 3 33.3% 2 50.0% 0 0 0 0 0 0 0 0 0		Michael Krmencik	F	51	5	60.0%	0	0	0	0	0.0%	0	0.0%	1	1
Lukas Masepust RM 48 1 0.0% 1 1 1 1 1 0.0% 0 0.0% 0 0.0% 0 0 0.0% 0 0 0 0 0 0		Jakub Jankto	LM	51	0	0.0%	1	0	0	4	75.0%	3	66.7%	1	0
Jakub Brabec CD 31 5 40.0% 6 0 2 6 66.7% 0 0.0% 0 0 0 0 0 0 0 0 0		Tomas Holes	DM	48	0	0.0%	4	1	5	3	33.3%	2	50.0%	0	0
Viadimir Parida PM		Lukas Masopust	RM	48	1	0.0%	1	1	1	1	0.0%	0	0.0%	0	0
Matej Vydra RM 16		Jakub Brabec	CD	31	5	40.0%	6	0	2	6	66.7%	0	0.0%	0	0
Denmark Simon Thorup Kjar CD 99		Vladimir Darida	DM	16	1	0.0%	0	0	0	0	0.0%	0	0.0%	0	0
P. Heißierg DM 99 2 50.0% 9 3 7 9 33.3% 6 50.0% 0 0 M. Braithwaite CM 99 6 0.0% 1 0 0 2 4 0.0% 1 0.0% 0 0 Jannik Vestergaard CD 99 11 72.7% 7 2 11 10 80.0% 1 100.0% 0 0 J. Mehle LM 99 1 0.0% 5 1 2 5 60.0% 2 50.0% 0 0 T. Delaney DM 84 10 90.0% 4 1 1 11 72.7% 3 66.7% 0 0 A. Christensen CD 84 6 50.0% 6 0 7 8 37.5% 0 0.0% 0 0 Jens Stryger Larsen RM 73 4 50.0% 2 0 3 3 3.33% 2 50.0% 0 0 M. Damsgaard CM 62 1 0.0% 2 1 3 7 28.6% 4 25.0% 0 0 Kasper Dolberg F 62 7 42.9% 0 0 3 2 50.0% 3 33.3% 1 0 Y. Poulsen F 36 7 57.1% 1 0 2 5 50.0% 3 33.3% 1 0 C. Nergaard DM 36 2 50.0% 2 0 1 5 50.0% 3 0.0% 0 0 Mathies Jensen CM 15 0 0.0% 0 0 0 1 0.0% 1 100.0% 0 0		Matej Vydra	RM	16	0	0.0%	0	0	o	0	0.0%	0	0.0%	0	0
M. Braithwaite CM 99 6 0,0% 1 0 2 4 0,0% 1 0,0% 0 0 Jansik Vestergaard CD 99 11 72.7% 7 2 11 10 80.0% 1 100.0% 0 0 J. Mahle LM 99 1 0,0% 5 1 2 5 60.0% 2 50.0% 0 0 T. Delaney DM 84 10 90.0% 4 1 11 72.7% 3 66.7% 0 0 A. Christensen CD 84 6 50.0% 6 0 7 8 37.5% 0 0.0% 0 0 Jens Stryger Larsen RM 73 4 50.0% 2 0 3 3 3.33% 2 50.0% 0 0 M. Damsgaard CM 62 1 0.0% 2 1 3 7 28.6% 4 25.0% 0 0 Kasper Dolberg F 62 7 42.9% 0 0 3 2 50.0% 0 0.0% 1 0 Y. Poulsen F 36 7 57.1% 1 0 2 5 50.0% 3 33.3% 1 0 C. Nergaard DM 36 2 50.0% 2 0 1 5 50.0% 3 0.0% 0 0 Mathias Jensen CM 15 0 0.0% 0 0 0	Denmark	Simon Thorup Kjar	CD	99	4	100.0%	4	2	8	12	75.0%	1	100.0%	0	0
Jannik Vestergaard CD 99 11 72.7% 7 2 11 10 80.0% 1 100.0% 0 0 J. Mæhle LM 99 1 0.0% 5 1 2 5 60.0% 2 50.0% 0 0 T. Delaney DM 84 10 90.0% 4 1 1 11 72.7% 3 66.7% 0 0 A. Christensen CD 84 6 50.0% 6 0 7 8 37.5% 0 0.0% 0 0 Jens Stryger Larsen RM 73 4 50.0% 2 0 3 3 33.3% 2 50.0% 0 0 M. Damsgaard CM 62 1 0.0% 2 1 3 7 28.6% 4 25.0% 0 0 V. Poulsen F 62 7 42.9% 0 0 2 <td></td> <td>P. Højbjerg</td> <td>DM</td> <td>99</td> <td>2</td> <td>50.0%</td> <td>9</td> <td>3</td> <td>7</td> <td>9</td> <td>33.3%</td> <td>6</td> <td>50.0%</td> <td>0</td> <td>0</td>		P. Højbjerg	DM	99	2	50.0%	9	3	7	9	33.3%	6	50.0%	0	0
J. Mashle LM 99 1 0.0% 5 1 2 5 60.0% 2 50.0% 0 0 0 T. Delaney DM 84 10 90.0% 4 1 1 1 1 11 72.7% 3 66.7% 0 0 0 0 A. Christensen CD 84 6 50.0% 6 0 7 8 37.5% 0 0 0.0% 0 0 0 Jens Stryger Larsen RM 73 4 50.0% 2 0 3 3 33.3% 2 50.0% 0 0 0 0 M. Damsgaard CM 62 1 0.0% 2 1 3 7 28.6% 4 25.0% 0 0 0 0 Kasper Dolberg F 62 7 42.9% 0 0 0 3 2 5 0.0% 0 0 0 0 Y. Poulsen F 36 7 57.1% 1 0 2 5 20.0% 3 33.3% 1 0 0 0 0 Mathias Jensen CM 15 0 0 0 0 0 0 0 0 0 0 0 0 0 0 0 0 0 0		M. Braithwaite	СМ	99	6	0.0%	1	0	2	4	0.0%	1	0.0%	0	0
T. Delaney DM 84 10 90.0% 4 1 1 1 11 72.7% 3 66.7% 0 0 0 0 0 0 0 0 0 0 0 0 0 0 0 0 0 0 0		Jannik Vestergaard	CD	99	11	72.7%	7	2	11	10	80.0%	1.	100.0%	0	0
A. Christensen CD 84 6 50.0% 6 0 7 8 37.5% 0 0.0% 0 0 0 0 0 0 0 0 0 0 0 0 0 0 0 0		J. Mæhle	LM	99	1	0.0%	5	1	2	5	60.0%	2	50.0%	0	0
Jens Stryger Larsen RM 73 4 50.0% 2 0 3 3 33.3% 2 50.0% 0 0 M. Damsgaard CM 62 1 0.0% 2 1 3 7 28.6% 4 25.0% 0 0 Kasper Dolberg F 62 7 42.9% 0 0 3 2 50.0% 0 0.0% 1 0 Y. Poulsen F 36 7 57.1% 1 0 2 5 20.0% 3 33.3% 1 0 C. Nergaard DM 36 2 50.0% 2 0 1 5 20.0% 3 0.0% 0 0 Daniel Wass RM 25 3 66.7% 1 0 2 4 50.0% 1 100.0% 0 0 Mathias Jensen CM 15 0 0.0% 0 0 0		T. Delaney	DM	84	10	90.0%	4	1	1	11	72.7%	3	66.7%	0	0
M. Damsgaard CM 62 1 0.0% 2 1 3 7 28.6% 4 25.0% 0 0 0 0 0 0 0 0 0 0 0 0 0 0 0 0 0 0		A. Christensen	CD	84	6	50.0%	6	0	7	8	37.5%	0	0.0%	0	0
Kasper Dolberg F 62 7 42.9% 0 0 3 2 50.0% 0 0.0% 1 0 Y. Poulsen F 36 7 57.1% 1 0 2 5 20.0% 3 33.3% 1 0 C. Nergaard DM 36 2 50.0% 2 0 1 5 20.0% 3 0.0% 0 0 Daniel Wass RM 25 3 66.7% 1 0 2 4 50.0% 1 100.0% 0 0 Mathias Jensen CM 15 0 0.0% 0 0 0 0 0 0 0 0 0 0		Jens Stryger Larsen	RM	73	4	50.0%	2	0	3	3	33.3%	2	50.0%	0	0
Y. Poulsen F 36 7 57.1% 1 0 2 5 20.0% 3 33.3% 1 0 C. Nergaard DM 36 2 50.0% 2 0 1 5 20.0% 3 0.0% 0 0 Daniel Wass RM 25 3 66.7% 1 0 2 4 50.0% 1 100.0% 0 0 Mathias Jensen CM 15 0 0.0% 0 0 0 1 0.0% 1 0.0% 0 0		M. Damsgaard	СМ	62	1	0.0%	2	1	3	7	28.6%	4	25.0%	0	0
C. Nergaard DM 36 2 50.0% 2 0 1 5 20.0% 3 0.0% 0 0 Daniel Wass RM 25 3 66.7% 1 0 2 4 50.0% 1 100.0% 0 0 Mathias Jensen CM 15 0 0.0% 0 0 0 1 0.0% 1 0.0% 0 0		Kasper Dolberg	F	62	7	42.9%	0	0	3	2	50.0%	0	0.0%	1	0
Daniel Wass RM 25 3 66.7% 1 0 2 4 50.0% 1 100.0% 0 0 Mathias Jensen CM 15 0 0.0% 0 0 0 1 0.0% 1 0.0% 0 0		Y. Poulsen	F	36	7	57.1%	1	0	2	5	20.0%	3	33.3%	1	0
Daniel Wass RM 25 3 66.7% 1 0 2 4 50.0% 1 100.0% 0 0 Mathias Jensen CM 15 0 0.0% 0 0 0 1 0.0% 1 0.0% 0 0		C. Norgaard	DM	36	2	50.0%	2	0	1	5	20.0%	3	0.0%	0	0
		Daniel Wass	RM	25	3	66.7%	1		2	4	50.0%	1	100.0%	0	0
J. Andersen CD 15 1 0.0% 2 0 2 1 100.0% 0 0.0% 0 0		Mathias Jensen	см	15	0	0.0%	0	0	0	1	0.0%	1	0.0%	0	0
		J. Andersen	CD	15	1	0.0%	2	0	2	1	100.0%	0	0.0%	0	0

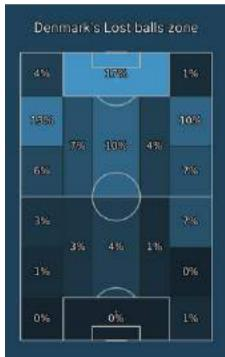


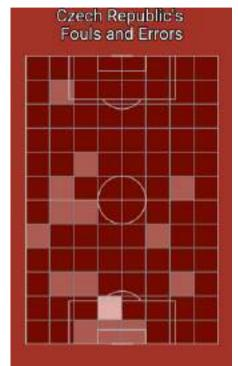


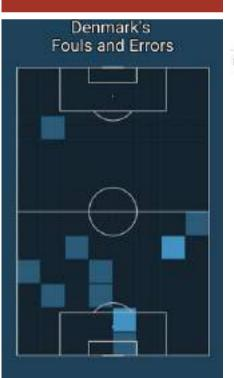


Fouls & Errors








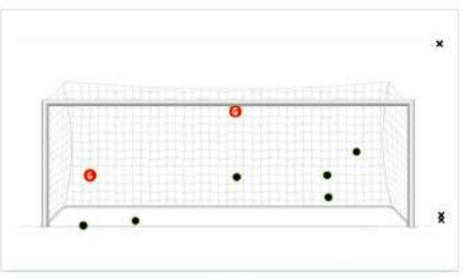


			110000000	100000			- 1775-D-275-L-1	
Czech Republic	Vladimir Coufal	RD	99	1	9	1	0	F 1
	Tomas Soucek	DM	99	1	8	0	0	Fouls
	Tomas Kalas	CD	99	1	4	0	0	
	Jan Boril	LD	99	2	3	0	0	Lost balls
	Antonin Barak	СМ	99	.1	5	0	0	
	Petr Sevcik	LM	82	0	5	2	0	Lost balls in own half
	Patrik Schick	F	82	1	12	2	1	
	Ondrej Celustka	CD	68	0	2	2	0	Offsides
	Michael Krmencik	F	51	0	4	0	2	
	Jakub Jankto	LM	51	0	3	0	0	Yellow cards
	Tomas Holes	DM	48	1	4	2	0	
	Lukes Mesopust	RM	48	0	4	3	0	
	Jakub Brabec	CD	31	0	1	31	0	
	Vladimir Darida	DM	16	0	1	0	0	
	Matej Vydra	RM	16	0	2	0	0	
Denmark	Simon Thorup Kjar	CD	99	1	0	0	0	
	P. Hajbjerg	DM	99	1	7	2	0	
	M. Braithweite	СМ	99	2	9	1	0	
	Jannik Vestergaard	CD	99	0	4	0	0	
	J. Machle	LM	99	0	2	0	0	
	T. Delaney	DM	84	1	3	2	0	
	A. Christensen	CD	84	1	3	0	0	
	Jens Stryger Larsen	RM	73	0	7	2	0	
	M. Damsgaard	CM	62	2	8	3	0	
	Kasper Dolberg	F	62	0	6	3	0	
	Y. Poulsen	F	36	0	10	0	0	
	C. Norgaard	DM	36	0	1	0	0	
	Daniel Wass	RM	25	0	3	0	0	
	Mathias Jensen	СМ	15	0	1	D	0	
	J. Andersen	CD	15	0	1	0	0	



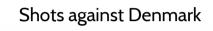
Goalkeepers


Shots against Czech Republic



0%	100%	0%
0% 0-0	1-1	0-2
33%	0%	0%
1-3	0-1	0-4

	Tomas Vaclik	Schmeichel
Goals conceded	2	1
Opponent's shots	13	15
Opponents' shots on target	8	4
Shots saved, %	75.0%	80.0%
Stopped shots, %	0.0%	0.0%
Close range shots	4	7
Close range shots on target	2	1
%Of Close range shots saved	0.0%	100.0%
Mid range shots	6	6
Mid range shots on target	4	2
Mid range shots saved, %	100.0%	100.0%
Long range shots	3	2
Long range shots on target	2	1
% Of Long Range Shots Saved	100%	100%





	ZONES	
AFFILITE	THE THE STREET	mannan).
0%	0%	0% 0-1
0-2	0-0	0-1
25%	0%	0%
1-4	0-2	0-1







Subscribe & & follow

totalfootballanalysis.com

@totalanalysis







